

Summary Results Report  
MUNICIPAL GENERAL ELECTION

November 2, 2021

OFFICIAL RESULTS

Lehigh County, Pennsylvania

STATISTICS

	TOTAL	Election Day	Mail Votes	Provisional Votes
Election Day Precincts Reporting	161 of 161	161	161	161
Precincts Complete	159 of 161	161	161	161
Precincts Partially Reported	0 of 161	0	0	0
Absentee/ Early Precincts Reporting	161 of 161	0	161	0
Registered Voters - Total	239,810			
Ballots Cast - Total	73,906	51,183	22,012	711
Ballots Cast - Blank	24	20	4	0
Voter Turnout - Total	30.82%			

Summary Results Report  
MUNICIPAL GENERAL ELECTION

OFFICIAL RESULTS

November 2, 2021

Lehigh County, Pennsylvania

JUSTICE OF THE SUPREME COURT

Vote For 1

	TOTAL	VOTE %	Election Day	Mail Votes	Provisional Votes
DEM Maria McLaughlin	37,002	50.07%	19,460	17,052	490
REP Kevin Brobson	35,409	47.91%	30,635	4,571	203
Write-In: Scattered	53	0.07%	43	9	1
Write-In Totals	53	0.07%	43	9	1
Not Assigned	0	0.00%	0	0	0
<b>Total Votes Cast</b>	<b>72,464</b>	<b>98.05%</b>	<b>50,138</b>	<b>21,632</b>	<b>694</b>
Overvotes	60	0.08%	30	29	1
Undervotes	1,382	1.87%	1,015	351	16
Contest Totals	73,906	100.00%	51,183	22,012	711
Precincts Reporting	161 of 161				

JUDGE OF THE SUPERIOR COURT

Vote For 1

	TOTAL	VOTE %	Election Day	Mail Votes	Provisional Votes
REP Megan Sullivan	37,271	50.43%	31,868	5,174	229
DEM Timika Lane	34,719	46.98%	17,907	16,347	465
Write-In: Scattered	44	0.06%	38	6	0
Write-In Totals	44	0.06%	38	6	0
Not Assigned	0	0.00%	0	0	0
<b>Total Votes Cast</b>	<b>72,034</b>	<b>97.47%</b>	<b>49,813</b>	<b>21,527</b>	<b>694</b>
Overvotes	30	0.04%	4	26	0
Undervotes	1,842	2.49%	1,366	459	17
Contest Totals	73,906	100.00%	51,183	22,012	711
Precincts Reporting	161 of 161				

Summary Results Report  
MUNICIPAL GENERAL ELECTION

OFFICIAL RESULTS

November 2, 2021

Lehigh County, Pennsylvania

JUDGE OF THE COMMONWEALTH COURT

Vote For 2

	TOTAL	VOTE %	Election Day	Mail Votes	Provisional Votes
DEM Lori A Dumas	34,416	23.25%	17,634	16,319	463
REP Stacy Marie Wallace	33,995	22.96%	29,132	4,662	201
REP Drew Crompton	33,049	22.32%	28,481	4,381	187
DEM David Lee Spurgeon	31,238	21.10%	15,468	15,367	403
Write-In: Scattered	62	0.04%	44	17	1
Write-In Totals	62	0.04%	44	17	1
Not Assigned	0	0.00%	0	0	0
<b>Total Votes Cast</b>	<b>132,760</b>	<b>89.67%</b>	<b>90,759</b>	<b>40,746</b>	<b>1,255</b>
Overvotes	136	0.09%	84	50	2
Undervotes	15,151	10.23%	11,613	3,373	165
Contest Totals	148,047	100.00%	102,456	44,169	1,422
Precincts Reporting	161 of 161				

Summary Results Report  
MUNICIPAL GENERAL ELECTION

OFFICIAL RESULTS

November 2, 2021

Lehigh County, Pennsylvania

**JUDGE OF THE COURT OF COMMON PLEAS**

Vote For 3

	TOTAL	VOTE %	Election Day	Mail Votes	Provisional Votes
REP Tom Caffrey	35,302	15.92%	29,768	5,319	215
REP Tom Capehart	33,018	14.89%	27,888	4,928	202
REP David Ritter	32,604	14.71%	27,700	4,721	183
DEM Zachary Cohen	32,530	14.67%	16,522	15,589	419
DEM Maraleen Shields	32,043	14.45%	16,137	15,477	429
DEM Rashid Santiago	29,454	13.28%	15,213	13,851	390
Write-In: Scattered	110	0.05%	76	34	0
Write-In Totals	110	0.05%	76	34	0
Not Assigned	0	0.00%	0	0	0
<b>Total Votes Cast</b>	<b>195,061</b>	<b>87.98%</b>	<b>133,304</b>	<b>59,919</b>	<b>1,838</b>
Overvotes	282	0.13%	132	144	6
Undervotes	26,375	11.90%	20,113	5,973	289
Contest Totals	221,718	100.00%	153,549	66,036	2,133
Precincts Reporting	161 of 161				

UNOFFICIAL

261 Ballots

**COUNTY EXECUTIVE**

Vote For 1

	TOTAL	VOTE %	Election Day	Mail Votes	Provisional Votes
DEM Phillips M Armstrong	36,873	49.89%	19,293	17,105	475
REP Glenn Eckhart	34,255	46.35%	29,816	4,246	193
Write-In: Scattered	74	0.10%	59	14	1
Write-In Totals	74	0.10%	59	14	1
Not Assigned	0	0.00%	0	0	0
<b>Total Votes Cast</b>	<b>71,202</b>	<b>96.34%</b>	<b>49,168</b>	<b>21,365</b>	<b>669</b>
Overvotes	36	0.05%	16	20	0
Undervotes	2,668	3.61%	1,999	627	42
Contest Totals	73,906	100.00%	51,183	22,012	711
Precincts Reporting	161 of 161				

Summary Results Report  
MUNICIPAL GENERAL ELECTION

OFFICIAL RESULTS

November 2, 2021

Lehigh County, Pennsylvania

COUNTY COMMISSIONER District 1

Vote For 1

	TOTAL	VOTE %	Election Day	Mail Votes	Provisional Votes
REP Antonio Pineda	9,856	57.77%	8,891	930	35
DEM Luke Savage	6,721	39.39%	3,464	3,183	74
Write-In: Scattered	20	0.12%	17	3	0
Write-In Totals	20	0.12%	17	3	0
Not Assigned	0	0.00%	0	0	0
<b>Total Votes Cast</b>	<b>16,597</b>	<b>97.27%</b>	<b>12,372</b>	<b>4,116</b>	<b>109</b>
Overvotes	9	0.05%	3	6	0
Undervotes	456	2.67%	357	93	6
Contest Totals	17,062	100.00%	12,732	4,215	115
Precincts Reporting	32 of 32				

COUNTY COMMISSIONER District 2

Vote For 1

	TOTAL	VOTE %	Election Day	Mail Votes	Provisional Votes
REP Ron W Beitler	11,353	54.09%	9,117	2,132	104
DEM Mark J Fedorov	9,169	43.68%	4,242	4,800	127
Write-In: Scattered	43	0.20%	36	7	0
Write-In Totals	43	0.20%	36	7	0
Not Assigned	0	0.00%	0	0	0
<b>Total Votes Cast</b>	<b>20,565</b>	<b>97.98%</b>	<b>13,395</b>	<b>6,939</b>	<b>231</b>
Overvotes	15	0.07%	11	4	0
Undervotes	410	1.95%	293	103	14
Contest Totals	20,990	100.00%	13,699	7,046	245
Precincts Reporting	27 of 27				

Summary Results Report  
MUNICIPAL GENERAL ELECTION

OFFICIAL RESULTS

November 2, 2021

Lehigh County, Pennsylvania

COUNTY COMMISSIONER District 3

Vote For 1

	TOTAL	VOTE %	Election Day	Mail Votes	Provisional Votes
DEM Zachary Cole Borghi	5,843	56.90%	3,344	2,441	58
REP Jacqueline Rivera	4,033	39.27%	3,448	565	20
Write-In: Scattered	18	0.18%	18	0	0
Write-In Totals	18	0.18%	18	0	0
Not Assigned	0	0.00%	0	0	0
<b>Total Votes Cast</b>	<b>9,894</b>	<b>96.35%</b>	<b>6,810</b>	<b>3,006</b>	<b>78</b>
Overvotes	13	0.13%	3	9	1
Undervotes	362	3.53%	277	80	5
Contest Totals	10,269	100.00%	7,090	3,095	84
Precincts Reporting	35 of 35				

COUNTY COMMISSIONER District 4

Vote For 1

	TOTAL	VOTE %	Election Day	Mail Votes	Provisional Votes
DEM Geoffrey Brace	4,808	64.48%	2,887	1,864	57
REP Marjulee V Colon	2,308	30.95%	1,979	306	23
Write-In: Scattered	24	0.32%	20	4	0
Write-In Totals	24	0.32%	20	4	0
Not Assigned	0	0.00%	0	0	0
<b>Total Votes Cast</b>	<b>7,140</b>	<b>95.75%</b>	<b>4,886</b>	<b>2,174</b>	<b>80</b>
Overvotes	3	0.04%	2	1	0
Undervotes	314	4.21%	251	52	11
Contest Totals	7,457	100.00%	5,139	2,227	91
Precincts Reporting	35 of 35				

Summary Results Report  
MUNICIPAL GENERAL ELECTION

OFFICIAL RESULTS

November 2, 2021

Lehigh County, Pennsylvania

COUNTY COMMISSIONER District 5

Vote For 1

	TOTAL	VOTE %	Election Day	Mail Votes	Provisional Votes
REP Jeffrey Dutt	9,239	50.97%	8,028	1,170	41
DEM Joyce Moore	8,509	46.94%	4,225	4,158	126
Write-In: Scattered	33	0.18%	25	7	1
Write-In Totals	33	0.18%	25	7	1
Not Assigned	0	0.00%	0	0	0
<b>Total Votes Cast</b>	<b>17,781</b>	<b>98.09%</b>	<b>12,278</b>	<b>5,335</b>	<b>168</b>
Overvotes	14	0.08%	8	6	0
Undervotes	333	1.84%	237	88	8
Contest Totals	18,128	100.00%	12,523	5,429	176
Precincts Reporting	32 of 32				

MAGISTERIAL DISTRICT JUDGE 31-1-01

Vote For 1

	TOTAL	VOTE %	Election Day	Mail Votes	Provisional Votes
DEM Linda Vega Sirop	875	59.73%	620	245	10
REP Patricia Patti M Engler	526	35.90%	410	112	4
Write-In: Scattered	2	0.14%	2	0	0
Write-In Totals	2	0.14%	2	0	0
Not Assigned	0	0.00%	0	0	0
<b>Total Votes Cast</b>	<b>1,403</b>	<b>95.77%</b>	<b>1,032</b>	<b>357</b>	<b>14</b>
Overvotes	2	0.14%	2	0	0
Undervotes	60	4.10%	52	6	2
Contest Totals	1,465	100.00%	1,086	363	16
Precincts Reporting	10 of 10				

Summary Results Report  
MUNICIPAL GENERAL ELECTION

OFFICIAL RESULTS

November 2, 2021

Lehigh County, Pennsylvania

**MAGISTERIAL DISTRICT JUDGE 31-1-03**

Vote For 1

	TOTAL	VOTE %	Election Day	Mail Votes	Provisional Votes
DAR Ronald Manescu	2,869	75.01%	1,749	1,087	33
Write-In: Patti Engler	75	1.96%	69	6	0
Write-In: Scattered	42	1.10%	38	3	1
Write-In Totals	117	3.06%	107	9	1
Not Assigned	0	0.00%	0	0	0
<b>Total Votes Cast</b>	<b>2,986</b>	<b>78.07%</b>	<b>1,856</b>	<b>1,096</b>	<b>34</b>
Overvotes	2	0.05%	0	2	0
Undervotes	837	21.88%	633	185	19
Contest Totals	3,825	100.00%	2,489	1,283	53
Precincts Reporting	13 of 13				

**MAGISTERIAL DISTRICT JUDGE 31-1-06**

Vote For 1

	TOTAL	VOTE %	Election Day	Mail Votes	Provisional Votes
DEM Amy Zanelli	2,780	57.21%	1,583	1,167	30
REP Van A Scott Sr	1,994	41.04%	1,664	321	9
Write-In: Scattered	3	0.06%	3	0	0
Write-In Totals	3	0.06%	3	0	0
Not Assigned	0	0.00%	0	0	0
<b>Total Votes Cast</b>	<b>4,777</b>	<b>98.31%</b>	<b>3,250</b>	<b>1,488</b>	<b>39</b>
Overvotes	4	0.08%	2	2	0
Undervotes	78	1.61%	60	17	1
Contest Totals	4,859	100.00%	3,312	1,507	40
Precincts Reporting	15 of 15				

Summary Results Report  
MUNICIPAL GENERAL ELECTION

OFFICIAL RESULTS

November 2, 2021

Lehigh County, Pennsylvania

**MAGISTERIAL DISTRICT JUDGE 31-2-01**

Vote For 1

	TOTAL	VOTE %	Election Day	Mail Votes	Provisional Votes
DAR Karen C Devine	408	78.46%	314	88	6
Write-In: Scattered	26	5.00%	22	4	0
Write-In Totals	26	5.00%	22	4	0
Not Assigned	0	0.00%	0	0	0
<b>Total Votes Cast</b>	<b>434</b>	<b>83.46%</b>	<b>336</b>	<b>92</b>	<b>6</b>
Overvotes	1	0.19%	1	0	0
Undervotes	85	16.35%	65	17	3
Contest Totals	520	100.00%	402	109	9
Precincts Reporting	5 of 5				

**MAYOR Allentown**

Vote For 1

	TOTAL	VOTE %	Election Day	Mail Votes	Provisional Votes
DEM Matt Tuerk	8,207	63.26%	4,870	3,237	100
REP Tim Ramos	4,299	33.14%	3,708	557	34
IND Solomon Tembo	239	1.84%	176	61	2
Write-In: Scattered	52	0.40%	36	16	0
Write-In Totals	52	0.40%	36	16	0
Not Assigned	0	0.00%	0	0	0
<b>Total Votes Cast</b>	<b>12,797</b>	<b>98.64%</b>	<b>8,790</b>	<b>3,871</b>	<b>136</b>
Overvotes	7	0.05%	0	7	0
Undervotes	169	1.30%	110	51	8
Contest Totals	12,973	100.00%	8,900	3,929	144
Precincts Reporting	58 of 58				

Summary Results Report  
MUNICIPAL GENERAL ELECTION

OFFICIAL RESULTS

November 2, 2021

Lehigh County, Pennsylvania

CITY COUNCIL Allentown

Vote For 4

	TOTAL	VOTE %	Election Day	Mail Votes	Provisional Votes
DEM Cynthia Mota	7,413	14.29%	4,483	2,837	93
DEM Daryl L Hendricks	7,195	13.87%	4,206	2,910	79
DAR Ed Zucal	6,686	12.88%	4,058	2,555	73
DEM Natalie Santos	6,134	11.82%	3,501	2,549	84
REP Tom Houck	4,854	9.35%	3,892	930	32
Write-In: Scattered	188	0.36%	128	59	1
Write-In: Patrick Palmer	25	0.05%	14	11	0
Write-In: Erik Rodriuez	25	0.05%	16	9	0
Write-In Totals	238	0.46%	158	79	1
Not Assigned	0	0.00%	0	0	0
<b>Total Votes Cast</b>	<b>32,520</b>	<b>62.67%</b>	<b>20,298</b>	<b>11,860</b>	<b>362</b>
Overvotes	36	0.07%	12	24	0
Undervotes	19,336	37.26%	15,290	3,832	214
Contest Totals	51,892	100.00%	35,600	15,716	576
Precincts Reporting	58 of 58				

MAYOR Bethlehem

Vote For 1

	TOTAL	VOTE %	Election Day	Mail Votes	Provisional Votes
DEM J William Reynolds	2,449	60.00%	1,435	990	24
REP John Kachmar	1,572	38.51%	1,328	236	8
Write-In: Scattered	16	0.39%	5	10	1
Write-In Totals	16	0.39%	5	10	1
Not Assigned	0	0.00%	0	0	0
<b>Total Votes Cast</b>	<b>4,037</b>	<b>98.90%</b>	<b>2,768</b>	<b>1,236</b>	<b>33</b>
Overvotes	3	0.07%	0	3	0
Undervotes	42	1.03%	31	11	0
Contest Totals	4,082	100.00%	2,799	1,250	33
Precincts Reporting	12 of 12				

Summary Results Report  
MUNICIPAL GENERAL ELECTION

OFFICIAL RESULTS

November 2, 2021

Lehigh County, Pennsylvania

CITY COUNCIL - AT LARGE Bethlehem

Vote For 4

	TOTAL	VOTE %	Election Day	Mail Votes	Provisional Votes
DEM Grace Crampsie Smith	2,527	15.48%	1,503	1,000	24
DEM Rachel Leon	2,461	15.07%	1,458	981	22
DEM Kiera Wilhelm	2,449	15.00%	1,442	983	24
DEM Hillary G Kwiatek	2,435	14.91%	1,429	984	22
Write-In: Scattered	135	0.83%	120	15	0
Write-In Totals	135	0.83%	120	15	0
Not Assigned	0	0.00%	0	0	0
<b>Total Votes Cast</b>	<b>10,007</b>	<b>61.29%</b>	<b>5,952</b>	<b>3,963</b>	<b>92</b>
Overvotes	8	0.05%	4	4	0
Undervotes	6,313	38.66%	5,240	1,033	40
Contest Totals	16,328	100.00%	11,196	5,000	132
Precincts Reporting	12 of 12				

CITY CONTROLLER Bethlehem

Vote For 1

	TOTAL	VOTE %	Election Day	Mail Votes	Provisional Votes
DEM George Yasso	2,871	70.33%	1,761	1,084	26
Write-In: Scattered	52	1.27%	46	6	0
Write-In Totals	52	1.27%	46	6	0
Not Assigned	0	0.00%	0	0	0
<b>Total Votes Cast</b>	<b>2,923</b>	<b>71.61%</b>	<b>1,807</b>	<b>1,090</b>	<b>26</b>
Overvotes	2	0.05%	0	2	0
Undervotes	1,157	28.34%	992	158	7
Contest Totals	4,082	100.00%	2,799	1,250	33
Precincts Reporting	12 of 12				

Summary Results Report  
MUNICIPAL GENERAL ELECTION

OFFICIAL RESULTS

November 2, 2021

Lehigh County, Pennsylvania

**MAYOR Alburdis**

Vote For 1

	TOTAL	VOTE %	Election Day	Mail Votes	Provisional Votes
DEM Kathleen Palmer	329	68.26%	244	78	7
Write-In: Scattered	39	8.09%	37	1	1
Write-In Totals	39	8.09%	37	1	1
Not Assigned	0	0.00%	0	0	0
<b>Total Votes Cast</b>	<b>368</b>	<b>76.35%</b>	<b>281</b>	<b>79</b>	<b>8</b>
Overvotes	1	0.21%	1	0	0
Undervotes	113	23.44%	107	6	0
Contest Totals	482	100.00%	389	85	8
Precincts Reporting	1 of 1				

**MAYOR Catasauqua**

Vote For 1

	TOTAL	VOTE %	Election Day	Mail Votes	Provisional Votes
REP Barbara A Schlegel	687	59.58%	563	122	2
DEM Jeremy Costenbader	357	30.96%	213	143	1
Write-In: Jessica Kroope	54	4.68%	54	0	0
Write-In: Anthony Alcalde	25	2.17%	23	2	0
Write-In: Scattered	8	0.69%	7	1	0
Write-In Totals	87	7.55%	84	3	0
Not Assigned	0	0.00%	0	0	0
<b>Total Votes Cast</b>	<b>1,131</b>	<b>98.09%</b>	<b>860</b>	<b>268</b>	<b>3</b>
Overvotes	2	0.17%	0	2	0
Undervotes	20	1.73%	16	4	0
Contest Totals	1,153	100.00%	876	274	3
Precincts Reporting	3 of 3				

Summary Results Report  
MUNICIPAL GENERAL ELECTION

OFFICIAL RESULTS

November 2, 2021

Lehigh County, Pennsylvania

**MAYOR Coopersburg**

Vote For 1

	TOTAL	VOTE %	Election Day	Mail Votes	Provisional Votes
REP Gary Hovis	512	75.29%	424	87	1
Write-In: Scattered	24	3.53%	14	10	0
Write-In Totals	24	3.53%	14	10	0
Not Assigned	0	0.00%	0	0	0
<b>Total Votes Cast</b>	<b>536</b>	<b>78.82%</b>	<b>438</b>	<b>97</b>	<b>1</b>
Overvotes	0	0.00%	0	0	0
Undervotes	144	21.18%	88	56	0
Contest Totals	680	100.00%	526	153	1
Precincts Reporting	1 of 1				

**MAYOR Coplay**

Vote For 1

	TOTAL	VOTE %	Election Day	Mail Votes	Provisional Votes
DEM Stephen J Burkner	462	66.38%	332	128	2
Write-In: Scattered	38	5.46%	35	3	0
Write-In Totals	38	5.46%	35	3	0
Not Assigned	0	0.00%	0	0	0
<b>Total Votes Cast</b>	<b>500</b>	<b>71.84%</b>	<b>367</b>	<b>131</b>	<b>2</b>
Overvotes	0	0.00%	0	0	0
Undervotes	196	28.16%	169	26	1
Contest Totals	696	100.00%	536	157	3
Precincts Reporting	2 of 2				

Summary Results Report  
MUNICIPAL GENERAL ELECTION

OFFICIAL RESULTS

November 2, 2021

Lehigh County, Pennsylvania

**MAYOR Emmaus**

Vote For 1

	TOTAL	VOTE %	Election Day	Mail Votes	Provisional Votes
DAR Lee Ann Gilbert	2,354	85.29%	1,669	663	22
Write-In: Scattered	59	2.14%	54	4	1
Write-In Totals	59	2.14%	54	4	1
Not Assigned	0	0.00%	0	0	0
<b>Total Votes Cast</b>	<b>2,413</b>	<b>87.43%</b>	<b>1,723</b>	<b>667</b>	<b>23</b>
Overvotes	0	0.00%	0	0	0
Undervotes	347	12.57%	279	65	3
Contest Totals	2,760	100.00%	2,002	732	26
Precincts Reporting	6 of 6				

**MAYOR Fountain Hill**

Vote For 1

	TOTAL	VOTE %	Election Day	Mail Votes	Provisional Votes
DEM Michael Johnson	411	52.90%	236	169	6
INA Carolee Gifford	314	40.41%	238	76	0
Write-In: Scattered	11	1.42%	8	3	0
Write-In Totals	11	1.42%	8	3	0
Not Assigned	0	0.00%	0	0	0
<b>Total Votes Cast</b>	<b>736</b>	<b>94.72%</b>	<b>482</b>	<b>248</b>	<b>6</b>
Overvotes	0	0.00%	0	0	0
Undervotes	41	5.28%	31	9	1
Contest Totals	777	100.00%	513	257	7
Precincts Reporting	3 of 3				

2 Ballots

Summary Results Report  
MUNICIPAL GENERAL ELECTION

OFFICIAL RESULTS

November 2, 2021

Lehigh County, Pennsylvania

**MAYOR Macungie**

Vote For 1

	TOTAL	VOTE %	Election Day	Mail Votes	Provisional Votes
REP Ronald Conrad	558	72.28%	430	122	6
Write-In: Scattered	45	5.83%	19	26	0
Write-In Totals	45	5.83%	19	26	0
Not Assigned	0	0.00%	0	0	0
<b>Total Votes Cast</b>	<b>603</b>	<b>78.11%</b>	<b>449</b>	<b>148</b>	<b>6</b>
Overvotes	0	0.00%	0	0	0
Undervotes	169	21.89%	93	75	1
Contest Totals	772	100.00%	542	223	7
Precincts Reporting	1 of 1				

**MAYOR Slatington**

Vote For 1

	TOTAL	VOTE %	Election Day	Mail Votes	Provisional Votes
DAR Jeralyn Walters Schoch	570	82.49%	457	106	7
Write-In: Scattered	17	2.46%	15	1	1
Write-In Totals	17	2.46%	15	1	1
Not Assigned	0	0.00%	0	0	0
<b>Total Votes Cast</b>	<b>587</b>	<b>84.95%</b>	<b>472</b>	<b>107</b>	<b>8</b>
Overvotes	0	0.00%	0	0	0
Undervotes	104	15.05%	79	24	1
Contest Totals	691	100.00%	551	131	9
Precincts Reporting	3 of 3				

Summary Results Report  
MUNICIPAL GENERAL ELECTION

OFFICIAL RESULTS

November 2, 2021

Lehigh County, Pennsylvania

**BOROUGH COUNCIL 4YR Alburdis**

Vote For 3

	TOTAL	VOTE %	Election Day	Mail Votes	Provisional Votes
REP Steven R Hill	287	<div style="width: 19.85%;"><span style="display: inline-block; width: 100%; height: 10px; background-color: #ccc;"></span><span style="display: inline-block; width: 19.85%; background-color: #ffc107;"></span></div> 19.85%	251	35	1
DEM Stephen Nemeth	241	<div style="width: 16.67%;"><span style="display: inline-block; width: 100%; height: 10px; background-color: #ccc;"></span><span style="display: inline-block; width: 16.67%; background-color: #ffc107;"></span></div> 16.67%	173	61	7
DEM Hector Vazquez	234	<div style="width: 16.18%;"><span style="display: inline-block; width: 100%; height: 10px; background-color: #ccc;"></span><span style="display: inline-block; width: 16.18%; background-color: #ffc107;"></span></div> 16.18%	169	58	7
DEM Kathleen Raines	232	<div style="width: 16.04%;"><span style="display: inline-block; width: 100%; height: 10px; background-color: #ccc;"></span><span style="display: inline-block; width: 16.04%; background-color: #ffc107;"></span></div> 16.04%	162	63	7
Write-In: Chad Atkins	36	<div style="width: 2.49%;"><span style="display: inline-block; width: 100%; height: 10px; background-color: #ccc;"></span><span style="display: inline-block; width: 2.49%; background-color: #ffc107;"></span></div> 2.49%	33	3	0
Write-In: Scattered	13	<div style="width: 0.90%;"><span style="display: inline-block; width: 100%; height: 10px; background-color: #ccc;"></span><span style="display: inline-block; width: 0.90%; background-color: #ffc107;"></span></div> 0.90%	13	0	0
Write-In Totals	49	<div style="width: 3.39%;"><span style="display: inline-block; width: 100%; height: 10px; background-color: #ccc;"></span><span style="display: inline-block; width: 3.39%; background-color: #ffc107;"></span></div> 3.39%	46	3	0
Not Assigned	0	<div style="width: 0.00%;"><span style="display: inline-block; width: 100%; height: 10px; background-color: #ccc;"></span><span style="display: inline-block; width: 0.00%; background-color: #ffc107;"></span></div> 0.00%	0	0	0
<b>Total Votes Cast</b>	<b>1,043</b>	<div style="width: 72.13%;"><span style="display: inline-block; width: 100%; height: 10px; background-color: #ccc;"></span><span style="display: inline-block; width: 72.13%; background-color: #ffc107;"></span></div> 72.13%	<b>801</b>	<b>220</b>	<b>22</b>
Overvotes	12	<div style="width: 0.83%;"><span style="display: inline-block; width: 100%; height: 10px; background-color: #ccc;"></span><span style="display: inline-block; width: 0.83%; background-color: #ffc107;"></span></div> 0.83%	9	3	0
Undervotes	391	<div style="width: 27.04%;"><span style="display: inline-block; width: 100%; height: 10px; background-color: #ccc;"></span><span style="display: inline-block; width: 27.04%; background-color: #ffc107;"></span></div> 27.04%	357	32	2
Contest Totals	1,446	<div style="width: 100.00%;"><span style="display: inline-block; width: 100%; height: 10px; background-color: #ffc107;"></span></div> 100.00%	1,167	255	24
Precincts Reporting	1 of 1				

0 Ballots

**BOROUGH COUNCIL 2YR Alburdis**

Vote For 1

	TOTAL	VOTE %	Election Day	Mail Votes	Provisional Votes
REP Chad David Atkins	357	<div style="width: 74.07%;"><span style="display: inline-block; width: 100%; height: 10px; background-color: #ccc;"></span><span style="display: inline-block; width: 74.07%; background-color: #ffc107;"></span></div> 74.07%	305	46	6
Write-In: Scattered	17	<div style="width: 3.53%;"><span style="display: inline-block; width: 100%; height: 10px; background-color: #ccc;"></span><span style="display: inline-block; width: 3.53%; background-color: #ffc107;"></span></div> 3.53%	13	3	1
Write-In Totals	17	<div style="width: 3.53%;"><span style="display: inline-block; width: 100%; height: 10px; background-color: #ccc;"></span><span style="display: inline-block; width: 3.53%; background-color: #ffc107;"></span></div> 3.53%	13	3	1
Not Assigned	0	<div style="width: 0.00%;"><span style="display: inline-block; width: 100%; height: 10px; background-color: #ccc;"></span><span style="display: inline-block; width: 0.00%; background-color: #ffc107;"></span></div> 0.00%	0	0	0
<b>Total Votes Cast</b>	<b>374</b>	<div style="width: 77.59%;"><span style="display: inline-block; width: 100%; height: 10px; background-color: #ccc;"></span><span style="display: inline-block; width: 77.59%; background-color: #ffc107;"></span></div> 77.59%	<b>318</b>	<b>49</b>	<b>7</b>
Overvotes	1	<div style="width: 0.21%;"><span style="display: inline-block; width: 100%; height: 10px; background-color: #ccc;"></span><span style="display: inline-block; width: 0.21%; background-color: #ffc107;"></span></div> 0.21%	1	0	0
Undervotes	107	<div style="width: 22.20%;"><span style="display: inline-block; width: 100%; height: 10px; background-color: #ccc;"></span><span style="display: inline-block; width: 22.20%; background-color: #ffc107;"></span></div> 22.20%	70	36	1
Contest Totals	482	<div style="width: 100.00%;"><span style="display: inline-block; width: 100%; height: 10px; background-color: #ffc107;"></span></div> 100.00%	389	85	8
Precincts Reporting	1 of 1				

Summary Results Report  
MUNICIPAL GENERAL ELECTION

OFFICIAL RESULTS

November 2, 2021

Lehigh County, Pennsylvania

**BOROUGH COUNCIL Catasauqua**

Vote For 3

	TOTAL	VOTE %	Election Day	Mail Votes	Provisional Votes
REP Howard Cunningham	579	16.74%	493	85	1
REP Paul Cmil	548	15.84%	473	74	1
REP Jill Smerdon	535	15.47%	457	77	1
DEM Trudy Warner	479	13.85%	296	181	2
DEM Vincent Smith	477	13.79%	318	158	1
DEM David Bernini	474	13.70%	302	172	0
Write-In: Scattered	8	0.23%	7	1	0
Write-In Totals	8	0.23%	7	1	0
Not Assigned	0	0.00%	0	0	0
<b>Total Votes Cast</b>	<b>3,100</b>	<b>89.62%</b>	<b>2,346</b>	<b>748</b>	<b>6</b>
Overvotes	18	0.52%	9	9	0
Undervotes	341	9.86%	273	65	3
Contest Totals	3,459	100.00%	2,628	822	9
Precincts Reporting	3 of 3				

8 Ballots

Summary Results Report  
MUNICIPAL GENERAL ELECTION

OFFICIAL RESULTS

November 2, 2021

Lehigh County, Pennsylvania

**BOROUGH COUNCIL Coopersburg**

Vote For 4

	TOTAL	VOTE %	Election Day	Mail Votes	Provisional Votes
REP Christine E Norman	471	17.32%	395	75	1
REP Joe Ellenberger	452	16.62%	381	70	1
REP Paul Dietz	447	16.43%	378	68	1
REP Eric K Dowdle	445	16.36%	375	69	1
Write-In: Scattered	32	1.18%	19	13	0
Write-In Totals	32	1.18%	19	13	0
Not Assigned	0	0.00%	0	0	0
<b>Total Votes Cast</b>	<b>1,847</b>	<b>67.90%</b>	<b>1,548</b>	<b>295</b>	<b>4</b>
Overvotes	4	0.15%	4	0	0
Undervotes	869	31.95%	552	317	0
Contest Totals	2,720	100.00%	2,104	612	4
Precincts Reporting	1 of 1				

**BOROUGH COUNCIL Coplay**

Vote For 4

	TOTAL	VOTE %	Election Day	Mail Votes	Provisional Votes
DEM Louis L Bodish	416	14.94%	294	120	2
DEM Stephen J Burkner	395	14.19%	280	113	2
DEM Charles J Sodl	389	13.97%	277	110	2
DEM Carl A Luckenbach	381	13.69%	275	104	2
Write-In: Scattered	44	1.58%	40	4	0
Write-In Totals	44	1.58%	40	4	0
Not Assigned	0	0.00%	0	0	0
<b>Total Votes Cast</b>	<b>1,625</b>	<b>58.37%</b>	<b>1,166</b>	<b>451</b>	<b>8</b>
Overvotes	0	0.00%	0	0	0
Undervotes	1,159	41.63%	978	177	4
Contest Totals	2,784	100.00%	2,144	628	12
Precincts Reporting	2 of 2				

Summary Results Report  
MUNICIPAL GENERAL ELECTION

OFFICIAL RESULTS

November 2, 2021

Lehigh County, Pennsylvania

**BOROUGH COUNCIL Emmaus**

Vote For 3

	TOTAL	VOTE %	Election Day	Mail Votes	Provisional Votes
DAR Brent Labenberg	1,669	20.16%	1,167	484	18
DEM Roy Anders Jr	1,363	16.46%	782	561	20
DEM Shana Baumgartner	1,347	16.27%	758	568	21
REP Trevor Schneck	1,242	15.00%	1,115	127	0
REP John F Belin Jr	1,191	14.38%	1,052	139	0
Write-In: Scattered	21	0.25%	20	1	0
Write-In Totals	21	0.25%	20	1	0
Not Assigned	0	0.00%	0	0	0
<b>Total Votes Cast</b>	<b>6,833</b>	<b>82.52%</b>	<b>4,894</b>	<b>1,880</b>	<b>59</b>
Overvotes	54	0.65%	39	12	3
Undervotes	1,393	16.82%	1,073	304	16
Contest Totals	8,280	100.00%	6,006	2,196	78
Precincts Reporting	6 of 6				

3 Ballots

**BOROUGH COUNCIL Fountain Hill**

Vote For 4

	TOTAL	VOTE %	Election Day	Mail Votes	Provisional Votes
DEM Erica Graham	494	15.89%	271	217	6
DEM Will Rufe	470	15.12%	260	204	6
DAR Norman E Blatt Jr	440	14.16%	256	179	5
REP Philip Trabel	312	10.04%	255	57	0
Write-In: Scattered	32	1.03%	24	7	1
Write-In Totals	32	1.03%	24	7	1
Not Assigned	0	0.00%	0	0	0
<b>Total Votes Cast</b>	<b>1,748</b>	<b>56.24%</b>	<b>1,066</b>	<b>664</b>	<b>18</b>
Overvotes	0	0.00%	0	0	0
Undervotes	1,360	43.76%	986	364	10
Contest Totals	3,108	100.00%	2,052	1,028	28
Precincts Reporting	3 of 3				

Summary Results Report  
MUNICIPAL GENERAL ELECTION

OFFICIAL RESULTS

November 2, 2021

Lehigh County, Pennsylvania

**BOROUGH COUNCIL Macungie**

Vote For 4

	TOTAL	VOTE %	Election Day	Mail Votes	Provisional Votes
DEM Christopher D Cvijic	417	13.50%	233	180	4
DAR Barry Bloch	372	12.05%	220	148	4
REP Gregory Hutchison	358	11.59%	280	76	2
REP John Yerman	349	11.30%	265	80	4
Write-In: Carl Sell	152	4.92%	140	11	1
Write-In: Lisa Yeager	151	4.89%	147	2	2
Write-In: Joel Kerridge	75	2.43%	74	0	1
Write-In: Scattered	23	0.74%	16	7	0
Write-In Totals	401	12.99%	377	20	4
Not Assigned	0	0.00%	0	0	0
<b>Total Votes Cast</b>	<b>1,897</b>	<b>61.43%</b>	<b>1,375</b>	<b>504</b>	<b>18</b>
Overvotes	0	0.00%	0	0	0
Undervotes	1,191	38.57%	793	388	10
Contest Totals	3,088	100.00%	2,168	892	28
Precincts Reporting	1 of 1				

Summary Results Report  
MUNICIPAL GENERAL ELECTION

OFFICIAL RESULTS

November 2, 2021

Lehigh County, Pennsylvania

**BOROUGH COUNCIL Slatington**

Vote For 3

	TOTAL	VOTE %	Election Day	Mail Votes	Provisional Votes
DAR Jeffrey Hausman	441	21.27%	337	96	8
DAR Zachari R Halkias	440	21.23%	354	81	5
REP Ronald W Kratz	424	20.45%	379	41	4
Write-In: Scattered	29	1.40%	25	3	1
Write-In Totals	29	1.40%	25	3	1
Not Assigned	0	0.00%	0	0	0
<b>Total Votes Cast</b>	<b>1,334</b>	<b>64.35%</b>	<b>1,095</b>	<b>221</b>	<b>18</b>
Overvotes	3	0.14%	3	0	0
Undervotes	736	35.50%	555	172	9
Contest Totals	2,073	100.00%	1,653	393	27
Precincts Reporting	3 of 3				

**TOWNSHIP COUNCIL Hanover**

Vote For 3

	TOTAL	VOTE %	Election Day	Mail Votes	Provisional Votes
DEM Bruce E Paulus	125	19.47%	65	58	2
REP Joseph Heimbecker	107	16.67%	92	15	0
REP Rick Tocci	106	16.51%	93	12	1
Write-In: Scattered	11	1.71%	6	5	0
Write-In Totals	11	1.71%	6	5	0
Not Assigned	0	0.00%	0	0	0
<b>Total Votes Cast</b>	<b>349</b>	<b>54.36%</b>	<b>256</b>	<b>90</b>	<b>3</b>
Overvotes	0	0.00%	0	0	0
Undervotes	293	45.64%	179	108	6
Contest Totals	642	100.00%	435	198	9
Precincts Reporting	1 of 1				

Summary Results Report  
MUNICIPAL GENERAL ELECTION

OFFICIAL RESULTS

November 2, 2021

Lehigh County, Pennsylvania

**TOWNSHIP SUPERVISOR Heidelberg**

Vote For 1

	TOTAL	VOTE %	Election Day	Mail Votes	Provisional Votes
REP David O Fink	671	79.41%	582	87	2
Write-In: Scattered	18	2.13%	14	4	0
Write-In Totals	18	2.13%	14	4	0
Not Assigned	0	0.00%	0	0	0
<b>Total Votes Cast</b>	<b>689</b>	<b>81.54%</b>	<b>596</b>	<b>91</b>	<b>2</b>
Overvotes	0	0.00%	0	0	0
Undervotes	156	18.46%	98	58	0
Contest Totals	845	100.00%	694	149	2
Precincts Reporting	1 of 1				

**TOWNSHIP COMMISSIONER Lower Macungie**

Vote For 3

	TOTAL	VOTE %	Election Day	Mail Votes	Provisional Votes
REP Brian L Shoemaker	5,423	20.43%	4,029	1,355	39
REP Brian P Higgins	5,224	19.68%	3,877	1,309	38
REP Richard V Ward	4,985	18.78%	3,748	1,199	38
Write-In: Scattered	264	0.99%	151	110	3
Write-In Totals	264	0.99%	151	110	3
Not Assigned	0	0.00%	0	0	0
<b>Total Votes Cast</b>	<b>15,896</b>	<b>59.89%</b>	<b>11,805</b>	<b>3,973</b>	<b>118</b>
Overvotes	9	0.03%	6	3	0
Undervotes	10,639	40.08%	5,853	4,643	143
Contest Totals	26,544	100.00%	17,664	8,619	261
Precincts Reporting	10 of 10				

Summary Results Report  
MUNICIPAL GENERAL ELECTION

OFFICIAL RESULTS

November 2, 2021

Lehigh County, Pennsylvania

**TOWNSHIP SUPERVISOR Lower Milford**

Vote For 1

	TOTAL	VOTE %	Election Day	Mail Votes	Provisional Votes
DAR Lowell Linde	1,066	82.44%	771	283	12
Write-In: Scattered	29	2.24%	22	6	1
Write-In Totals	29	2.24%	22	6	1
Not Assigned	0	0.00%	0	0	0
<b>Total Votes Cast</b>	<b>1,095</b>	<b>84.69%</b>	<b>793</b>	<b>289</b>	<b>13</b>
Overvotes	1	0.08%	0	1	0
Undervotes	197	15.24%	147	48	2
Contest Totals	1,293	100.00%	940	338	15
Precincts Reporting	1 of 1				

**TOWNSHIP SUPERVISOR Lowhill**

Vote For 1

	TOTAL	VOTE %	Election Day	Mail Votes	Provisional Votes
REP Robb Werley	551	77.72%	463	84	4
Write-In: Scattered	9	1.27%	5	4	0
Write-In Totals	9	1.27%	5	4	0
Not Assigned	0	0.00%	0	0	0
<b>Total Votes Cast</b>	<b>560</b>	<b>78.98%</b>	<b>468</b>	<b>88</b>	<b>4</b>
Overvotes	0	0.00%	0	0	0
Undervotes	149	21.02%	74	72	3
Contest Totals	709	100.00%	542	160	7
Precincts Reporting	1 of 1				

Summary Results Report  
MUNICIPAL GENERAL ELECTION

OFFICIAL RESULTS

November 2, 2021

Lehigh County, Pennsylvania

**TOWNSHIP SUPERVISOR Lynn**

Vote For 1

	TOTAL	VOTE %	Election Day	Mail Votes	Provisional Votes
REP Brian C Dietrich	1,016	82.33%	887	124	5
Write-In: Scattered	16	1.30%	10	5	1
Write-In Totals	16	1.30%	10	5	1
Not Assigned	0	0.00%	0	0	0
<b>Total Votes Cast</b>	<b>1,032</b>	<b>83.63%</b>	<b>897</b>	<b>129</b>	<b>6</b>
Overvotes	0	0.00%	0	0	0
Undervotes	202	16.37%	121	78	3
Contest Totals	1,234	100.00%	1,018	207	9
Precincts Reporting	3 of 3				

**TOWNSHIP COMMISSIONER Salisbury 2nd Ward**

Vote For 1

	TOTAL	VOTE %	Election Day	Mail Votes	Provisional Votes
REP Alexander J Karol III	407	67.27%	322	81	4
Write-In: Scattered	15	2.48%	11	4	0
Write-In Totals	15	2.48%	11	4	0
Not Assigned	0	0.00%	0	0	0
<b>Total Votes Cast</b>	<b>422</b>	<b>69.75%</b>	<b>333</b>	<b>85</b>	<b>4</b>
Overvotes	0	0.00%	0	0	0
Undervotes	183	30.25%	97	86	0
Contest Totals	605	100.00%	430	171	4
Precincts Reporting	1 of 1				

Summary Results Report  
MUNICIPAL GENERAL ELECTION

OFFICIAL RESULTS

November 2, 2021

Lehigh County, Pennsylvania

**TOWNSHIP COMMISSIONER Salisbury 4th Ward**

Vote For 1

	TOTAL	VOTE %	Election Day	Mail Votes	Provisional Votes
REP Rodney C Conn	570	67.22%	434	132	4
Write-In: Scattered	20	2.36%	15	3	2
Write-In Totals	20	2.36%	15	3	2
Not Assigned	0	0.00%	0	0	0
<b>Total Votes Cast</b>	<b>590</b>	<b>69.58%</b>	<b>449</b>	<b>135</b>	<b>6</b>
Overvotes	0	0.00%	0	0	0
Undervotes	258	30.42%	136	119	3
Contest Totals	848	100.00%	585	254	9
Precincts Reporting	2 of 2				

**TOWNSHIP COMMISSIONER Salisbury 5th Ward**

Vote For 1

	TOTAL	VOTE %	Election Day	Mail Votes	Provisional Votes
REP Alok Patnaik	617	69.25%	436	177	4
Write-In: Scattered	19	2.13%	10	9	0
Write-In Totals	19	2.13%	10	9	0
Not Assigned	0	0.00%	0	0	0
<b>Total Votes Cast</b>	<b>636</b>	<b>71.38%</b>	<b>446</b>	<b>186</b>	<b>4</b>
Overvotes	0	0.00%	0	0	0
Undervotes	255	28.62%	121	134	0
Contest Totals	891	100.00%	567	320	4
Precincts Reporting	2 of 2				

Summary Results Report  
MUNICIPAL GENERAL ELECTION

OFFICIAL RESULTS

November 2, 2021

Lehigh County, Pennsylvania

**TOWNSHIP COMMISSIONER 4YR South Whitehall**

Vote For 2

	TOTAL	VOTE %	Election Day	Mail Votes	Provisional Votes
REP Monica Hodges	3,108	26.65%	2,360	719	29
REP David Kennedy	3,082	26.43%	2,365	685	32
DEM Joe Setton	2,444	20.96%	1,059	1,339	46
DEM Thomas J Johns	2,250	19.29%	935	1,277	38
Write-In: Scattered	11	0.09%	5	6	0
Write-In Totals	11	0.09%	5	6	0
Not Assigned	0	0.00%	0	0	0
<b>Total Votes Cast</b>	<b>10,895</b>	<b>93.42%</b>	<b>6,724</b>	<b>4,026</b>	<b>145</b>
Overvotes	30	0.26%	14	14	2
Undervotes	737	6.32%	478	244	15
Contest Totals	11,662	100.00%	7,216	4,284	162
Precincts Reporting	8 of 8				

**TOWNSHIP COMMISSIONER 2YR South Whitehall**

Vote For 1

	TOTAL	VOTE %	Election Day	Mail Votes	Provisional Votes
REP Brad Osborne	3,203	54.93%	2,420	750	33
DEM Jamal Ahmed	2,275	39.02%	972	1,265	38
LIB Matthew C Schutter	219	3.76%	138	76	5
Write-In: Scattered	3	0.05%	3	0	0
Write-In Totals	3	0.05%	3	0	0
Not Assigned	0	0.00%	0	0	0
<b>Total Votes Cast</b>	<b>5,700</b>	<b>97.75%</b>	<b>3,533</b>	<b>2,091</b>	<b>76</b>
Overvotes	17	0.29%	9	8	0
Undervotes	114	1.96%	66	43	5
Contest Totals	5,831	100.00%	3,608	2,142	81
Precincts Reporting	8 of 8				

Summary Results Report  
MUNICIPAL GENERAL ELECTION

OFFICIAL RESULTS

November 2, 2021

Lehigh County, Pennsylvania

**TOWNSHIP SUPERVISOR North Whitehall**

Vote For 1

	TOTAL	VOTE %	Election Day	Mail Votes	Provisional Votes
DAR Alfred Geosits	3,370	77.56%	2,426	929	15
Write-In: Scattered	112	2.58%	86	25	1
Write-In Totals	112	2.58%	86	25	1
Not Assigned	0	0.00%	0	0	0
<b>Total Votes Cast</b>	<b>3,482</b>	<b>80.14%</b>	<b>2,512</b>	<b>954</b>	<b>16</b>
Overvotes	0	0.00%	0	0	0
Undervotes	863	19.86%	682	178	3
Contest Totals	4,345	100.00%	3,194	1,132	19
Precincts Reporting	6 of 6				

**TOWNSHIP SUPERVISOR Upper Macungie**

Vote For 1

	TOTAL	VOTE %	Election Day	Mail Votes	Provisional Votes
DEM Sunny Ghai	2,993	51.35%	1,448	1,502	43
REP Sean Gill	2,769	47.50%	2,320	428	21
Write-In: Scattered	5	0.09%	4	1	0
Write-In Totals	5	0.09%	4	1	0
Not Assigned	0	0.00%	0	0	0
<b>Total Votes Cast</b>	<b>5,767</b>	<b>98.94%</b>	<b>3,772</b>	<b>1,931</b>	<b>64</b>
Overvotes	1	0.02%	1	0	0
Undervotes	61	1.05%	41	15	5
Contest Totals	5,829	100.00%	3,814	1,946	69
Precincts Reporting	8 of 8				

11 Ballots

Summary Results Report  
MUNICIPAL GENERAL ELECTION

OFFICIAL RESULTS

November 2, 2021

Lehigh County, Pennsylvania

**TOWNSHIP SUPERVISOR Upper Milford**

Vote For 1

	TOTAL	VOTE %	Election Day	Mail Votes	Provisional Votes
DAR John Zgura	1,855	75.53%	1,158	677	20
Write-In: Scattered	50	2.04%	42	8	0
Write-In Totals	50	2.04%	42	8	0
Not Assigned	0	0.00%	0	0	0
<b>Total Votes Cast</b>	<b>1,905</b>	<b>77.57%</b>	<b>1,200</b>	<b>685</b>	<b>20</b>
Overvotes	0	0.00%	0	0	0
Undervotes	551	22.43%	417	129	5
Contest Totals	2,456	100.00%	1,617	814	25
Precincts Reporting	2 of 2				

**TOWNSHIP SUPERVISOR Upper Saucon**

Vote For 2

	TOTAL	VOTE %	Election Day	Mail Votes	Provisional Votes
DAR Stephen Wagner	2,727	26.51%	1,646	1,048	33
REP Brian Farrell	2,696	26.21%	2,291	393	12
DEM Timothy Foley	2,339	22.74%	1,062	1,230	47
Write-In: Scattered	24	0.23%	18	5	1
Write-In Totals	24	0.23%	18	5	1
Not Assigned	0	0.00%	0	0	0
<b>Total Votes Cast</b>	<b>7,786</b>	<b>75.70%</b>	<b>5,017</b>	<b>2,676</b>	<b>93</b>
Overvotes	10	0.10%	4	6	0
Undervotes	2,490	24.21%	1,869	592	29
Contest Totals	10,286	100.00%	6,890	3,274	122
Precincts Reporting	6 of 6				

Summary Results Report  
MUNICIPAL GENERAL ELECTION

OFFICIAL RESULTS

November 2, 2021

Lehigh County, Pennsylvania

**TOWNSHIP SUPERVISOR Washington**

Vote For 1

	TOTAL	VOTE %	Election Day	Mail Votes	Provisional Votes
REP Shawn Wanamaker	1,236	78.38%	1,071	163	2
Write-In: Edward Yesik	69	4.38%	67	2	0
Write-In: Scattered	11	0.70%	7	4	0
Write-In Totals	80	5.07%	74	6	0
Not Assigned	0	0.00%	0	0	0
<b>Total Votes Cast</b>	<b>1,316</b>	<b>83.45%</b>	<b>1,145</b>	<b>169</b>	<b>2</b>
Overvotes	0	0.00%	0	0	0
Undervotes	261	16.55%	141	119	1
Contest Totals	1,577	100.00%	1,286	288	3
Precincts Reporting	3 of 3				

**TOWNSHIP SUPERVISOR Weisenberg**

Vote For 1

	TOTAL	VOTE %	Election Day	Mail Votes	Provisional Votes
REP Anthony C Werley	1,278	81.19%	1,057	208	13
Write-In: Scattered	18	1.14%	9	9	0
Write-In Totals	18	1.14%	9	9	0
Not Assigned	0	0.00%	0	0	0
<b>Total Votes Cast</b>	<b>1,296</b>	<b>82.34%</b>	<b>1,066</b>	<b>217</b>	<b>13</b>
Overvotes	0	0.00%	0	0	0
Undervotes	278	17.66%	130	143	5
Contest Totals	1,574	100.00%	1,196	360	18
Precincts Reporting	1 of 1				

Summary Results Report  
MUNICIPAL GENERAL ELECTION

OFFICIAL RESULTS

November 2, 2021

Lehigh County, Pennsylvania

**TOWNSHIP COMMISSIONER Whitehall**

Vote For 3

	TOTAL	VOTE %	Election Day	Mail Votes	Provisional Votes
REP Andy Roman	2,579	15.95%	2,181	384	14
DEM Thomas Slonaker	2,485	15.37%	1,279	1,182	24
DEM Joseph J Marx Jr	2,339	14.46%	1,207	1,110	22
DEM Michael Dee	2,278	14.09%	1,162	1,092	24
REP Karen S Wilt	2,258	13.96%	1,945	302	11
REP LoriAnn Fehnel	1,907	11.79%	1,597	302	8
Write-In: Scattered	16	0.10%	13	3	0
Write-In Totals	16	0.10%	13	3	0
Not Assigned	0	0.00%	0	0	0
<b>Total Votes Cast</b>	<b>13,862</b>	<b>85.71%</b>	<b>9,384</b>	<b>4,375</b>	<b>103</b>
Overvotes	114	0.70%	48	57	9
Undervotes	2,197	13.58%	1,713	461	23
Contest Totals	16,173	100.00%	11,145	4,893	135
Precincts Reporting	12 of 12				

24 Ballots

**TAX COLLECTOR Alburdis**

Vote For 1

	TOTAL	VOTE %	Election Day	Mail Votes	Provisional Votes
DEM Samantha Trexler	366	75.93%	280	79	7
Write-In: Scattered	12	2.49%	12	0	0
Write-In Totals	12	2.49%	12	0	0
Not Assigned	0	0.00%	0	0	0
<b>Total Votes Cast</b>	<b>378</b>	<b>78.42%</b>	<b>292</b>	<b>79</b>	<b>7</b>
Overvotes	0	0.00%	0	0	0
Undervotes	104	21.58%	97	6	1
Contest Totals	482	100.00%	389	85	8
Precincts Reporting	1 of 1				

Summary Results Report  
MUNICIPAL GENERAL ELECTION

OFFICIAL RESULTS

November 2, 2021

Lehigh County, Pennsylvania

**TAX COLLECTOR Catasauqua**

Vote For 1

	TOTAL	VOTE %	Election Day	Mail Votes	Provisional Votes
REP James Delbertis	933	80.92%	736	195	2
Write-In: Scattered	19	1.65%	14	5	0
Write-In Totals	19	1.65%	14	5	0
Not Assigned	0	0.00%	0	0	0
<b>Total Votes Cast</b>	<b>952</b>	<b>82.57%</b>	<b>750</b>	<b>200</b>	<b>2</b>
Overvotes	0	0.00%	0	0	0
Undervotes	201	17.43%	126	74	1
Contest Totals	1,153	100.00%	876	274	3
Precincts Reporting	3 of 3				

**TAX COLLECTOR Coopersburg**

Vote For 1

	TOTAL	VOTE %	Election Day	Mail Votes	Provisional Votes
REP Kristina Bealer	511	75.15%	426	84	1
Write-In: Scattered	11	1.62%	5	6	0
Write-In Totals	11	1.62%	5	6	0
Not Assigned	0	0.00%	0	0	0
<b>Total Votes Cast</b>	<b>522</b>	<b>76.76%</b>	<b>431</b>	<b>90</b>	<b>1</b>
Overvotes	0	0.00%	0	0	0
Undervotes	158	23.24%	95	63	0
Contest Totals	680	100.00%	526	153	1
Precincts Reporting	1 of 1				

Summary Results Report  
MUNICIPAL GENERAL ELECTION

OFFICIAL RESULTS

November 2, 2021

Lehigh County, Pennsylvania

**TAX COLLECTOR Coplay**

Vote For 1

	TOTAL	VOTE %	Election Day	Mail Votes	Provisional Votes
DEM Jeffrey P Deutsch	603	86.64%	453	147	3
Write-In: Scattered	2	0.29%	2	0	0
Write-In Totals	2	0.29%	2	0	0
Not Assigned	0	0.00%	0	0	0
<b>Total Votes Cast</b>	<b>605</b>	<b>86.93%</b>	<b>455</b>	<b>147</b>	<b>3</b>
Overvotes	0	0.00%	0	0	0
Undervotes	91	13.07%	81	10	0
Contest Totals	696	100.00%	536	157	3
Precincts Reporting	2 of 2				

**TAX COLLECTOR Emmaus**

Vote For 1

	TOTAL	VOTE %	Election Day	Mail Votes	Provisional Votes
REP Debra K Gouldy	1,359	49.24%	1,168	189	2
DEM Bernadette Jerry	1,325	48.01%	786	519	20
Write-In: Scattered	3	0.11%	2	0	1
Write-In Totals	3	0.11%	2	0	1
Not Assigned	0	0.00%	0	0	0
<b>Total Votes Cast</b>	<b>2,687</b>	<b>97.36%</b>	<b>1,956</b>	<b>708</b>	<b>23</b>
Overvotes	2	0.07%	1	1	0
Undervotes	71	2.57%	45	23	3
Contest Totals	2,760	100.00%	2,002	732	26
Precincts Reporting	6 of 6				

3 Ballots

Summary Results Report  
MUNICIPAL GENERAL ELECTION

OFFICIAL RESULTS

November 2, 2021

Lehigh County, Pennsylvania

**TAX COLLECTOR Fountain Hill**

Vote For 1

	TOTAL	VOTE %	Election Day	Mail Votes	Provisional Votes
DEM Thomas J Redding Jr	604	77.73%	360	239	5
Write-In: Scattered	12	1.54%	10	2	0
Write-In Totals	12	1.54%	10	2	0
Not Assigned	0	0.00%	0	0	0
<b>Total Votes Cast</b>	<b>616</b>	<b>79.28%</b>	<b>370</b>	<b>241</b>	<b>5</b>
Overvotes	0	0.00%	0	0	0
Undervotes	161	20.72%	143	16	2
Contest Totals	777	100.00%	513	257	7
Precincts Reporting	3 of 3				

**TAX COLLECTOR Macungie**

Vote For 1

	TOTAL	VOTE %	Election Day	Mail Votes	Provisional Votes
DEM Cynthia A Hartzell	622	80.57%	408	208	6
Write-In: Scattered	11	1.42%	11	0	0
Write-In Totals	11	1.42%	11	0	0
Not Assigned	0	0.00%	0	0	0
<b>Total Votes Cast</b>	<b>633</b>	<b>81.99%</b>	<b>419</b>	<b>208</b>	<b>6</b>
Overvotes	0	0.00%	0	0	0
Undervotes	139	18.01%	123	15	1
Contest Totals	772	100.00%	542	223	7
Precincts Reporting	1 of 1				

Summary Results Report  
MUNICIPAL GENERAL ELECTION

OFFICIAL RESULTS

November 2, 2021

Lehigh County, Pennsylvania

**TAX COLLECTOR Slatington**

Vote For 1

	TOTAL	VOTE %	Election Day	Mail Votes	Provisional Votes
REP Gwyneth A Jones	570	82.49%	476	88	6
Write-In: Scattered	7	1.01%	5	2	0
Write-In Totals	7	1.01%	5	2	0
Not Assigned	0	0.00%	0	0	0
<b>Total Votes Cast</b>	<b>577</b>	<b>83.50%</b>	<b>481</b>	<b>90</b>	<b>6</b>
Overvotes	0	0.00%	0	0	0
Undervotes	114	16.50%	70	41	3
Contest Totals	691	100.00%	551	131	9
Precincts Reporting	3 of 3				

**TAX COLLECTOR Heidelberg**

Vote For 1

	TOTAL	VOTE %	Election Day	Mail Votes	Provisional Votes
DAR Nancy Jakum	563	66.63%	445	117	1
Write-In: Scattered	17	2.01%	16	0	1
Write-In Totals	17	2.01%	16	0	1
Not Assigned	0	0.00%	0	0	0
<b>Total Votes Cast</b>	<b>580</b>	<b>68.64%</b>	<b>461</b>	<b>117</b>	<b>2</b>
Overvotes	0	0.00%	0	0	0
Undervotes	265	31.36%	233	32	0
Contest Totals	845	100.00%	694	149	2
Precincts Reporting	1 of 1				

Summary Results Report  
MUNICIPAL GENERAL ELECTION

OFFICIAL RESULTS

November 2, 2021

Lehigh County, Pennsylvania

**TAX COLLECTOR Lower Macungie**

Vote For 1

	TOTAL	VOTE %	Election Day	Mail Votes	Provisional Votes
DAR Lora Walmer	6,828	77.17%	4,304	2,466	58
Write-In: Scattered	100	1.13%	84	16	0
Write-In Totals	100	1.13%	84	16	0
Not Assigned	0	0.00%	0	0	0
<b>Total Votes Cast</b>	<b>6,928</b>	<b>78.30%</b>	<b>4,388</b>	<b>2,482</b>	<b>58</b>
Overvotes	3	0.03%	1	2	0
Undervotes	1,917	21.67%	1,499	389	29
Contest Totals	8,848	100.00%	5,888	2,873	87
Precincts Reporting	10 of 10				

**TAX COLLECTOR Lower Milford**

Vote For 1

	TOTAL	VOTE %	Election Day	Mail Votes	Provisional Votes
REP Jessica Skibicki	1,116	86.31%	838	266	12
Write-In: Scattered	18	1.39%	8	9	1
Write-In Totals	18	1.39%	8	9	1
Not Assigned	0	0.00%	0	0	0
<b>Total Votes Cast</b>	<b>1,134</b>	<b>87.70%</b>	<b>846</b>	<b>275</b>	<b>13</b>
Overvotes	0	0.00%	0	0	0
Undervotes	159	12.30%	94	63	2
Contest Totals	1,293	100.00%	940	338	15
Precincts Reporting	1 of 1				

Summary Results Report  
MUNICIPAL GENERAL ELECTION

OFFICIAL RESULTS

November 2, 2021

Lehigh County, Pennsylvania

**TAX COLLECTOR Lowhill**

Vote For 1

	TOTAL	VOTE %	Election Day	Mail Votes	Provisional Votes
REP Carol A Betz	585	82.51%	481	99	5
Write-In: Scattered	4	0.56%	3	1	0
Write-In Totals	4	0.56%	3	1	0
Not Assigned	0	0.00%	0	0	0
<b>Total Votes Cast</b>	<b>589</b>	<b>83.07%</b>	<b>484</b>	<b>100</b>	<b>5</b>
Overvotes	0	0.00%	0	0	0
Undervotes	120	16.93%	58	60	2
Contest Totals	709	100.00%	542	160	7
Precincts Reporting	1 of 1				

**TAX COLLECTOR Lynn**

Vote For 1

	TOTAL	VOTE %	Election Day	Mail Votes	Provisional Votes
REP Mary Ann Metzger	1,054	85.41%	915	133	6
Write-In: Scattered	14	1.13%	8	5	1
Write-In Totals	14	1.13%	8	5	1
Not Assigned	0	0.00%	0	0	0
<b>Total Votes Cast</b>	<b>1,068</b>	<b>86.55%</b>	<b>923</b>	<b>138</b>	<b>7</b>
Overvotes	0	0.00%	0	0	0
Undervotes	166	13.45%	95	69	2
Contest Totals	1,234	100.00%	1,018	207	9
Precincts Reporting	3 of 3				

Summary Results Report  
MUNICIPAL GENERAL ELECTION

OFFICIAL RESULTS

November 2, 2021

Lehigh County, Pennsylvania

**TAX COLLECTOR North Whitehall**

Vote For 1

	TOTAL	VOTE %	Election Day	Mail Votes	Provisional Votes
REP Donna L Kumernitsky	2,566	59.06%	2,236	326	4
DEM Sarah Finney Miller	1,672	38.48%	885	773	14
Write-In: Scattered	2	0.05%	1	1	0
Write-In Totals	2	0.05%	1	1	0
Not Assigned	0	0.00%	0	0	0
<b>Total Votes Cast</b>	<b>4,240</b>	<b>97.58%</b>	<b>3,122</b>	<b>1,100</b>	<b>18</b>
Overvotes	2	0.05%	2	0	0
Undervotes	103	2.37%	70	32	1
Contest Totals	4,345	100.00%	3,194	1,132	19
Precincts Reporting	6 of 6				

**TAX COLLECTOR Salisbury**

Vote For 1

	TOTAL	VOTE %	Election Day	Mail Votes	Provisional Votes
DAR Tamara Kulik Smarch	2,662	74.96%	1,739	901	22
Write-In: Scattered	42	1.18%	36	6	0
Write-In Totals	42	1.18%	36	6	0
Not Assigned	0	0.00%	0	0	0
<b>Total Votes Cast</b>	<b>2,704</b>	<b>76.15%</b>	<b>1,775</b>	<b>907</b>	<b>22</b>
Overvotes	0	0.00%	0	0	0
Undervotes	847	23.85%	672	171	4
Contest Totals	3,551	100.00%	2,447	1,078	26
Precincts Reporting	8 of 8				

Summary Results Report  
MUNICIPAL GENERAL ELECTION

OFFICIAL RESULTS

November 2, 2021

Lehigh County, Pennsylvania

**TAX COLLECTOR South Whitehall**

Vote For 1

	TOTAL	VOTE %	Election Day	Mail Votes	Provisional Votes
DAR Lynn Anne Kocon	4,670	80.09%	2,734	1,874	62
Write-In: Scattered	64	1.10%	50	14	0
Write-In Totals	64	1.10%	50	14	0
Not Assigned	0	0.00%	0	0	0
<b>Total Votes Cast</b>	<b>4,734</b>	<b>81.19%</b>	<b>2,784</b>	<b>1,888</b>	<b>62</b>
Overvotes	0	0.00%	0	0	0
Undervotes	1,097	18.81%	824	254	19
Contest Totals	5,831	100.00%	3,608	2,142	81
Precincts Reporting	8 of 8				

**TAX COLLECTOR Upper Macungie**

Vote For 1

	TOTAL	VOTE %	Election Day	Mail Votes	Provisional Votes
REP Tracy Hodrick	4,147	71.14%	3,032	1,069	46
Write-In: Scattered	96	1.65%	48	48	0
Write-In Totals	96	1.65%	48	48	0
Not Assigned	0	0.00%	0	0	0
<b>Total Votes Cast</b>	<b>4,243</b>	<b>72.79%</b>	<b>3,080</b>	<b>1,117</b>	<b>46</b>
Overvotes	3	0.05%	2	1	0
Undervotes	1,583	27.16%	732	828	23
Contest Totals	5,829	100.00%	3,814	1,946	69
Precincts Reporting	8 of 8				

Summary Results Report  
MUNICIPAL GENERAL ELECTION

OFFICIAL RESULTS

November 2, 2021

Lehigh County, Pennsylvania

**TAX COLLECTOR Upper Milford**

Vote For 1

	TOTAL	VOTE %	Election Day	Mail Votes	Provisional Votes
DAR Deborah Seibert Schevets	1,830	74.51%	1,106	703	21
Write-In: Scattered	32	1.30%	30	2	0
Write-In Totals	32	1.30%	30	2	0
Not Assigned	0	0.00%	0	0	0
<b>Total Votes Cast</b>	<b>1,862</b>	<b>75.81%</b>	<b>1,136</b>	<b>705</b>	<b>21</b>
Overvotes	0	0.00%	0	0	0
Undervotes	594	24.19%	481	109	4
Contest Totals	2,456	100.00%	1,617	814	25
Precincts Reporting	2 of 2				

**TAX COLLECTOR Upper Saucon**

Vote For 1

	TOTAL	VOTE %	Election Day	Mail Votes	Provisional Votes
DAR Deborah Herstine	4,186	81.39%	2,670	1,463	53
Write-In: Scattered	60	1.17%	53	7	0
Write-In Totals	60	1.17%	53	7	0
Not Assigned	0	0.00%	0	0	0
<b>Total Votes Cast</b>	<b>4,246</b>	<b>82.56%</b>	<b>2,723</b>	<b>1,470</b>	<b>53</b>
Overvotes	3	0.06%	1	2	0
Undervotes	894	17.38%	721	165	8
Contest Totals	5,143	100.00%	3,445	1,637	61
Precincts Reporting	6 of 6				

Summary Results Report  
MUNICIPAL GENERAL ELECTION

OFFICIAL RESULTS

November 2, 2021

Lehigh County, Pennsylvania

**TAX COLLECTOR Washington**

Vote For 1

	TOTAL	VOTE %	Election Day	Mail Votes	Provisional Votes
DAR Sally A Mantz	1,374	87.13%	1,117	254	3
Write-In: Scattered	20	1.27%	19	1	0
Write-In Totals	20	1.27%	19	1	0
Not Assigned	0	0.00%	0	0	0
<b>Total Votes Cast</b>	<b>1,394</b>	<b>88.40%</b>	<b>1,136</b>	<b>255</b>	<b>3</b>
Overvotes	0	0.00%	0	0	0
Undervotes	183	11.60%	150	33	0
Contest Totals	1,577	100.00%	1,286	288	3
Precincts Reporting	3 of 3				

**TAX COLLECTOR Weisenberg**

Vote For 1

	TOTAL	VOTE %	Election Day	Mail Votes	Provisional Votes
REP Jeffrey M Strauss	1,335	84.82%	1,078	244	13
Write-In: Scattered	7	0.44%	4	3	0
Write-In Totals	7	0.44%	4	3	0
Not Assigned	0	0.00%	0	0	0
<b>Total Votes Cast</b>	<b>1,342</b>	<b>85.26%</b>	<b>1,082</b>	<b>247</b>	<b>13</b>
Overvotes	0	0.00%	0	0	0
Undervotes	232	14.74%	114	113	5
Contest Totals	1,574	100.00%	1,196	360	18
Precincts Reporting	1 of 1				

Summary Results Report  
MUNICIPAL GENERAL ELECTION

OFFICIAL RESULTS

November 2, 2021

Lehigh County, Pennsylvania

**TAX COLLECTOR Whitehall**

Vote For 1

	TOTAL	VOTE %	Election Day	Mail Votes	Provisional Votes
DEM Tina Jo Koren	3,555	65.94%	2,159	1,359	37
Write-In: Scattered	117	2.17%	103	14	0
Write-In Totals	117	2.17%	103	14	0
Not Assigned	0	0.00%	0	0	0
<b>Total Votes Cast</b>	<b>3,672</b>	<b>68.11%</b>	<b>2,262</b>	<b>1,373</b>	<b>37</b>
Overvotes	2	0.04%	0	2	0
Undervotes	1,717	31.85%	1,453	256	8
Contest Totals	5,391	100.00%	3,715	1,631	45
Precincts Reporting	12 of 12				

**AUDITOR Heidelberg**

Vote For 1

	TOTAL	VOTE %	Election Day	Mail Votes	Provisional Votes
Write-In: Scattered	42	4.97%	39	2	1
Write-In: Sidney German	3	0.36%	3	0	0
Write-In Totals	45	5.33%	42	2	1
Not Assigned	0	0.00%	0	0	0
<b>Total Votes Cast</b>	<b>45</b>	<b>5.33%</b>	<b>42</b>	<b>2</b>	<b>1</b>
Overvotes	0	0.00%	0	0	0
Undervotes	800	94.67%	652	147	1
Contest Totals	845	100.00%	694	149	2
Precincts Reporting	1 of 1				

0 Ballots

Summary Results Report  
MUNICIPAL GENERAL ELECTION

OFFICIAL RESULTS

November 2, 2021

Lehigh County, Pennsylvania

**AUDITOR 6YR Lower Milford**

Vote For 1

	TOTAL	VOTE %	Election Day	Mail Votes	Provisional Votes
REP Paul Shellaway	807	62.41%	698	100	9
DEM Ronald A Tomes	449	34.73%	213	230	6
Write-In: Scattered	3	0.23%	2	1	0
Write-In Totals	3	0.23%	2	1	0
Not Assigned	0	0.00%	0	0	0
<b>Total Votes Cast</b>	<b>1,259</b>	<b>97.37%</b>	<b>913</b>	<b>331</b>	<b>15</b>
Overvotes	0	0.00%	0	0	0
Undervotes	34	2.63%	27	7	0
Contest Totals	1,293	100.00%	940	338	15
Precincts Reporting	1 of 1				

**AUDITOR 2YR Lower Milford**

Vote For 1

	TOTAL	VOTE %	Election Day	Mail Votes	Provisional Votes
LIB Coby J Rush	812	62.80%	596	206	10
Write-In: Scattered	38	2.94%	20	17	1
Write-In Totals	38	2.94%	20	17	1
Not Assigned	0	0.00%	0	0	0
<b>Total Votes Cast</b>	<b>850</b>	<b>65.74%</b>	<b>616</b>	<b>223</b>	<b>11</b>
Overvotes	0	0.00%	0	0	0
Undervotes	443	34.26%	324	115	4
Contest Totals	1,293	100.00%	940	338	15
Precincts Reporting	1 of 1				

Summary Results Report  
MUNICIPAL GENERAL ELECTION

OFFICIAL RESULTS

November 2, 2021

Lehigh County, Pennsylvania

**AUDITOR Lowhill**

Vote For 1

	TOTAL	VOTE %	Election Day	Mail Votes	Provisional Votes
LIB Joann Cannon	416	58.67%	330	83	3
Write-In: Scattered	5	0.71%	2	3	0
Write-In Totals	5	0.71%	2	3	0
Not Assigned	0	0.00%	0	0	0
<b>Total Votes Cast</b>	<b>421</b>	<b>59.38%</b>	<b>332</b>	<b>86</b>	<b>3</b>
Overvotes	0	0.00%	0	0	0
Undervotes	288	40.62%	210	74	4
Contest Totals	709	100.00%	542	160	7
Precincts Reporting	1 of 1				

**AUDITOR Lynn**

Vote For 1

	TOTAL	VOTE %	Election Day	Mail Votes	Provisional Votes
Write-In: Scattered	37	3.00%	34	3	0
Write-In: Fritz Najarian	2	0.16%	2	0	0
Write-In: Sheila Hall-Dierks <b>Winner</b>	2	0.16%	2	0	0
Write-In: Kermit Delong Jr	2	0.16%	2	0	0
Write-In: Paula Crashley	2	0.16%	2	0	0
Write-In: Merideth Prange	2	0.16%	1	1	0
Write-In Totals	47	3.81%	43	4	0
Not Assigned	0	0.00%	0	0	0
<b>Total Votes Cast</b>	<b>47</b>	<b>3.81%</b>	<b>43</b>	<b>4</b>	<b>0</b>
Overvotes	0	0.00%	0	0	0
Undervotes	1,187	96.19%	975	203	9
Contest Totals	1,234	100.00%	1,018	207	9
Precincts Reporting	3 of 3				

0 Ballots

Summary Results Report  
MUNICIPAL GENERAL ELECTION

OFFICIAL RESULTS

November 2, 2021

Lehigh County, Pennsylvania

**AUDITOR North Whitehall**

Vote For 1

	TOTAL	VOTE %	Election Day	Mail Votes	Provisional Votes
LIB Lynn M Clark	2,964	68.22%	2,160	794	10
Write-In: Scattered	49	1.13%	41	7	1
Write-In Totals	49	1.13%	41	7	1
Not Assigned	0	0.00%	0	0	0
<b>Total Votes Cast</b>	<b>3,013</b>	<b>69.34%</b>	<b>2,201</b>	<b>801</b>	<b>11</b>
Overvotes	0	0.00%	0	0	0
Undervotes	1,332	30.66%	993	331	8
Contest Totals	4,345	100.00%	3,194	1,132	19
Precincts Reporting	6 of 6				

**AUDITOR Upper Macungie**

Vote For 1

	TOTAL	VOTE %	Election Day	Mail Votes	Provisional Votes
REP Jeffrey W Grim	4,074	69.89%	3,004	1,026	44
Write-In: Scattered	85	1.46%	44	41	0
Write-In Totals	85	1.46%	44	41	0
Not Assigned	0	0.00%	0	0	0
<b>Total Votes Cast</b>	<b>4,159</b>	<b>71.35%</b>	<b>3,048</b>	<b>1,067</b>	<b>44</b>
Overvotes	0	0.00%	0	0	0
Undervotes	1,670	28.65%	766	879	25
Contest Totals	5,829	100.00%	3,814	1,946	69
Precincts Reporting	8 of 8				

Summary Results Report  
MUNICIPAL GENERAL ELECTION

OFFICIAL RESULTS

November 2, 2021

Lehigh County, Pennsylvania

**AUDITOR Upper Milford**

Vote For 1

	TOTAL	VOTE %	Election Day	Mail Votes	Provisional Votes
Write-In: Scattered	88	3.58%	67	20	1
Write-In: Dan DeLong	16	0.65%	16	0	0
Write-In Totals	106	4.32%	83	20	3
Not Assigned	2	0.08%	0	0	2
<b>Total Votes Cast</b>	<b>106</b>	<b>4.32%</b>	<b>83</b>	<b>20</b>	<b>3</b>
Overvotes	0	0.00%	0	0	0
Undervotes	2,350	95.68%	1,534	794	22
Contest Totals	2,456	100.00%	1,617	814	25
Precincts Reporting	2 of 2				

5 Ballots

**AUDITOR Upper Saucon**

Vote For 1

	TOTAL	VOTE %	Election Day	Mail Votes	Provisional Votes
LIB Eric J Hagan	3,443	66.95%	2,305	1,099	39
Write-In: Scattered	66	1.28%	43	22	1
Write-In Totals	66	1.28%	43	22	1
Not Assigned	0	0.00%	0	0	0
<b>Total Votes Cast</b>	<b>3,509</b>	<b>68.23%</b>	<b>2,348</b>	<b>1,121</b>	<b>40</b>
Overvotes	1	0.02%	0	1	0
Undervotes	1,633	31.75%	1,097	515	21
Contest Totals	5,143	100.00%	3,445	1,637	61
Precincts Reporting	6 of 6				

Summary Results Report  
MUNICIPAL GENERAL ELECTION

OFFICIAL RESULTS

November 2, 2021

Lehigh County, Pennsylvania

**AUDITOR Washington**

Vote For 1

	TOTAL	VOTE %	Election Day	Mail Votes	Provisional Votes
Write-In: Scattered	65	4.12%	56	9	0
Write-In: Larry Reitz	18	1.14%	13	5	0
Write-In Totals	83	5.26%	69	14	0
Not Assigned	0	0.00%	0	0	0
<b>Total Votes Cast</b>	<b>83</b>	<b>5.26%</b>	<b>69</b>	<b>14</b>	<b>0</b>
Overvotes	0	0.00%	0	0	0
Undervotes	1,494	94.74%	1,217	274	3
Contest Totals	1,577	100.00%	1,286	288	3
Precincts Reporting	3 of 3				

**AUDITOR Weisenberg**

Vote For 1

	TOTAL	VOTE %	Election Day	Mail Votes	Provisional Votes
REP Sundra M Sherwin	1,231	78.21%	1,023	196	12
Write-In: Scattered	18	1.14%	10	8	0
Write-In Totals	18	1.14%	10	8	0
Not Assigned	0	0.00%	0	0	0
<b>Total Votes Cast</b>	<b>1,249</b>	<b>79.35%</b>	<b>1,033</b>	<b>204</b>	<b>12</b>
Overvotes	0	0.00%	0	0	0
Undervotes	325	20.65%	163	156	6
Contest Totals	1,574	100.00%	1,196	360	18
Precincts Reporting	1 of 1				

Summary Results Report  
MUNICIPAL GENERAL ELECTION

OFFICIAL RESULTS

November 2, 2021

Lehigh County, Pennsylvania

**CONSTABLE Allentown 1st Ward**

Vote For 1

	TOTAL	VOTE %	Election Day	Mail Votes	Provisional Votes
Write-In: Scattered	5	4.35%	4	1	0
Write-In: Yamilett Gomez	1	0.87%	1	0	0
Write-In: Nyasia Gomaz	1	0.87%	1	0	0
Write-In Totals	7	6.09%	6	1	0
Not Assigned	0	0.00%	0	0	0
<b>Total Votes Cast</b>	<b>7</b>	<b>6.09%</b>	<b>6</b>	<b>1</b>	<b>0</b>
Overvotes	0	0.00%	0	0	0
Undervotes	108	93.91%	98	10	0
Contest Totals	115	100.00%	104	11	0
Precincts Reporting	1 of 1				

UNOFFICIAL

2 Ballots

**CONSTABLE Allentown 2nd Ward**

Vote For 1

	TOTAL	VOTE %	Election Day	Mail Votes	Provisional Votes
Write-In: Scattered	2	1.55%	1	1	0
Write-In: Paxton Murphy	1	0.78%	0	1	0
Write-In Totals	3	2.33%	1	2	0
Not Assigned	0	0.00%	0	0	0
<b>Total Votes Cast</b>	<b>3</b>	<b>2.33%</b>	<b>1</b>	<b>2</b>	<b>0</b>
Overvotes	0	0.00%	0	0	0
Undervotes	126	97.67%	90	34	2
Contest Totals	129	100.00%	91	36	2
Precincts Reporting	1 of 1				

UNOFFICIAL

1 Ballot

Summary Results Report  
MUNICIPAL GENERAL ELECTION

OFFICIAL RESULTS

November 2, 2021

Lehigh County, Pennsylvania

**CONSTABLE Allentown 3rd Ward**

Vote For 1

	TOTAL	VOTE %	Election Day	Mail Votes	Provisional Votes
DEM Eric N Perry II	136	76.84%	95	40	1
Write-In: Scattered	5	2.82%	4	1	0
Write-In Totals	5	2.82%	4	1	0
Not Assigned	0	0.00%	0	0	0
<b>Total Votes Cast</b>	<b>141</b>	<b>79.66%</b>	<b>99</b>	<b>41</b>	<b>1</b>
Overvotes	0	0.00%	0	0	0
Undervotes	36	20.34%	24	6	6
Contest Totals	177	100.00%	123	47	7
Precincts Reporting	1 of 1				

0 Ballots

**CONSTABLE Allentown 4th Ward**

Vote For 1

	TOTAL	VOTE %	Election Day	Mail Votes	Provisional Votes
Write-In: Samuel Negrón	10	10.64%	10	0	0
Write-In: Scattered	9	9.57%	8	1	0
Write-In: Jonathan Pratt	2	2.13%	2	0	0
Write-In Totals	21	22.34%	20	1	0
Not Assigned	0	0.00%	0	0	0
<b>Total Votes Cast</b>	<b>21</b>	<b>22.34%</b>	<b>20</b>	<b>1</b>	<b>0</b>
Overvotes	0	0.00%	0	0	0
Undervotes	73	77.66%	56	13	4
Contest Totals	94	100.00%	76	14	4
Precincts Reporting	1 of 1				

0 Ballots

Summary Results Report  
MUNICIPAL GENERAL ELECTION

OFFICIAL RESULTS

November 2, 2021

Lehigh County, Pennsylvania

**CONSTABLE Allentown 5th Ward**

Vote For 1

	TOTAL	VOTE %	Election Day	Mail Votes	Provisional Votes
Write-In: Samuel Negrón	16	14.81%	16	0	0
Write-In: Scattered	4	3.70%	3	1	0
Write-In: Patrick Palmer	1	0.93%	1	0	0
Write-In: William K Malkames	1	0.93%	0	1	0
Write-In Totals	22	20.37%	20	2	0
Not Assigned	0	0.00%	0	0	0
<b>Total Votes Cast</b>	<b>22</b>	<b>20.37%</b>	<b>20</b>	<b>2</b>	<b>0</b>
Overvotes	0	0.00%	0	0	0
Undervotes	86	79.63%	55	30	1
Contest Totals	108	100.00%	75	32	1
Precincts Reporting	1 of 1				

**CONSTABLE Allentown 6th Ward**

Vote For 1

	TOTAL	VOTE %	Election Day	Mail Votes	Provisional Votes
Write-In: Scattered	15	8.11%	8	7	0
Write-In: Stevie Jones	1	0.54%	0	1	0
Write-In: James Spang	1	0.54%	1	0	0
Write-In: Alex Khoury	1	0.54%	1	0	0
Write-In: Mark Richman	1	0.54%	1	0	0
Write-In: Sandy Castro-Phillips	1	0.54%	1	0	0
Write-In: John Mancos	1	0.54%	0	1	0
Write-In Totals	21	11.35%	12	9	0
Not Assigned	0	0.00%	0	0	0
<b>Total Votes Cast</b>	<b>21</b>	<b>11.35%</b>	<b>12</b>	<b>9</b>	<b>0</b>
Overvotes	0	0.00%	0	0	0
Undervotes	164	88.65%	123	34	7
Contest Totals	185	100.00%	135	43	7
Precincts Reporting	2 of 2				

UNOFFICIAL

3 Ballots

Summary Results Report  
MUNICIPAL GENERAL ELECTION

OFFICIAL RESULTS

November 2, 2021

Lehigh County, Pennsylvania

**CONSTABLE Allentown 7th Ward**

Vote For 1

	TOTAL	VOTE %	Election Day	Mail Votes	Provisional Votes
Write-In: Scattered	18	10.47%	11	7	0
Write-In: Arthur L Benson	2	1.16%	2	0	0
Write-In Totals	20	11.63%	13	7	0
Not Assigned	0	0.00%	0	0	0
<b>Total Votes Cast</b>	<b>20</b>	<b>11.63%</b>	<b>13</b>	<b>7</b>	<b>0</b>
Overvotes	0	0.00%	0	0	0
Undervotes	152	88.37%	106	46	0
Contest Totals	172	100.00%	119	53	0
Precincts Reporting	1 of 1				

UNOFFICIAL

1 Ballot

**CONSTABLE Allentown 8th Ward**

Vote For 1

	TOTAL	VOTE %	Election Day	Mail Votes	Provisional Votes
DEM Carlos R Bernardi	779	71.73%	518	254	7
Write-In: Scattered	28	2.58%	23	5	0
Write-In Totals	28	2.58%	23	5	0
Not Assigned	0	0.00%	0	0	0
<b>Total Votes Cast</b>	<b>807</b>	<b>74.31%</b>	<b>541</b>	<b>259</b>	<b>7</b>
Overvotes	1	0.09%	1	0	0
Undervotes	278	25.60%	228	43	7
Contest Totals	1,086	100.00%	770	302	14
Precincts Reporting	7 of 7				

Summary Results Report  
MUNICIPAL GENERAL ELECTION

OFFICIAL RESULTS

November 2, 2021

Lehigh County, Pennsylvania

**CONSTABLE Allentown 9th Ward**

Vote For 1

	TOTAL	VOTE %	Election Day	Mail Votes	Provisional Votes
Write-In: Scattered	5	4.46%	4	1	0
Write-In: Kevin Green	1	0.89%	1	0	0
Write-In: Tim Ramos	1	0.89%	1	0	0
Write-In: C. Watts	1	0.89%	0	1	0
Write-In: Patrick M Brouwe	1	0.89%	0	1	0
Write-In: Adalberto Torres	1	0.89%	0	0	1
Write-In: James Spang <b>Winner</b>	1	0.89%	1	0	0
Write-In Totals	11	9.82%	7	3	1
Not Assigned	0	0.00%	0	0	0
<b>Total Votes Cast</b>	<b>11</b>	<b>9.82%</b>	<b>7</b>	<b>3</b>	<b>1</b>
Overvotes	0	0.00%	0	0	0
Undervotes	101	90.18%	81	20	0
Contest Totals	112	100.00%	88	23	1
Precincts Reporting	1 of 1				

0 Ballots

**CONSTABLE Allentown 10th Ward**

Vote For 1

	TOTAL	VOTE %	Election Day	Mail Votes	Provisional Votes
DEM Stevie K Draklan	290	76.52%	234	54	2
Write-In: Scattered	17	4.49%	16	1	0
Write-In Totals	17	4.49%	16	1	0
Not Assigned	0	0.00%	0	0	0
<b>Total Votes Cast</b>	<b>307</b>	<b>81.00%</b>	<b>250</b>	<b>55</b>	<b>2</b>
Overvotes	0	0.00%	0	0	0
Undervotes	72	19.00%	66	6	0
Contest Totals	379	100.00%	316	61	2
Precincts Reporting	3 of 3				

Summary Results Report  
MUNICIPAL GENERAL ELECTION

OFFICIAL RESULTS

November 2, 2021

Lehigh County, Pennsylvania

**CONSTABLE Allentown 11th Ward**

Vote For 1

	TOTAL	VOTE %	Election Day	Mail Votes	Provisional Votes
LIB Douglas G Kunkle	1,021	59.46%	726	286	9
Write-In: Scattered	44	2.56%	29	15	0
Write-In Totals	44	2.56%	29	15	0
Not Assigned	0	0.00%	0	0	0
<b>Total Votes Cast</b>	<b>1,065</b>	<b>62.03%</b>	<b>755</b>	<b>301</b>	<b>9</b>
Overvotes	0	0.00%	0	0	0
Undervotes	652	37.97%	489	159	4
Contest Totals	1,717	100.00%	1,244	460	13
Precincts Reporting	7 of 7				

**CONSTABLE Allentown 12th Ward**

Vote For 1

	TOTAL	VOTE %	Election Day	Mail Votes	Provisional Votes
Write-In: Scattered	66	5.88%	40	26	0
Write-In: Nick Douglas	30	2.67%	30	0	0
Write-In Totals	96	8.55%	70	26	0
Not Assigned	0	0.00%	0	0	0
<b>Total Votes Cast</b>	<b>96</b>	<b>8.55%</b>	<b>70</b>	<b>26</b>	<b>0</b>
Overvotes	0	0.00%	0	0	0
Undervotes	1,027	91.45%	670	348	9
Contest Totals	1,123	100.00%	740	374	9
Precincts Reporting	5 of 5				

Summary Results Report  
MUNICIPAL GENERAL ELECTION

OFFICIAL RESULTS

November 2, 2021

Lehigh County, Pennsylvania

**CONSTABLE Allentown 14th Ward**

Vote For 1

	TOTAL	VOTE %	Election Day	Mail Votes	Provisional Votes
DEM Shawn A Hernandez	409	73.69%	283	125	1
Write-In: Scattered	7	1.26%	6	1	0
Write-In Totals	7	1.26%	6	1	0
Not Assigned	0	0.00%	0	0	0
<b>Total Votes Cast</b>	<b>416</b>	<b>74.96%</b>	<b>289</b>	<b>126</b>	<b>1</b>
Overvotes	2	0.36%	0	2	0
Undervotes	137	24.68%	123	13	1
Contest Totals	555	100.00%	412	141	2
Precincts Reporting	2 of 2				

**CONSTABLE Allentown 13th Ward**

Vote For 1

	TOTAL	VOTE %	Election Day	Mail Votes	Provisional Votes
Write-In: Scattered	50	7.19%	41	9	0
Write-In: Andrew Hartman	2	0.29%	2	0	0
Write-In: Jose Fremonde	2	0.29%	2	0	0
Write-In: George Crabtree	2	0.29%	0	2	0
Write-In: Ronald Simmon	2	0.29%	2	0	0
Write-In: Edward Hartman	2	0.29%	2	0	0
Write-In Totals	60	8.63%	49	11	0
Not Assigned	0	0.00%	0	0	0
<b>Total Votes Cast</b>	<b>60</b>	<b>8.63%</b>	<b>49</b>	<b>11</b>	<b>0</b>
Overvotes	0	0.00%	0	0	0
Undervotes	635	91.37%	472	152	11
Contest Totals	695	100.00%	521	163	11
Precincts Reporting	4 of 4				

UNOFFICIAL

2 Ballots

Summary Results Report  
MUNICIPAL GENERAL ELECTION

OFFICIAL RESULTS

November 2, 2021

Lehigh County, Pennsylvania

**CONSTABLE Allentown 15th Ward**

Vote For 1

	TOTAL	VOTE %	Election Day	Mail Votes	Provisional Votes
DEM Ali Nastah	755	66.81%	474	275	6
Write-In: Scattered	9	0.80%	8	1	0
Write-In Totals	9	0.80%	8	1	0
Not Assigned	0	0.00%	0	0	0
<b>Total Votes Cast</b>	<b>764</b>	<b>67.61%</b>	<b>482</b>	<b>276</b>	<b>6</b>
Overvotes	2	0.18%	0	2	0
Undervotes	364	32.21%	300	63	1
Contest Totals	1,130	100.00%	782	341	7
Precincts Reporting	4 of 4				

**CONSTABLE Allentown 16th Ward**

Vote For 1

	TOTAL	VOTE %	Election Day	Mail Votes	Provisional Votes
DEM Steven A Wiggs	440	69.18%	248	185	7
Write-In: Scattered	5	0.79%	4	1	0
Write-In Totals	5	0.79%	4	1	0
Not Assigned	0	0.00%	0	0	0
<b>Total Votes Cast</b>	<b>445</b>	<b>69.97%</b>	<b>252</b>	<b>186</b>	<b>7</b>
Overvotes	0	0.00%	0	0	0
Undervotes	191	30.03%	162	27	2
Contest Totals	636	100.00%	414	213	9
Precincts Reporting	2 of 2				

Summary Results Report  
MUNICIPAL GENERAL ELECTION

OFFICIAL RESULTS

November 2, 2021

Lehigh County, Pennsylvania

**CONSTABLE Allentown 17th Ward**

Vote For 1

	TOTAL	VOTE %	Election Day	Mail Votes	Provisional Votes
LIB Miguel Santiago	1,233	57.97%	732	481	20
Write-In: Scattered	20	0.94%	11	9	0
Write-In Totals	20	0.94%	11	9	0
Not Assigned	0	0.00%	0	0	0
<b>Total Votes Cast</b>	<b>1,253</b>	<b>58.91%</b>	<b>743</b>	<b>490</b>	<b>20</b>
Overvotes	1	0.05%	0	1	0
Undervotes	873	41.04%	529	336	8
Contest Totals	2,127	100.00%	1,272	827	28
Precincts Reporting	5 of 5				

**CONSTABLE Allentown 18th Ward**

Vote For 1

	TOTAL	VOTE %	Election Day	Mail Votes	Provisional Votes
Write-In: Scattered	14	1.69%	9	5	0
Write-In: Neal Jones	1	0.12%	1	0	0
Write-In: Ryan Koons	1	0.12%	1	0	0
Write-In: Robert McNabb	1	0.12%	1	0	0
Write-In: Serlilio Melina	1	0.12%	1	0	0
Write-In: Matthew Hopkins	1	0.12%	1	0	0
Write-In: Kathleen Morgan	1	0.12%	1	0	0
Write-In: Stephanie Pedregon	1	0.12%	1	0	0
Write-In: James Funk	1	0.12%	0	1	0
Write-In Totals	22	2.66%	16	6	0
Not Assigned	0	0.00%	0	0	0
<b>Total Votes Cast</b>	<b>22</b>	<b>2.66%</b>	<b>16</b>	<b>6</b>	<b>0</b>
Overvotes	0	0.00%	0	0	0
Undervotes	804	97.34%	557	240	7
Contest Totals	826	100.00%	573	246	7
Precincts Reporting	3 of 3				

UNOFFICIAL

3 Ballots

Summary Results Report  
MUNICIPAL GENERAL ELECTION

OFFICIAL RESULTS

November 2, 2021

Lehigh County, Pennsylvania

CONSTABLE Allentown 19th Ward

Vote For 1

	TOTAL	VOTE %	Election Day	Mail Votes	Provisional Votes
DEM Dennis C Huber	1,110	69.07%	643	453	14
Write-In: Scattered	24	1.49%	20	4	0
Write-In Totals	24	1.49%	20	4	0
Not Assigned	0	0.00%	0	0	0
<b>Total Votes Cast</b>	<b>1,134</b>	<b>70.57%</b>	<b>663</b>	<b>457</b>	<b>14</b>
Overvotes	0	0.00%	0	0	0
Undervotes	473	29.43%	382	85	6
Contest Totals	1,607	100.00%	1,045	542	20
Precincts Reporting	7 of 7				

Summary Results Report  
MUNICIPAL GENERAL ELECTION

OFFICIAL RESULTS

November 2, 2021

Lehigh County, Pennsylvania

**CONSTABLE Bethlehem 10th Ward**

Vote For 1

	TOTAL	VOTE %	Election Day	Mail Votes	Provisional Votes
Write-In: Scattered	17	5.21%	8	9	0
Write-In: Kevin Spano	1	0.31%	1	0	0
Write-In: Fabian Martinez	1	0.31%	1	0	0
Write-In: Victor Arocho	1	0.31%	1	0	0
Write-In: Steven Bask	1	0.31%	1	0	0
Write-In: John James	1	0.31%	1	0	0
Write-In: Sullivan Tucker	1	0.31%	1	0	0
Write-In: Ryan Collins	1	0.31%	1	0	0
Write-In: Charles Burgerman	1	0.31%	1	0	0
Write-In: Richard Stine	1	0.31%	1	0	0
Write-In: John Marquette	1	0.31%	0	1	0
Write-In: Tony Rivera	1	0.31%	0	1	0
Write-In Totals	28	8.59%	17	11	0
Not Assigned	0	0.00%	0	0	0
<b>Total Votes Cast</b>	<b>28</b>	<b>8.59%</b>	<b>17</b>	<b>11</b>	<b>0</b>
Overvotes	0	0.00%	0	0	0
Undervotes	298	91.41%	193	102	3
Contest Totals	326	100.00%	210	113	3
Precincts Reporting	1 of 1				

UNOFFICIAL

2 Ballots

Summary Results Report  
MUNICIPAL GENERAL ELECTION

OFFICIAL RESULTS

November 2, 2021

Lehigh County, Pennsylvania

**CONSTABLE Bethlehem 11th Ward**

Vote For 1

	TOTAL	VOTE %	Election Day	Mail Votes	Provisional Votes
Write-In: Scattered	14	6.76%	13	1	0
Write-In: Bryan Bokan	2	0.97%	1	1	0
Write-In Totals	16	7.73%	14	2	0
Not Assigned	0	0.00%	0	0	0
<b>Total Votes Cast</b>	<b>16</b>	<b>7.73%</b>	<b>14</b>	<b>2</b>	<b>0</b>
Overvotes	0	0.00%	0	0	0
Undervotes	191	92.27%	154	35	2
Contest Totals	207	100.00%	168	37	2
Precincts Reporting	1 of 1				

UNOFFICIAL

2 Ballots

**CONSTABLE Bethlehem 12th Ward**

Vote For 1

	TOTAL	VOTE %	Election Day	Mail Votes	Provisional Votes
REP Michael A Daniels	293	49.49%	239	51	3
Write-In: Scattered	18	3.04%	15	3	0
Write-In Totals	18	3.04%	15	3	0
Not Assigned	0	0.00%	0	0	0
<b>Total Votes Cast</b>	<b>311</b>	<b>52.53%</b>	<b>254</b>	<b>54</b>	<b>3</b>
Overvotes	0	0.00%	0	0	0
Undervotes	281	47.47%	176	101	4
Contest Totals	592	100.00%	430	155	7
Precincts Reporting	2 of 2				

Summary Results Report  
MUNICIPAL GENERAL ELECTION

OFFICIAL RESULTS

November 2, 2021

Lehigh County, Pennsylvania

**CONSTABLE Bethlehem 13th Ward**

Vote For 1

	TOTAL	VOTE %	Election Day	Mail Votes	Provisional Votes
DEM Shawn R Hoffert	2,066	69.87%	1,237	812	17
Write-In: Scattered	48	1.62%	42	6	0
Write-In Totals	48	1.62%	42	6	0
Not Assigned	0	0.00%	0	0	0
<b>Total Votes Cast</b>	<b>2,114</b>	<b>71.49%</b>	<b>1,279</b>	<b>818</b>	<b>17</b>
Overvotes	2	0.07%	0	2	0
Undervotes	841	28.44%	712	125	4
Contest Totals	2,957	100.00%	1,991	945	21
Precincts Reporting	8 of 8				

**CONSTABLE Alburdis**

Vote For 1

	TOTAL	VOTE %	Election Day	Mail Votes	Provisional Votes
DEM Jason Forte	326	67.63%	244	75	7
Write-In: Scattered	12	2.49%	11	1	0
Write-In Totals	12	2.49%	11	1	0
Not Assigned	0	0.00%	0	0	0
<b>Total Votes Cast</b>	<b>338</b>	<b>70.12%</b>	<b>255</b>	<b>76</b>	<b>7</b>
Overvotes	0	0.00%	0	0	0
Undervotes	144	29.88%	134	9	1
Contest Totals	482	100.00%	389	85	8
Precincts Reporting	1 of 1				

Summary Results Report  
MUNICIPAL GENERAL ELECTION

OFFICIAL RESULTS

November 2, 2021

Lehigh County, Pennsylvania

**CONSTABLE Catasauqua**

Vote For 1

	TOTAL	VOTE %	Election Day	Mail Votes	Provisional Votes
Write-In: Scattered	62	5.38%	59	3	0
Write-In: Edwin Gonzalez	2	0.17%	2	0	0
Write-In: Joshua Lederman	2	0.17%	2	0	0
Write-In: Lee Levine	2	0.17%	2	0	0
Write-In: Xavier Fryslin	2	0.17%	2	0	0
Write-In: Tim Flynn	2	0.17%	2	0	0
Write-In: Katelyn Fallon	2	0.17%	2	0	0
Write-In Totals	74	6.42%	71	3	0
Not Assigned	0	0.00%	0	0	0
<b>Total Votes Cast</b>	<b>74</b>	<b>6.42%</b>	<b>71</b>	<b>3</b>	<b>0</b>
Overvotes	0	0.00%	0	0	0
Undervotes	1,079	93.58%	805	271	3
Contest Totals	1,153	100.00%	876	274	3
Precincts Reporting	3 of 3				

UNOFFICIAL

8 Ballots

**CONSTABLE Coopersburg**

Vote For 1

	TOTAL	VOTE %	Election Day	Mail Votes	Provisional Votes
REP Michael J Zweifel	504	74.12%	416	87	1
Write-In: Scattered	8	1.18%	2	6	0
Write-In Totals	8	1.18%	2	6	0
Not Assigned	0	0.00%	0	0	0
<b>Total Votes Cast</b>	<b>512</b>	<b>75.29%</b>	<b>418</b>	<b>93</b>	<b>1</b>
Overvotes	0	0.00%	0	0	0
Undervotes	168	24.71%	108	60	0
Contest Totals	680	100.00%	526	153	1
Precincts Reporting	1 of 1				

Summary Results Report  
MUNICIPAL GENERAL ELECTION

OFFICIAL RESULTS

November 2, 2021

Lehigh County, Pennsylvania

**CONSTABLE Coplay**

Vote For 1

	TOTAL	VOTE %	Election Day	Mail Votes	Provisional Votes
DEM Joseph D Roth	503	72.27%	367	134	2
Write-In: Scattered	8	1.15%	8	0	0
Write-In Totals	8	1.15%	8	0	0
Not Assigned	0	0.00%	0	0	0
<b>Total Votes Cast</b>	<b>511</b>	<b>73.42%</b>	<b>375</b>	<b>134</b>	<b>2</b>
Overvotes	0	0.00%	0	0	0
Undervotes	185	26.58%	161	23	1
Contest Totals	696	100.00%	536	157	3
Precincts Reporting	2 of 2				

**CONSTABLE Emmaus**

Vote For 1

	TOTAL	VOTE %	Election Day	Mail Votes	Provisional Votes
REP Vickie Gruver	1,831	66.34%	1,465	354	12
Write-In: Scattered	54	1.96%	27	26	1
Write-In Totals	54	1.96%	27	26	1
Not Assigned	0	0.00%	0	0	0
<b>Total Votes Cast</b>	<b>1,885</b>	<b>68.30%</b>	<b>1,492</b>	<b>380</b>	<b>13</b>
Overvotes	0	0.00%	0	0	0
Undervotes	875	31.70%	510	352	13
Contest Totals	2,760	100.00%	2,002	732	26
Precincts Reporting	6 of 6				

Summary Results Report  
MUNICIPAL GENERAL ELECTION

OFFICIAL RESULTS

November 2, 2021

Lehigh County, Pennsylvania

**CONSTABLE Fountain Hill**

Vote For 1

	TOTAL	VOTE %	Election Day	Mail Votes	Provisional Votes
Write-In: Scattered	58	7.46%	43	14	1
Write-In: Jamie Johnson	2	0.26%	0	2	0
Write-In: Derek Richmond	2	0.26%	1	1	0
Write-In: Christopher Bagnell	2	0.26%	2	0	0
Write-In: Eric Smith	2	0.26%	2	0	0
Write-In Totals	66	8.49%	48	17	1
Not Assigned	0	0.00%	0	0	0
<b>Total Votes Cast</b>	<b>66</b>	<b>8.49%</b>	<b>48</b>	<b>17</b>	<b>1</b>
Overvotes	0	0.00%	0	0	0
Undervotes	711	91.51%	465	240	6
Contest Totals	777	100.00%	513	257	7
Precincts Reporting	3 of 3				

UNOFFICIAL

2 Ballots

**CONSTABLE Macungie**

Vote For 1

	TOTAL	VOTE %	Election Day	Mail Votes	Provisional Votes
DAR Carol A Huber	576	74.61%	370	200	6
Write-In: Scattered	7	0.91%	7	0	0
Write-In Totals	7	0.91%	7	0	0
Not Assigned	0	0.00%	0	0	0
<b>Total Votes Cast</b>	<b>583</b>	<b>75.52%</b>	<b>377</b>	<b>200</b>	<b>6</b>
Overvotes	0	0.00%	0	0	0
Undervotes	189	24.48%	165	23	1
Contest Totals	772	100.00%	542	223	7
Precincts Reporting	1 of 1				

Summary Results Report  
MUNICIPAL GENERAL ELECTION

OFFICIAL RESULTS

November 2, 2021

Lehigh County, Pennsylvania

**CONSTABLE Slatington**

Vote For 1

	TOTAL	VOTE %	Election Day	Mail Votes	Provisional Votes
Write-In: Scattered	13	1.88%	11	2	0
Write-In: Mike Conceilo	1	0.14%	1	0	0
Write-In: Michael Kissling	1	0.14%	1	0	0
Write-In: Ryan Papay	1	0.14%	0	1	0
Write-In: MJ Markley	1	0.14%	0	1	0
Write-In: Thomas L Patterson	1	0.14%	0	1	0
Write-In: Chad Christman	1	0.14%	1	0	0
Write-In: Timothy Tona	1	0.14%	1	0	0
Write-In: Blaine Reitz	1	0.14%	1	0	0
Write-In: Robert Krebs Jr	1	0.14%	1	0	0
Write-In: Peter Vas Dias	1	0.14%	1	0	0
Write-In: Kevin Steckel	1	0.14%	1	0	0
Write-In: David S Zuk	1	0.14%	1	0	0
Write-In: Jean Koche	1	0.14%	1	0	0
Write-In: Robert Yeager	1	0.14%	1	0	0
Write-In: Dave Rockman	1	0.14%	1	0	0
Write-In Totals	28	4.05%	23	5	0
Not Assigned	0	0.00%	0	0	0
<b>Total Votes Cast</b>	<b>28</b>	<b>4.05%</b>	<b>23</b>	<b>5</b>	<b>0</b>
Overvotes	0	0.00%	0	0	0
Undervotes	663	95.95%	528	126	9
Contest Totals	691	100.00%	551	131	9
Precincts Reporting	3 of 3				

UNOFFICIAL

5 Ballots

Summary Results Report  
MUNICIPAL GENERAL ELECTION

OFFICIAL RESULTS

November 2, 2021

Lehigh County, Pennsylvania

**CONSTABLE Hanover**

Vote For 1

	TOTAL	VOTE %	Election Day	Mail Votes	Provisional Votes
Write-In: Scattered	5	2.34%	4	1	0
Write-In: Dwayne Platz	1	0.47%	0	1	0
Write-In: Carol A Atkinson	1	0.47%	0	1	0
Write-In: Dean J Hausman	1	0.47%	1	0	0
Write-In: Thomas Armellino	1	0.47%	1	0	0
Write-In: Eleanor McCafferty	1	0.47%	1	0	0
Write-In: Eric Miller	1	0.47%	1	0	0
Write-In: Joseph Hanna	1	0.47%	0	1	0
Write-In Totals	12	5.61%	8	4	0
Not Assigned	0	0.00%	0	0	0
<b>Total Votes Cast</b>	<b>12</b>	<b>5.61%</b>	<b>8</b>	<b>4</b>	<b>0</b>
Overvotes	0	0.00%	0	0	0
Undervotes	202	94.39%	137	62	3
Contest Totals	214	100.00%	145	66	3
Precincts Reporting	1 of 1				

UNOFFICIAL

2 Ballots

**CONSTABLE Heidelberg**

Vote For 1

	TOTAL	VOTE %	Election Day	Mail Votes	Provisional Votes
LIB Keith Heinly	482	57.04%	397	83	2
Write-In: Scattered	13	1.54%	12	1	0
Write-In Totals	13	1.54%	12	1	0
Not Assigned	0	0.00%	0	0	0
<b>Total Votes Cast</b>	<b>495</b>	<b>58.58%</b>	<b>409</b>	<b>84</b>	<b>2</b>
Overvotes	0	0.00%	0	0	0
Undervotes	350	41.42%	285	65	0
Contest Totals	845	100.00%	694	149	2
Precincts Reporting	1 of 1				

Summary Results Report  
MUNICIPAL GENERAL ELECTION

OFFICIAL RESULTS

November 2, 2021

Lehigh County, Pennsylvania

**CONSTABLE Lower Macungie**

Vote For 2

	TOTAL	VOTE %	Election Day	Mail Votes	Provisional Votes
DAR Frederick Bainhauer III	6,461	36.51%	4,093	2,315	53
Write-In: Scattered	114	0.64%	89	25	0
Write-In: Carol A Huber	25	0.14%	9	16	0
Write-In: Matt Clever	13	0.07%	13	0	0
Write-In Totals	152	0.86%	111	41	0
Not Assigned	0	0.00%	0	0	0
<b>Total Votes Cast</b>	<b>6,613</b>	<b>37.37%</b>	<b>4,204</b>	<b>2,356</b>	<b>53</b>
Overvotes	4	0.02%	0	4	0
Undervotes	11,078	62.61%	7,572	3,385	121
Contest Totals	17,695	100.00%	11,776	5,745	174
Precincts Reporting	10 of 10				

**CONSTABLE Lower Milford**

Vote For 1

	TOTAL	VOTE %	Election Day	Mail Votes	Provisional Votes
REP Jeffrey J Tapler	1,024	79.20%	797	217	10
Write-In: Scattered	33	2.55%	15	17	1
Write-In Totals	33	2.55%	15	17	1
Not Assigned	0	0.00%	0	0	0
<b>Total Votes Cast</b>	<b>1,057</b>	<b>81.75%</b>	<b>812</b>	<b>234</b>	<b>11</b>
Overvotes	0	0.00%	0	0	0
Undervotes	236	18.25%	128	104	4
Contest Totals	1,293	100.00%	940	338	15
Precincts Reporting	1 of 1				

Summary Results Report  
MUNICIPAL GENERAL ELECTION

OFFICIAL RESULTS

November 2, 2021

Lehigh County, Pennsylvania

**CONSTABLE Lowhill**

Vote For 1

	TOTAL	VOTE %	Election Day	Mail Votes	Provisional Votes
REP Barry C Betz	557	78.56%	461	92	4
Write-In: Scattered	5	0.71%	4	1	0
Write-In Totals	5	0.71%	4	1	0
Not Assigned	0	0.00%	0	0	0
<b>Total Votes Cast</b>	<b>562</b>	<b>79.27%</b>	<b>465</b>	<b>93</b>	<b>4</b>
Overvotes	0	0.00%	0	0	0
Undervotes	147	20.73%	77	67	3
Contest Totals	709	100.00%	542	160	7
Precincts Reporting	1 of 1				

**CONSTABLE Lynn**

Vote For 1

	TOTAL	VOTE %	Election Day	Mail Votes	Provisional Votes
REP James E Tews	916	74.23%	813	98	5
Write-In: Scattered	11	0.89%	7	3	1
Write-In Totals	11	0.89%	7	3	1
Not Assigned	0	0.00%	0	0	0
<b>Total Votes Cast</b>	<b>927</b>	<b>75.12%</b>	<b>820</b>	<b>101</b>	<b>6</b>
Overvotes	0	0.00%	0	0	0
Undervotes	307	24.88%	198	106	3
Contest Totals	1,234	100.00%	1,018	207	9
Precincts Reporting	3 of 3				

Summary Results Report  
MUNICIPAL GENERAL ELECTION

OFFICIAL RESULTS

November 2, 2021

Lehigh County, Pennsylvania

**CONSTABLE North Whitehall**

Vote For 1

	TOTAL	VOTE %	Election Day	Mail Votes	Provisional Votes
DAR James H Soldridge Jr	3,213	73.95%	2,294	905	14
Write-In: Scattered	42	0.97%	40	2	0
Write-In Totals	42	0.97%	40	2	0
Not Assigned	0	0.00%	0	0	0
<b>Total Votes Cast</b>	<b>3,255</b>	<b>74.91%</b>	<b>2,334</b>	<b>907</b>	<b>14</b>
Overvotes	1	0.02%	0	0	1
Undervotes	1,089	25.06%	860	225	4
Contest Totals	4,345	100.00%	3,194	1,132	19
Precincts Reporting	6 of 6				

**CONSTABLE Salisbury**

Vote For 2

	TOTAL	VOTE %	Election Day	Mail Votes	Provisional Votes
DAR Kyle B Miller	1,987	27.98%	1,148	819	20
REP Zack Best	1,652	23.26%	1,322	325	5
Write-In: Scattered	18	0.25%	11	6	1
Write-In Totals	18	0.25%	11	6	1
Not Assigned	0	0.00%	0	0	0
<b>Total Votes Cast</b>	<b>3,657</b>	<b>51.49%</b>	<b>2,481</b>	<b>1,150</b>	<b>26</b>
Overvotes	0	0.00%	0	0	0
Undervotes	3,445	48.51%	2,413	1,006	26
Contest Totals	7,102	100.00%	4,894	2,156	52
Precincts Reporting	8 of 8				

Summary Results Report  
MUNICIPAL GENERAL ELECTION

OFFICIAL RESULTS

November 2, 2021

Lehigh County, Pennsylvania

**CONSTABLE South Whitehall**

Vote For 2

	TOTAL	VOTE %	Election Day	Mail Votes	Provisional Votes
DAR Manuel Rodriguez	4,297	36.85%	2,500	1,736	61
Write-In: Scattered	89	0.76%	62	24	3
Write-In: Dean Browning	32	0.27%	31	1	0
Write-In: Matthew Schutter	14	0.12%	13	1	0
Write-In Totals	135	1.16%	106	26	3
Not Assigned	0	0.00%	0	0	0
<b>Total Votes Cast</b>	<b>4,432</b>	<b>38.00%</b>	<b>2,606</b>	<b>1,762</b>	<b>64</b>
Overvotes	0	0.00%	0	0	0
Undervotes	7,230	62.00%	4,610	2,522	98
Contest Totals	11,662	100.00%	7,216	4,284	162
Precincts Reporting	8 of 8				

**CONSTABLE Upper Macungie**

Vote For 1

	TOTAL	VOTE %	Election Day	Mail Votes	Provisional Votes
Write-In: Scattered	254	4.36%	194	57	3
Write-In: Yash Ashar	4	0.07%	1	3	0
Write-In: Gregory Reed	4	0.07%	4	0	0
Write-In Totals	262	4.49%	199	60	3
Not Assigned	0	0.00%	0	0	0
<b>Total Votes Cast</b>	<b>262</b>	<b>4.49%</b>	<b>199</b>	<b>60</b>	<b>3</b>
Overvotes	0	0.00%	0	0	0
Undervotes	5,567	95.51%	3,615	1,886	66
Contest Totals	5,829	100.00%	3,814	1,946	69
Precincts Reporting	8 of 8				

UNOFFICIAL

11 Ballots

Summary Results Report  
MUNICIPAL GENERAL ELECTION

OFFICIAL RESULTS

November 2, 2021

Lehigh County, Pennsylvania

**CONSTABLE Upper Milford**

Vote For 1

	TOTAL	VOTE %	Election Day	Mail Votes	Provisional Votes
Write-In: Scattered	84	3.42%	66	16	2
Write-In: Bart L Ganster	3	0.12%	0	3	0
Write-In: Guy Beaumont	3	0.12%	3	0	0
Write-In Totals	90	3.66%	69	19	2
Not Assigned	0	0.00%	0	0	0
<b>Total Votes Cast</b>	<b>90</b>	<b>3.66%</b>	<b>69</b>	<b>19</b>	<b>2</b>
Overvotes	0	0.00%	0	0	0
Undervotes	2,366	96.34%	1,548	795	23
Contest Totals	2,456	100.00%	1,617	814	25
Precincts Reporting	2 of 2				

UNOFFICIAL

5 Ballots

**CONSTABLE Upper Saucon**

Vote For 1

	TOTAL	VOTE %	Election Day	Mail Votes	Provisional Votes
REP Timothy Horner	3,622	70.43%	2,699	896	27
Write-In: Scattered	95	1.85%	45	47	3
Write-In Totals	95	1.85%	45	47	3
Not Assigned	0	0.00%	0	0	0
<b>Total Votes Cast</b>	<b>3,717</b>	<b>72.27%</b>	<b>2,744</b>	<b>943</b>	<b>30</b>
Overvotes	2	0.04%	0	2	0
Undervotes	1,424	27.69%	701	692	31
Contest Totals	5,143	100.00%	3,445	1,637	61
Precincts Reporting	6 of 6				

Summary Results Report  
MUNICIPAL GENERAL ELECTION

OFFICIAL RESULTS

November 2, 2021

Lehigh County, Pennsylvania

**CONSTABLE Washington**

Vote For 1

	TOTAL	VOTE %	Election Day	Mail Votes	Provisional Votes
REP Vincent Stahl	1,240	78.63%	1,088	150	2
Write-In: Scattered	8	0.51%	5	3	0
Write-In Totals	8	0.51%	5	3	0
Not Assigned	0	0.00%	0	0	0
<b>Total Votes Cast</b>	<b>1,248</b>	<b>79.14%</b>	<b>1,093</b>	<b>153</b>	<b>2</b>
Overvotes	0	0.00%	0	0	0
Undervotes	329	20.86%	193	135	1
Contest Totals	1,577	100.00%	1,286	288	3
Precincts Reporting	3 of 3				

**CONSTABLE Weisenberg**

Vote For 1

	TOTAL	VOTE %	Election Day	Mail Votes	Provisional Votes
REP Robert L Yeager	1,257	79.86%	1,043	201	13
Write-In: Scattered	10	0.64%	7	3	0
Write-In Totals	10	0.64%	7	3	0
Not Assigned	0	0.00%	0	0	0
<b>Total Votes Cast</b>	<b>1,267</b>	<b>80.50%</b>	<b>1,050</b>	<b>204</b>	<b>13</b>
Overvotes	0	0.00%	0	0	0
Undervotes	307	19.50%	146	156	5
Contest Totals	1,574	100.00%	1,196	360	18
Precincts Reporting	1 of 1				

Summary Results Report  
MUNICIPAL GENERAL ELECTION

OFFICIAL RESULTS

November 2, 2021

Lehigh County, Pennsylvania

**CONSTABLE Whitehall**

Vote For 2

	TOTAL	VOTE %	Election Day	Mail Votes	Provisional Votes
DAR Ron Clever	3,747	34.75%	2,357	1,355	35
Write-In: Scattered	122	1.13%	94	27	1
Write-In: Sheila Clever	11	0.10%	10	1	0
Write-In: Joseph Roth	5	0.05%	5	0	0
Write-In Totals	138	1.28%	109	28	1
Not Assigned	0	0.00%	0	0	0
<b>Total Votes Cast</b>	<b>3,885</b>	<b>36.03%</b>	<b>2,466</b>	<b>1,383</b>	<b>36</b>
Overvotes	0	0.00%	0	0	0
Undervotes	6,897	63.97%	4,964	1,879	54
Contest Totals	10,782	100.00%	7,430	3,262	90
Precincts Reporting	12 of 12				

**SCHOOL DIRECTOR Allentown School District**

Vote For 4

	TOTAL	VOTE %	Election Day	Mail Votes	Provisional Votes
DEM Lisa A Conover	6,707	13.71%	3,935	2,702	70
DAR Jennifer Lynn Ortiz	5,944	12.15%	3,637	2,242	65
DAR LaTarsha Brown	5,254	10.74%	3,077	2,122	55
DAR Phoebe D Harris	5,192	10.62%	2,975	2,166	51
REP Robert E Smith Jr	5,064	10.35%	3,977	1,051	36
Write-In: Scattered	88	0.18%	68	20	0
Write-In: Yahaira Aviles Washington	12	0.02%	5	7	0
Write-In Totals	100	0.20%	73	27	0
Not Assigned	0	0.00%	0	0	0
<b>Total Votes Cast</b>	<b>28,261</b>	<b>57.78%</b>	<b>17,674</b>	<b>10,310</b>	<b>277</b>
Overvotes	44	0.09%	8	28	8
Undervotes	20,603	42.13%	16,322	4,054	227
Contest Totals	48,908	100.00%	34,004	14,392	512
Precincts Reporting	55 of 55				

80 Ballots

Summary Results Report  
MUNICIPAL GENERAL ELECTION

OFFICIAL RESULTS

November 2, 2021

Lehigh County, Pennsylvania

SCHOOL DIRECTOR AT LARGE Bethlehem School District

Vote For 3

	TOTAL	VOTE %	Election Day	Mail Votes	Provisional Votes
DAR Shannon L Patrick	2,848	19.54%	1,695	1,124	29
DAR Michael E Faccinetto	2,844	19.51%	1,689	1,128	27
DEM Silagh White	2,648	18.17%	1,502	1,120	26
REP Manuel Pangaio	1,679	11.52%	1,429	241	9
Write-In: Scattered	29	0.20%	21	8	0
Write-In Totals	29	0.20%	21	8	0
Not Assigned	0	0.00%	0	0	0
<b>Total Votes Cast</b>	<b>10,048</b>	<b>68.93%</b>	<b>6,336</b>	<b>3,621</b>	<b>91</b>
Overvotes	87	0.60%	27	60	0
Undervotes	4,442	30.47%	3,573	840	29
Contest Totals	14,577	100.00%	9,936	4,521	120
Precincts Reporting	15 of 15				

SCHOOL DIRECTOR 1ST DISTRICT Bethlehem School District 1st District

Vote For 1

	TOTAL	VOTE %	Election Day	Mail Votes	Provisional Votes
DEM Winston C Alozie	1,080	70.91%	632	437	11
Write-In: Scattered	10	0.66%	10	0	0
Write-In Totals	10	0.66%	10	0	0
Not Assigned	0	0.00%	0	0	0
<b>Total Votes Cast</b>	<b>1,090</b>	<b>71.57%</b>	<b>642</b>	<b>437</b>	<b>11</b>
Overvotes	0	0.00%	0	0	0
Undervotes	433	28.43%	372	60	1
Contest Totals	1,523	100.00%	1,014	497	12
Precincts Reporting	5 of 5				

Summary Results Report  
MUNICIPAL GENERAL ELECTION

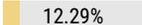
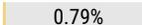
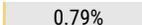
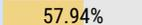
OFFICIAL RESULTS

November 2, 2021

Lehigh County, Pennsylvania

SCHOOL DIRECTOR Catasauqua Area School District

Vote For 4

	TOTAL	VOTE %	Election Day	Mail Votes	Provisional Votes
DAR Shawn P McGinley	874	 15.98%	623	247	4
DAR Dale K Hein	826	 15.11%	573	249	4
DAR Christy Cooper	753	 13.77%	500	249	4
DAR Jason M Bashaw	672	 12.29%	441	226	5
Write-In: Scattered	43	 0.79%	40	3	0
Write-In Totals	43	 0.79%	40	3	0
Not Assigned	0	 0.00%	0	0	0
<b>Total Votes Cast</b>	<b>3,168</b>	 <b>57.94%</b>	<b>2,177</b>	<b>974</b>	<b>17</b>
Overvotes	0	 0.00%	0	0	0
Undervotes	2,300	 42.06%	1,907	386	7
Contest Totals	5,468	 100.00%	4,084	1,360	24
Precincts Reporting	4 of 4				

Summary Results Report  
MUNICIPAL GENERAL ELECTION

OFFICIAL RESULTS

November 2, 2021

Lehigh County, Pennsylvania

SCHOOL DIRECTOR East Penn School District

Vote For 4

	TOTAL	VOTE %	Election Day	Mail Votes	Provisional Votes
DAR Alisa Bowman	8,183	13.36%	4,437	3,645	101
DAR Adam Smith	7,989	13.04%	4,351	3,538	100
REP Michael Felegy	7,621	12.44%	6,469	1,106	46
DAR Bill Whitney	7,467	12.19%	4,017	3,360	90
DEM Naomi Winch	7,277	11.88%	3,677	3,503	97
Write-In: Rachael Vermeulen	3,006	4.91%	2,778	212	16
Write-In: Scattered	145	0.24%	120	25	0
Write-In Totals	3,151	5.14%	2,898	237	16
Not Assigned	0	0.00%	0	0	0
<b>Total Votes Cast</b>	<b>41,688</b>	<b>68.04%</b>	<b>25,849</b>	<b>15,389</b>	<b>450</b>
Overvotes	64	0.10%	28	36	0
Undervotes	19,520	31.86%	15,875	3,483	162
Contest Totals	61,272	100.00%	41,752	18,908	612
Precincts Reporting	20 of 20				

Summary Results Report  
MUNICIPAL GENERAL ELECTION

OFFICIAL RESULTS

November 2, 2021

Lehigh County, Pennsylvania

SCHOOL DIRECTOR Northern Lehigh School District

Vote For 4

	TOTAL	VOTE %	Election Day	Mail Votes	Provisional Votes
DAR Michelle Heckman	1,138	12.54%	809	318	11
DAR Robert J Keegan Jr	1,035	11.41%	742	284	9
DAR Gary S Fedorcha	1,034	11.40%	738	288	8
Write-In: Chad Christman	708	7.80%	703	5	0
Write-In: Angela Williams	675	7.44%	672	2	1
Write-In: Eric King	664	7.32%	662	2	0
Write-In: Justin Jachowicz	628	6.92%	623	5	0
Write-In: Michelle Martineau	80	0.88%	70	9	1
Write-In: Scattered	53	0.58%	40	13	0
Write-In: Barbara Halkias	30	0.33%	30	0	0
Write-In Totals	2,838	31.28%	2,800	36	2
Not Assigned	0	0.00%	0	0	0
<b>Total Votes Cast</b>	<b>6,045</b>	<b>66.63%</b>	<b>5,089</b>	<b>926</b>	<b>30</b>
Overvotes	12	0.13%	12	0	0
Undervotes	3,015	33.23%	2,247	750	18
Contest Totals	9,072	100.00%	7,348	1,676	48
Precincts Reporting	6 of 6				

14 Ballots

Summary Results Report  
MUNICIPAL GENERAL ELECTION

OFFICIAL RESULTS

November 2, 2021

Lehigh County, Pennsylvania

SCHOOL DIRECTOR Northwestern Lehigh School District

Vote For 4

	TOTAL	VOTE %	Election Day	Mail Votes	Provisional Votes
REP Todd Hernandez	2,476	14.19%	2,151	308	17
REP Becky Hite	2,217	12.71%	1,964	238	15
REP Jennifer Senavaitis	2,135	12.24%	1,894	225	16
DAR Lauren Hunsicker	2,010	11.52%	1,419	576	15
DEM Alan L Rex	1,499	8.59%	814	664	21
DEM Melissa Arifaj	1,069	6.13%	533	519	17
Write-In: Kevin Vernarr	831	4.76%	821	6	4
Write-In: Auralia Lundquist	805	4.61%	794	8	3
Write-In: Jesse Maurer	785	4.50%	779	4	2
Write-In: Scattered	129	0.74%	97	30	2
Write-In Totals	2,550	14.61%	2,491	48	11
Not Assigned	0	0.00%	0	0	0
<b>Total Votes Cast</b>	<b>13,956</b>	<b>79.99%</b>	<b>11,266</b>	<b>2,578</b>	<b>112</b>
Overvotes	8	0.05%	4	4	0
Undervotes	3,484	19.97%	2,530	922	32
Contest Totals	17,448	100.00%	13,800	3,504	144
Precincts Reporting	6 of 6				

Summary Results Report  
MUNICIPAL GENERAL ELECTION

OFFICIAL RESULTS

November 2, 2021

Lehigh County, Pennsylvania

SCHOOL DIRECTOR Parkland School District

Vote For 4

	TOTAL	VOTE %	Election Day	Mail Votes	Provisional Votes
DAR David J Hein	9,186	13.71%	5,536	3,556	94
DAR Robert M Cohen	8,755	13.07%	4,550	4,097	108
REP Jarrett Coleman	8,477	12.66%	7,111	1,312	54
DEM Annette Wilcox	7,997	11.94%	3,701	4,188	108
DEM Jay Rohatgi	7,929	11.84%	3,890	3,928	111
Write-In: Scattered	217	0.32%	187	25	5
Write-In: Michael Millo	28	0.04%	23	4	1
Write-In Totals	245	0.37%	210	29	6
Not Assigned	0	0.00%	0	0	0
<b>Total Votes Cast</b>	<b>42,589</b>	<b>63.58%</b>	<b>24,998</b>	<b>17,110</b>	<b>481</b>
Overvotes	28	0.04%	12	16	0
Undervotes	24,363	36.37%	19,050	5,074	239
Contest Totals	66,980	100.00%	44,060	22,200	720
Precincts Reporting	24 of 24				

50 Ballots

Summary Results Report  
MUNICIPAL GENERAL ELECTION

OFFICIAL RESULTS

November 2, 2021

Lehigh County, Pennsylvania

SCHOOL DIRECTOR 4YR Salisbury School District

Vote For 4

	TOTAL	VOTE %	Election Day	Mail Votes	Provisional Votes
DAR Laura McKelvey	2,139	15.03%	1,374	738	27
REP Joseph D Gnall	1,899	13.35%	1,553	336	10
DAR Christopher Freas	1,769	12.43%	1,047	699	23
DEM Rebecca A Glenister	1,640	11.53%	850	772	18
DEM Paul Dorney	1,479	10.40%	749	711	19
Write-In: Audrey Frick	195	1.37%	167	28	0
Write-In: Scattered	110	0.77%	95	14	1
Write-In: Michael Baab	62	0.44%	62	0	0
Write-In: Thomas Spinner	52	0.37%	52	0	0
Write-In Totals	419	2.94%	376	42	1
Not Assigned	0	0.00%	0	0	0
<b>Total Votes Cast</b>	<b>9,345</b>	<b>65.68%</b>	<b>5,949</b>	<b>3,298</b>	<b>98</b>
Overvotes	12	0.08%	0	12	0
Undervotes	4,871	34.24%	3,839	1,006	26
Contest Totals	14,228	100.00%	9,788	4,316	124
Precincts Reporting	9 of 9				

9 Ballots

Summary Results Report  
MUNICIPAL GENERAL ELECTION

OFFICIAL RESULTS

November 2, 2021

Lehigh County, Pennsylvania

SCHOOL DIRECTOR 2YR Salisbury School District

Vote For 2

	TOTAL	VOTE %	Election Day	Mail Votes	Provisional Votes
DAR Laura McKelvey	2,413	33.92%	1,617	770	26
DAR Christopher Freas	1,793	25.20%	1,138	633	22
Write-In: Scattered	85	1.19%	65	19	1
Write-In: Thomas Spinner	43	0.60%	43	0	0
Write-In: Michael Baab	38	0.53%	38	0	0
Write-In Totals	166	2.33%	146	19	1
Not Assigned	0	0.00%	0	0	0
<b>Total Votes Cast</b>	<b>4,372</b>	<b>61.46%</b>	<b>2,901</b>	<b>1,422</b>	<b>49</b>
Overvotes	4	0.06%	2	2	0
Undervotes	2,738	38.49%	1,991	734	13
Contest Totals	7,114	100.00%	4,894	2,158	62
Precincts Reporting	9 of 9				

Summary Results Report  
MUNICIPAL GENERAL ELECTION

OFFICIAL RESULTS

November 2, 2021

Lehigh County, Pennsylvania

SCHOOL DIRECTOR Southern Lehigh School District

Vote For 4

	TOTAL	VOTE %	Election Day	Mail Votes	Provisional Votes
REP Christopher Wayock	3,694	12.98%	3,204	469	21
REP Mary Joy Reinartz	3,682	12.94%	3,189	471	22
REP Stephen R Maund	3,668	12.89%	3,187	462	19
REP Nicole King	3,665	12.88%	3,187	456	22
DEM Kathleen Parsons	3,206	11.26%	1,538	1,613	55
DEM Melissa Torba	3,135	11.01%	1,536	1,547	52
DEM Glenn S Laverty IV	3,089	10.85%	1,479	1,557	53
DEM Nicole Dolan	3,059	10.75%	1,475	1,530	54
Write-In: Scattered	13	0.05%	9	4	0
Write-In Totals	13	0.05%	9	4	0
Not Assigned	0	0.00%	0	0	0
<b>Total Votes Cast</b>	<b>27,211</b>	<b>95.60%</b>	<b>18,804</b>	<b>8,109</b>	<b>298</b>
Overvotes	28	0.10%	12	16	0
Undervotes	1,225	4.30%	828	387	10
Contest Totals	28,464	100.00%	19,644	8,512	308
Precincts Reporting	8 of 8				

Summary Results Report  
MUNICIPAL GENERAL ELECTION

OFFICIAL RESULTS

November 2, 2021

Lehigh County, Pennsylvania

SCHOOL DIRECTOR 4YR Whitehall / Coplay School District

Vote For 4

	TOTAL	VOTE %	Election Day	Mail Votes	Provisional Votes
REP William Fonzone Sr	2,884	11.84%	2,438	435	11
DEM Keri Kromer	2,761	11.34%	1,458	1,273	30
DEM George E Williams	2,736	11.24%	1,449	1,258	29
REP Allison Schultz	2,718	11.16%	2,303	404	11
REP Elizabeth N Fox	2,669	10.96%	2,265	390	14
DEM Antoinette M Guedes	2,494	10.24%	1,289	1,179	26
REP Fady Salloum	2,409	9.89%	2,092	304	13
DEM Karen Glover	2,340	9.61%	1,145	1,171	24
Write-In: Scattered	56	0.23%	51	5	0
Write-In Totals	56	0.23%	51	5	0
Not Assigned	0	0.00%	0	0	0
<b>Total Votes Cast</b>	<b>21,067</b>	<b>86.52%</b>	<b>14,490</b>	<b>6,419</b>	<b>158</b>
Overvotes	24	0.10%	16	8	0
Undervotes	3,257	13.38%	2,498	725	34
Contest Totals	24,348	100.00%	17,004	7,152	192
Precincts Reporting	14 of 14				

26 Ballots

Summary Results Report  
MUNICIPAL GENERAL ELECTION

OFFICIAL RESULTS

November 2, 2021

Lehigh County, Pennsylvania

SCHOOL DIRECTOR 2YR Whitehall / Coplay School District

Vote For 1

	TOTAL	VOTE %	Election Day	Mail Votes	Provisional Votes
REP Fady Salloum	3,661	60.14%	2,846	792	23
Write-In: George Williams	282	4.63%	192	89	1
Write-In: Scattered	228	3.75%	133	92	3
Write-In Totals	510	8.38%	325	181	4
Not Assigned	0	0.00%	0	0	0
<b>Total Votes Cast</b>	<b>4,171</b>	<b>68.52%</b>	<b>3,171</b>	<b>973</b>	<b>27</b>
Overvotes	4	0.07%	3	0	1
Undervotes	1,912	31.41%	1,077	815	20
Contest Totals	6,087	100.00%	4,251	1,788	48
Precincts Reporting	14 of 14				

JUDGE OF ELECTION Allentown 1st Ward

Vote For 1

	TOTAL	VOTE %	Election Day	Mail Votes	Provisional Votes
Write-In: Israel Rosa	24	20.87%	24	0	0
Write-In: Scattered	8	6.96%	7	1	0
Write-In Totals	32	27.83%	31	1	0
Not Assigned	0	0.00%	0	0	0
<b>Total Votes Cast</b>	<b>32</b>	<b>27.83%</b>	<b>31</b>	<b>1</b>	<b>0</b>
Overvotes	0	0.00%	0	0	0
Undervotes	83	72.17%	73	10	0
Contest Totals	115	100.00%	104	11	0
Precincts Reporting	1 of 1				

Summary Results Report  
MUNICIPAL GENERAL ELECTION

OFFICIAL RESULTS

November 2, 2021

Lehigh County, Pennsylvania

**JUDGE OF ELECTION Allentown 2nd Ward**

Vote For 1

	TOTAL	VOTE %	Election Day	Mail Votes	Provisional Votes
Write-In: Scattered	3	2.33%	2	1	0
Write-In: Logan M Morris	1	0.78%	0	1	0
Write-In Totals	4	3.10%	2	2	0
Not Assigned	0	0.00%	0	0	0
<b>Total Votes Cast</b>	<b>4</b>	<b>3.10%</b>	<b>2</b>	<b>2</b>	<b>0</b>
Overvotes	0	0.00%	0	0	0
Undervotes	125	96.90%	89	34	2
Contest Totals	129	100.00%	91	36	2
Precincts Reporting	1 of 1				

UNOFFICIAL

1 Ballot

**JUDGE OF ELECTION Allentown 3rd Ward**

Vote For 1

	TOTAL	VOTE %	Election Day	Mail Votes	Provisional Votes
Write-In: Scattered	26	14.69%	18	8	0
Write-In: James Whitney	2	1.13%	2	0	0
Write-In: Christopher Murphy	2	1.13%	2	0	0
Write-In: Lou Shupe <b>Winner</b>	2	1.13%	2	0	0
Write-In Totals	32	18.08%	24	8	0
Not Assigned	0	0.00%	0	0	0
<b>Total Votes Cast</b>	<b>32</b>	<b>18.08%</b>	<b>24</b>	<b>8</b>	<b>0</b>
Overvotes	0	0.00%	0	0	0
Undervotes	145	81.92%	99	39	7
Contest Totals	177	100.00%	123	47	7
Precincts Reporting	1 of 1				

0 Ballots

Summary Results Report  
MUNICIPAL GENERAL ELECTION

OFFICIAL RESULTS

November 2, 2021

Lehigh County, Pennsylvania

**JUDGE OF ELECTION Allentown 4th Ward**

Vote For 1

	TOTAL	VOTE %	Election Day	Mail Votes	Provisional Votes
Write-In: Scattered	8	8.51%	7	1	0
Write-In: Martin Westman	5	5.32%	5	0	0
Write-In Totals	13	13.83%	12	1	0
Not Assigned	0	0.00%	0	0	0
<b>Total Votes Cast</b>	<b>13</b>	<b>13.83%</b>	<b>12</b>	<b>1</b>	<b>0</b>
Overvotes	0	0.00%	0	0	0
Undervotes	81	86.17%	64	13	4
Contest Totals	94	100.00%	76	14	4
Precincts Reporting	1 of 1				

0 Ballots

**JUDGE OF ELECTION Allentown 5th Ward**

Vote For 1

	TOTAL	VOTE %	Election Day	Mail Votes	Provisional Votes
Write-In: Scattered	11	10.19%	10	1	0
Write-In: Gary Kruse	4	3.70%	0	4	0
Write-In Totals	15	13.89%	10	5	0
Not Assigned	0	0.00%	0	0	0
<b>Total Votes Cast</b>	<b>15</b>	<b>13.89%</b>	<b>10</b>	<b>5</b>	<b>0</b>
Overvotes	0	0.00%	0	0	0
Undervotes	93	86.11%	65	27	1
Contest Totals	108	100.00%	75	32	1
Precincts Reporting	1 of 1				

1 Ballot

Summary Results Report  
MUNICIPAL GENERAL ELECTION

OFFICIAL RESULTS

November 2, 2021

Lehigh County, Pennsylvania

**JUDGE OF ELECTION Allentown 6th Ward 1st District**

Vote For 1

	TOTAL	VOTE %	Election Day	Mail Votes	Provisional Votes
Write-In: Scattered	6	8.96%	3	2	1
Write-In: Stevie Jones	1	1.49%	0	1	0
Write-In Totals	7	10.45%	3	3	1
Not Assigned	0	0.00%	0	0	0
<b>Total Votes Cast</b>	<b>7</b>	<b>10.45%</b>	<b>3</b>	<b>3</b>	<b>1</b>
Overvotes	0	0.00%	0	0	0
Undervotes	60	89.55%	46	10	4
Contest Totals	67	100.00%	49	13	5
Precincts Reporting	1 of 1				

UNOFFICIAL

1 Ballot

**JUDGE OF ELECTION Allentown 6th Ward 2nd District**

Vote For 1

	TOTAL	VOTE %	Election Day	Mail Votes	Provisional Votes
Write-In: Scattered	14	11.86%	8	6	0
Write-In: Colleen Springer	1	0.85%	1	0	0
Write-In: Mark Richmond	1	0.85%	1	0	0
Write-In Totals	16	13.56%	10	6	0
Not Assigned	0	0.00%	0	0	0
<b>Total Votes Cast</b>	<b>16</b>	<b>13.56%</b>	<b>10</b>	<b>6</b>	<b>0</b>
Overvotes	0	0.00%	0	0	0
Undervotes	102	86.44%	76	24	2
Contest Totals	118	100.00%	86	30	2
Precincts Reporting	1 of 1				

UNOFFICIAL

2 Ballots

Summary Results Report  
MUNICIPAL GENERAL ELECTION

OFFICIAL RESULTS

November 2, 2021

Lehigh County, Pennsylvania

**JUDGE OF ELECTION Allentown 7th Ward**

Vote For 1

	TOTAL	VOTE %	Election Day	Mail Votes	Provisional Votes
DEM Juan E Dipini	129	75.00%	83	46	0
Write-In: Scattered	3	1.74%	3	0	0
Write-In Totals	3	1.74%	3	0	0
Not Assigned	0	0.00%	0	0	0
<b>Total Votes Cast</b>	<b>132</b>	<b>76.74%</b>	<b>86</b>	<b>46</b>	<b>0</b>
Overvotes	0	0.00%	0	0	0
Undervotes	40	23.26%	33	7	0
Contest Totals	172	100.00%	119	53	0
Precincts Reporting	1 of 1				

**JUDGE OF ELECTION Allentown 8th Ward 1st District**

Vote For 1

	TOTAL	VOTE %	Election Day	Mail Votes	Provisional Votes
Write-In: Scattered	5	6.02%	5	0	0
Write-In: Angelo Ortega	2	2.41%	2	0	0
Write-In Totals	7	8.43%	7	0	0
Not Assigned	0	0.00%	0	0	0
<b>Total Votes Cast</b>	<b>7</b>	<b>8.43%</b>	<b>7</b>	<b>0</b>	<b>0</b>
Overvotes	0	0.00%	0	0	0
Undervotes	76	91.57%	54	21	1
Contest Totals	83	100.00%	61	21	1
Precincts Reporting	1 of 1				

UNOFFICIAL

3 Ballots

Summary Results Report  
MUNICIPAL GENERAL ELECTION

OFFICIAL RESULTS

November 2, 2021

Lehigh County, Pennsylvania

**JUDGE OF ELECTION Allentown 8th Ward 2nd District**

Vote For 1

	TOTAL	VOTE %	Election Day	Mail Votes	Provisional Votes
Write-In: Scattered	4	4.04%	1	3	0
Write-In: Brian Schimmel	1	1.01%	0	1	0
Write-In Totals	5	5.05%	1	4	0
Not Assigned	0	0.00%	0	0	0
<b>Total Votes Cast</b>	<b>5</b>	<b>5.05%</b>	<b>1</b>	<b>4</b>	<b>0</b>
Overvotes	0	0.00%	0	0	0
Undervotes	94	94.95%	63	30	1
Contest Totals	99	100.00%	64	34	1
Precincts Reporting	1 of 1				

0 Ballots

**JUDGE OF ELECTION Allentown 8th Ward 3rd District**

Vote For 1

	TOTAL	VOTE %	Election Day	Mail Votes	Provisional Votes
Write-In: Scattered	9	5.92%	8	1	0
Write-In: Angelo Ortega <b>Winner</b>	4	2.63%	4	0	0
Write-In: Kenneth Paddy	1	0.66%	0	1	0
Write-In: Dennis Stoner	1	0.66%	1	0	0
Write-In: Isaiah Albertstein	1	0.66%	1	0	0
Write-In: Tom Burke	1	0.66%	1	0	0
Write-In: Selena Beltran	1	0.66%	1	0	0
Write-In: Josh Sharpiro	1	0.66%	1	0	0
Write-In Totals	19	12.50%	17	2	0
Not Assigned	0	0.00%	0	0	0
<b>Total Votes Cast</b>	<b>19</b>	<b>12.50%</b>	<b>17</b>	<b>2</b>	<b>0</b>
Overvotes	0	0.00%	0	0	0
Undervotes	133	87.50%	98	33	2
Contest Totals	152	100.00%	115	35	2
Precincts Reporting	1 of 1				

1 Ballot

Summary Results Report  
MUNICIPAL GENERAL ELECTION

OFFICIAL RESULTS

November 2, 2021

Lehigh County, Pennsylvania

**JUDGE OF ELECTION Allentown 8th Ward 4th District**

Vote For 1

	TOTAL	VOTE %	Election Day	Mail Votes	Provisional Votes
Write-In: Scattered	30	11.54%	22	8	0
Write-In: Sherrie Anabui	2	0.77%	1	1	0
Write-In: Michael Kaminski	2	0.77%	2	0	0
Write-In Totals	34	13.08%	25	9	0
Not Assigned	0	0.00%	0	0	0
<b>Total Votes Cast</b>	<b>34</b>	<b>13.08%</b>	<b>25</b>	<b>9</b>	<b>0</b>
Overvotes	0	0.00%	0	0	0
Undervotes	226	86.92%	139	84	3
Contest Totals	260	100.00%	164	93	3
Precincts Reporting	1 of 1				

UNOFFICIAL

4 Ballots

**JUDGE OF ELECTION Allentown 8th Ward 5th District**

Vote For 1

	TOTAL	VOTE %	Election Day	Mail Votes	Provisional Votes
Write-In: Scattered	6	5.66%	5	1	0
Write-In: Brenda Huber	1	0.94%	1	0	0
Write-In: Bradley Reingar	1	0.94%	1	0	0
Write-In Totals	8	7.55%	7	1	0
Not Assigned	0	0.00%	0	0	0
<b>Total Votes Cast</b>	<b>8</b>	<b>7.55%</b>	<b>7</b>	<b>1</b>	<b>0</b>
Overvotes	0	0.00%	0	0	0
Undervotes	98	92.45%	71	24	3
Contest Totals	106	100.00%	78	25	3
Precincts Reporting	1 of 1				

UNOFFICIAL

1 Ballot

Summary Results Report  
MUNICIPAL GENERAL ELECTION

OFFICIAL RESULTS

November 2, 2021

Lehigh County, Pennsylvania

**JUDGE OF ELECTION Allentown 8th Ward 6th District**

Vote For 1

	TOTAL	VOTE %	Election Day	Mail Votes	Provisional Votes
Write-In: Scattered	11	10.00%	9	2	0
Write-In: Anton Byrd	1	0.91%	1	0	0
Write-In: Heidi Reed	1	0.91%	1	0	0
Write-In: Daria Custer	1	0.91%	1	0	0
Write-In Totals	14	12.73%	12	2	0
Not Assigned	0	0.00%	0	0	0
<b>Total Votes Cast</b>	<b>14</b>	<b>12.73%</b>	<b>12</b>	<b>2</b>	<b>0</b>
Overvotes	0	0.00%	0	0	0
Undervotes	96	87.27%	78	17	1
Contest Totals	110	100.00%	90	19	1
Precincts Reporting	1 of 1				

UNOFFICIAL

2 Ballots

**JUDGE OF ELECTION Allentown 8th Ward 7th District**

Vote For 1

	TOTAL	VOTE %	Election Day	Mail Votes	Provisional Votes
Write-In: Scattered	18	6.52%	12	6	0
Write-In: Nathan Nauroth	3	1.09%	3	0	0
Write-In Totals	21	7.61%	15	6	0
Not Assigned	0	0.00%	0	0	0
<b>Total Votes Cast</b>	<b>21</b>	<b>7.61%</b>	<b>15</b>	<b>6</b>	<b>0</b>
Overvotes	0	0.00%	0	0	0
Undervotes	255	92.39%	183	69	3
Contest Totals	276	100.00%	198	75	3
Precincts Reporting	1 of 1				

Summary Results Report  
MUNICIPAL GENERAL ELECTION

OFFICIAL RESULTS

November 2, 2021

Lehigh County, Pennsylvania

JUDGE OF ELECTION Allentown 9th Ward

Vote For 1

	TOTAL	VOTE %	Election Day	Mail Votes	Provisional Votes
Write-In: Scattered	11	9.82%	9	2	0
Write-In: Edward Fahrman	1	0.89%	1	0	0
Write-In: Marie Deeds <b>Winner</b>	1	0.89%	1	0	0
<b>Write-In Totals</b>	<b>13</b>	<b>11.61%</b>	<b>11</b>	<b>2</b>	<b>0</b>
Not Assigned	0	0.00%	0	0	0
<b>Total Votes Cast</b>	<b>13</b>	<b>11.61%</b>	<b>11</b>	<b>2</b>	<b>0</b>
Overvotes	0	0.00%	0	0	0
Undervotes	99	88.39%	77	21	1
<b>Contest Totals</b>	<b>112</b>	<b>100.00%</b>	<b>88</b>	<b>23</b>	<b>1</b>
Precincts Reporting		1 of 1			

0 Ballots

Summary Results Report  
MUNICIPAL GENERAL ELECTION

OFFICIAL RESULTS

November 2, 2021

Lehigh County, Pennsylvania

**JUDGE OF ELECTION Allentown 10th Ward 1st District**

Vote For 1

	TOTAL	VOTE %	Election Day	Mail Votes	Provisional Votes
Write-In: Scattered	11	6.59%	9	1	1
Write-In: Linda Franks	1	0.60%	0	1	0
Write-In: Linda Vegas	1	0.60%	1	0	0
Write-In: Colton Sherman	1	0.60%	1	0	0
Write-In: Norberto Dominguez	1	0.60%	1	0	0
Write-In: Robert May	1	0.60%	1	0	0
Write-In: Paulette Hunter	1	0.60%	1	0	0
Write-In: Thomas E Scott	1	0.60%	1	0	0
Write-In: Larry Heckman	1	0.60%	0	1	0
Write-In Totals	19	11.38%	15	3	1
Not Assigned	0	0.00%	0	0	0
<b>Total Votes Cast</b>	<b>19</b>	<b>11.38%</b>	<b>15</b>	<b>3</b>	<b>1</b>
Overvotes	0	0.00%	0	0	0
Undervotes	148	88.62%	128	19	1
Contest Totals	167	100.00%	143	22	2
Precincts Reporting	1 of 1				

UNOFFICIAL  
1 Ballot

**JUDGE OF ELECTION Allentown 10th Ward 3rd District**

Vote For 1

	TOTAL	VOTE %	Election Day	Mail Votes	Provisional Votes
Write-In: Scattered	16	14.04%	14	2	0
Write-In: Jessica Ortiz	4	3.51%	4	0	0
Write-In Totals	20	17.54%	18	2	0
Not Assigned	0	0.00%	0	0	0
<b>Total Votes Cast</b>	<b>20</b>	<b>17.54%</b>	<b>18</b>	<b>2</b>	<b>0</b>
Overvotes	0	0.00%	0	0	0
Undervotes	94	82.46%	76	18	0
Contest Totals	114	100.00%	94	20	0
Precincts Reporting	1 of 1				

Summary Results Report  
MUNICIPAL GENERAL ELECTION

OFFICIAL RESULTS

November 2, 2021

Lehigh County, Pennsylvania

**JUDGE OF ELECTION Allentown10th Ward 4th District**

Vote For 1

	TOTAL	VOTE %	Election Day	Mail Votes	Provisional Votes
Write-In: Scattered	9	9.18%	9	0	0
Write-In: Tanya P Hayes	1	1.02%	0	1	0
Write-In: David Pizzaro	1	1.02%	0	1	0
Write-In: Elie Nassar	1	1.02%	1	0	0
Write-In: Christopher Achg	1	1.02%	1	0	0
Write-In: Mitchell Hanna	1	1.02%	1	0	0
Write-In Totals	14	14.29%	12	2	0
Not Assigned	0	0.00%	0	0	0
<b>Total Votes Cast</b>	<b>14</b>	<b>14.29%</b>	<b>12</b>	<b>2</b>	<b>0</b>
Overvotes	0	0.00%	0	0	0
Undervotes	84	85.71%	67	17	0
Contest Totals	98	100.00%	79	19	0
Precincts Reporting	1 of 1				

UNOFFICIAL

1 Ballot

**JUDGE OF ELECTION Allentown 11th Ward 1st District**

Vote For 1

	TOTAL	VOTE %	Election Day	Mail Votes	Provisional Votes
Write-In: Scattered	5	4.17%	5	0	0
Write-In: Zachary Cohen	2	1.67%	0	2	0
Write-In Totals	7	5.83%	5	2	0
Not Assigned	0	0.00%	0	0	0
<b>Total Votes Cast</b>	<b>7</b>	<b>5.83%</b>	<b>5</b>	<b>2</b>	<b>0</b>
Overvotes	0	0.00%	0	0	0
Undervotes	113	94.17%	94	19	0
Contest Totals	120	100.00%	99	21	0
Precincts Reporting	1 of 1				

UNOFFICIAL

2 Ballot

Summary Results Report  
MUNICIPAL GENERAL ELECTION

OFFICIAL RESULTS

November 2, 2021

Lehigh County, Pennsylvania

JUDGE OF ELECTION Allentown 11th Ward 2nd District

Vote For 1

	TOTAL	VOTE %	Election Day	Mail Votes	Provisional Votes
Write-In: Scattered	10	10.53%	7	3	0
Write-In: Zina A Bethea-Dawson <b>Winner</b>	1	1.05%	1	0	0
Write-In: Christopher Kavanau	1	1.05%	1	0	0
Write-In: Ray O'Connell	1	1.05%	0	1	0
Write-In: Douglas G Reichley	1	1.05%	0	1	0
Write-In Totals	14	14.74%	9	5	0
Not Assigned	0	0.00%	0	0	0
<b>Total Votes Cast</b>	<b>14</b>	<b>14.74%</b>	<b>9</b>	<b>5</b>	<b>0</b>
Overvotes	0	0.00%	0	0	0
Undervotes	81	85.26%	52	29	0
Contest Totals	95	100.00%	61	34	0
Precincts Reporting	1 of 1				

0 Ballots

JUDGE OF ELECTION Allentown 11th Ward 3rd District

Vote For 1

	TOTAL	VOTE %	Election Day	Mail Votes	Provisional Votes
DEM Jeremy Binder	142	69.27%	110	31	1
Write-In: Scattered	6	2.93%	3	3	0
Write-In Totals	6	2.93%	3	3	0
Not Assigned	0	0.00%	0	0	0
<b>Total Votes Cast</b>	<b>148</b>	<b>72.20%</b>	<b>113</b>	<b>34</b>	<b>1</b>
Overvotes	0	0.00%	0	0	0
Undervotes	57	27.80%	51	5	1
Contest Totals	205	100.00%	164	39	2
Precincts Reporting	1 of 1				

Summary Results Report  
MUNICIPAL GENERAL ELECTION

OFFICIAL RESULTS

November 2, 2021

Lehigh County, Pennsylvania

JUDGE OF ELECTION Allentown 11th Ward 4th District

Vote For 1

	TOTAL	VOTE %	Election Day	Mail Votes	Provisional Votes
Write-In: Scattered	29	8.90%	19	10	0
Write-In: Abigail M Strasser	12	3.68%	12	0	0
Write-In Totals	41	12.58%	31	10	0
Not Assigned	0	0.00%	0	0	0
<b>Total Votes Cast</b>	<b>41</b>	<b>12.58%</b>	<b>31</b>	<b>10</b>	<b>0</b>
Overvotes	0	0.00%	0	0	0
Undervotes	285	87.42%	200	85	0
Contest Totals	326	100.00%	231	95	0
Precincts Reporting	1 of 1				

JUDGE OF ELECTION Allentown 11th Ward 5th District

Vote For 1

	TOTAL	VOTE %	Election Day	Mail Votes	Provisional Votes
Write-In: Scattered	23	9.46%	18	5	0
Write-In: Joe Facchiano	8	3.29%	7	1	0
Write-In Totals	31	12.76%	25	6	0
Not Assigned	0	0.00%	0	0	0
<b>Total Votes Cast</b>	<b>31</b>	<b>12.76%</b>	<b>25</b>	<b>6</b>	<b>0</b>
Overvotes	0	0.00%	0	0	0
Undervotes	212	87.24%	142	67	3
Contest Totals	243	100.00%	167	73	3
Precincts Reporting	1 of 1				

Summary Results Report  
MUNICIPAL GENERAL ELECTION

OFFICIAL RESULTS

November 2, 2021

Lehigh County, Pennsylvania

**JUDGE OF ELECTION Allentown 11th Ward 6th District**

Vote For 1

	TOTAL	VOTE %	Election Day	Mail Votes	Provisional Votes
DEM Debrosha A McCants	287	74.16%	197	85	5
Write-In: Scattered	10	2.58%	8	2	0
Write-In Totals	10	2.58%	8	2	0
Not Assigned	0	0.00%	0	0	0
<b>Total Votes Cast</b>	<b>297</b>	<b>76.74%</b>	<b>205</b>	<b>87</b>	<b>5</b>
Overvotes	0	0.00%	0	0	0
Undervotes	90	23.26%	74	15	1
Contest Totals	387	100.00%	279	102	6
Precincts Reporting	1 of 1				

**JUDGE OF ELECTION Allentown 11th Ward 7th District**

Vote For 1

	TOTAL	VOTE %	Election Day	Mail Votes	Provisional Votes
Write-In: Scattered	25	7.33%	17	8	0
Write-In: Daniel Boske	2	0.59%	0	2	0
Write-In: Nancy Myers <b>Winner</b>	2	0.59%	1	1	0
Write-In Totals	29	8.50%	18	11	0
Not Assigned	0	0.00%	0	0	0
<b>Total Votes Cast</b>	<b>29</b>	<b>8.50%</b>	<b>18</b>	<b>11</b>	<b>0</b>
Overvotes	0	0.00%	0	0	0
Undervotes	312	91.50%	225	85	2
Contest Totals	341	100.00%	243	96	2
Precincts Reporting	1 of 1				

0 Ballots

Summary Results Report  
MUNICIPAL GENERAL ELECTION

OFFICIAL RESULTS

November 2, 2021

Lehigh County, Pennsylvania

**JUDGE OF ELECTION Allentown 12th Ward 1st District**

Vote For 1

	TOTAL	VOTE %	Election Day	Mail Votes	Provisional Votes
Write-In: Scattered	16	10.39%	9	7	0
Write-In: Gerald Collins	1	0.65%	0	1	0
Write-In: Justin Bold	1	0.65%	0	1	0
Write-In: Gladys Peroldt	1	0.65%	1	0	0
Write-In: Daniel Myers	1	0.65%	0	1	0
Write-In Totals	20	12.99%	10	10	0
Not Assigned	0	0.00%	0	0	0
<b>Total Votes Cast</b>	<b>20</b>	<b>12.99%</b>	<b>10</b>	<b>10</b>	<b>0</b>
Overvotes	0	0.00%	0	0	0
Undervotes	134	87.01%	72	59	3
Contest Totals	154	100.00%	82	69	3
Precincts Reporting	1 of 1				

UNOFFICIAL

2 Ballots

**JUDGE OF ELECTION Allentown 12th Ward 2nd District**

Vote For 1

	TOTAL	VOTE %	Election Day	Mail Votes	Provisional Votes
Write-In: Scattered	18	9.05%	10	8	0
Write-In: Brooke McDermott	2	1.00%	0	2	0
Write-In Totals	20	10.05%	10	10	0
Not Assigned	0	0.00%	0	0	0
<b>Total Votes Cast</b>	<b>20</b>	<b>10.05%</b>	<b>10</b>	<b>10</b>	<b>0</b>
Overvotes	0	0.00%	0	0	0
Undervotes	179	89.95%	108	71	0
Contest Totals	199	100.00%	118	81	0
Precincts Reporting	1 of 1				

UNOFFICIAL

5 Ballots

Summary Results Report  
MUNICIPAL GENERAL ELECTION

OFFICIAL RESULTS

November 2, 2021

Lehigh County, Pennsylvania

**JUDGE OF ELECTION Allentown 12th Ward 3rd District**

Vote For 1

	TOTAL	VOTE %	Election Day	Mail Votes	Provisional Votes
Write-In: Scattered	10	3.83%	8	2	0
Write-In: Thomas Gibson	1	0.38%	1	0	0
Write-In: Linda Vega Sirop	1	0.38%	1	0	0
Write-In: Ryan M Fay	1	0.38%	1	0	0
Write-In: Suelynn Higgins	1	0.38%	1	0	0
Write-In: Roimer Santana	1	0.38%	0	1	0
Write-In Totals	15	5.75%	12	3	0
Not Assigned	0	0.00%	0	0	0
<b>Total Votes Cast</b>	<b>15</b>	<b>5.75%</b>	<b>12</b>	<b>3</b>	<b>0</b>
Overvotes	0	0.00%	0	0	0
Undervotes	246	94.25%	173	72	1
Contest Totals	261	100.00%	185	75	1
Precincts Reporting	1 of 1				

UNOFFICIAL

3 Ballots

**JUDGE OF ELECTION Allentown 12th Ward 4th District**

Vote For 1

	TOTAL	VOTE %	Election Day	Mail Votes	Provisional Votes
Write-In: Scattered	14	4.76%	10	4	0
Write-In: Samuel Newton	2	0.68%	2	0	0
Write-In Totals	16	5.44%	12	4	0
Not Assigned	0	0.00%	0	0	0
<b>Total Votes Cast</b>	<b>16</b>	<b>5.44%</b>	<b>12</b>	<b>4</b>	<b>0</b>
Overvotes	0	0.00%	0	0	0
Undervotes	278	94.56%	184	92	2
Contest Totals	294	100.00%	196	96	2
Precincts Reporting	1 of 1				

UNOFFICIAL

2 Ballots

Summary Results Report  
MUNICIPAL GENERAL ELECTION

OFFICIAL RESULTS

November 2, 2021

Lehigh County, Pennsylvania

**JUDGE OF ELECTION Allentown 12th Ward 5th District**

Vote For 1

	TOTAL	VOTE %	Election Day	Mail Votes	Provisional Votes
Write-In: Scattered	16	7.44%	9	7	0
Write-In: Curt Bush	1	0.47%	1	0	0
Write-In Totals	17	7.91%	10	7	0
Not Assigned	0	0.00%	0	0	0
<b>Total Votes Cast</b>	<b>17</b>	<b>7.91%</b>	<b>10</b>	<b>7</b>	<b>0</b>
Overvotes	0	0.00%	0	0	0
Undervotes	198	92.09%	149	46	3
Contest Totals	215	100.00%	159	53	3
Precincts Reporting	1 of 1				

UNOFFICIAL

1 Ballot

**JUDGE OF ELECTION Allentown 13th Ward 1st District**

Vote For 1

	TOTAL	VOTE %	Election Day	Mail Votes	Provisional Votes
DEM Robert A Dougherty	167	83.08%	112	53	2
Write-In: Scattered	0	0.00%	0	0	0
Write-In Totals	0	0.00%	0	0	0
Not Assigned	0	0.00%	0	0	0
<b>Total Votes Cast</b>	<b>167</b>	<b>83.08%</b>	<b>112</b>	<b>53</b>	<b>2</b>
Overvotes	0	0.00%	0	0	0
Undervotes	34	16.92%	32	1	1
Contest Totals	201	100.00%	144	54	3
Precincts Reporting	1 of 1				

Summary Results Report  
MUNICIPAL GENERAL ELECTION

OFFICIAL RESULTS

November 2, 2021

Lehigh County, Pennsylvania

**JUDGE OF ELECTION Allentown 13th Ward 2nd District**

Vote For 1

	TOTAL	VOTE %	Election Day	Mail Votes	Provisional Votes
DEM Nicholas Butterfield	104	72.22%	77	26	1
Write-In: Scattered	6	4.17%	6	0	0
Write-In Totals	6	4.17%	6	0	0
Not Assigned	0	0.00%	0	0	0
<b>Total Votes Cast</b>	<b>110</b>	<b>76.39%</b>	<b>83</b>	<b>26</b>	<b>1</b>
Overvotes	0	0.00%	0	0	0
Undervotes	34	23.61%	30	3	1
Contest Totals	144	100.00%	113	29	2
Precincts Reporting	1 of 1				

**JUDGE OF ELECTION Allentown 13th Ward 3rd District**

Vote For 1

	TOTAL	VOTE %	Election Day	Mail Votes	Provisional Votes
Write-In: Scattered	11	5.61%	6	5	0
Write-In: Janet Ervin <b>Winner</b>	1	0.51%	1	0	0
Write-In: Fred Greene	1	0.51%	0	1	0
Write-In: Micheal Angetomes	1	0.51%	1	0	0
Write-In: Tom Kober	1	0.51%	1	0	0
Write-In: John Smith	1	0.51%	1	0	0
Write-In: Rebecca Carter	1	0.51%	1	0	0
Write-In Totals	17	8.67%	11	6	0
Not Assigned	0	0.00%	0	0	0
<b>Total Votes Cast</b>	<b>17</b>	<b>8.67%</b>	<b>11</b>	<b>6</b>	<b>0</b>
Overvotes	0	0.00%	0	0	0
Undervotes	179	91.33%	130	44	5
Contest Totals	196	100.00%	141	50	5
Precincts Reporting	1 of 1				

0 Ballots

Summary Results Report  
MUNICIPAL GENERAL ELECTION

OFFICIAL RESULTS

November 2, 2021

Lehigh County, Pennsylvania

**JUDGE OF ELECTION Allentown 13th Ward 4th District**

Vote For 1

	TOTAL	VOTE %	Election Day	Mail Votes	Provisional Votes
Write-In: Scattered	10	6.49%	9	1	0
Write-In: Antonio Ortiz <b>Winner</b>	1	0.65%	1	0	0
Write-In: Jose DeJesus Rijos	1	0.65%	1	0	0
Write-In Totals	12	7.79%	11	1	0
Not Assigned	0	0.00%	0	0	0
<b>Total Votes Cast</b>	<b>12</b>	<b>7.79%</b>	<b>11</b>	<b>1</b>	<b>0</b>
Overvotes	0	0.00%	0	0	0
Undervotes	142	92.21%	112	29	1
Contest Totals	154	100.00%	123	30	1
Precincts Reporting	1 of 1				

0 Ballots

**JUDGE OF ELECTION Allentown 14th Ward 1st District**

Vote For 1

	TOTAL	VOTE %	Election Day	Mail Votes	Provisional Votes
Write-In: Scattered	36	12.29%	27	9	0
Write-In: Sharon Livering	13	4.44%	13	0	0
Write-In Totals	49	16.72%	40	9	0
Not Assigned	0	0.00%	0	0	0
<b>Total Votes Cast</b>	<b>49</b>	<b>16.72%</b>	<b>40</b>	<b>9</b>	<b>0</b>
Overvotes	0	0.00%	0	0	0
Undervotes	244	83.28%	186	56	2
Contest Totals	293	100.00%	226	65	2
Precincts Reporting	1 of 1				

Summary Results Report  
MUNICIPAL GENERAL ELECTION

OFFICIAL RESULTS

November 2, 2021

Lehigh County, Pennsylvania

**JUDGE OF ELECTION Allentown 14th Ward 2nd District**

Vote For 1

	TOTAL	VOTE %	Election Day	Mail Votes	Provisional Votes
Write-In: Scattered	31	11.83%	24	7	0
Write-In: Angel Ortiz	4	1.53%	4	0	0
Write-In Totals	35	13.36%	28	7	0
Not Assigned	0	0.00%	0	0	0
<b>Total Votes Cast</b>	<b>35</b>	<b>13.36%</b>	<b>28</b>	<b>7</b>	<b>0</b>
Overvotes	0	0.00%	0	0	0
Undervotes	227	86.64%	158	69	0
Contest Totals	262	100.00%	186	76	0
Precincts Reporting	1 of 1				

2 Ballots

**JUDGE OF ELECTION Allentown 15th Ward 1st District**

Vote For 1

	TOTAL	VOTE %	Election Day	Mail Votes	Provisional Votes
DEM Sandra K Simon	217	74.32%	140	76	1
Write-In: Scattered	2	0.68%	2	0	0
Write-In Totals	2	0.68%	2	0	0
Not Assigned	0	0.00%	0	0	0
<b>Total Votes Cast</b>	<b>219</b>	<b>75.00%</b>	<b>142</b>	<b>76</b>	<b>1</b>
Overvotes	0	0.00%	0	0	0
Undervotes	73	25.00%	64	9	0
Contest Totals	292	100.00%	206	85	1
Precincts Reporting	1 of 1				

Summary Results Report  
MUNICIPAL GENERAL ELECTION

OFFICIAL RESULTS

November 2, 2021

Lehigh County, Pennsylvania

**JUDGE OF ELECTION Allentown 15th Ward 2nd District**

Vote For 1

	TOTAL	VOTE %	Election Day	Mail Votes	Provisional Votes
Write-In: Scattered	39	12.15%	32	7	0
Write-In: Mark Bogunovich	2	0.62%	0	2	0
Write-In Totals	41	12.77%	32	9	0
Not Assigned	0	0.00%	0	0	0
<b>Total Votes Cast</b>	<b>41</b>	<b>12.77%</b>	<b>32</b>	<b>9</b>	<b>0</b>
Overvotes	0	0.00%	0	0	0
Undervotes	280	87.23%	204	74	2
Contest Totals	321	100.00%	236	83	2
Precincts Reporting	1 of 1				

UNOFFICIAL

2 Ballots

**JUDGE OF ELECTION Allentown 15th Ward 3rd District**

Vote For 1

	TOTAL	VOTE %	Election Day	Mail Votes	Provisional Votes
Write-In: Scattered	28	8.43%	20	8	0
Write-In: Ce-Ce Gerlich	2	0.60%	0	2	0
Write-In Totals	30	9.04%	20	10	0
Not Assigned	0	0.00%	0	0	0
<b>Total Votes Cast</b>	<b>30</b>	<b>9.04%</b>	<b>20</b>	<b>10</b>	<b>0</b>
Overvotes	0	0.00%	0	0	0
Undervotes	302	90.96%	191	108	3
Contest Totals	332	100.00%	211	118	3
Precincts Reporting	1 of 1				

UNOFFICIAL

3 Ballots

Summary Results Report  
MUNICIPAL GENERAL ELECTION

OFFICIAL RESULTS

November 2, 2021

Lehigh County, Pennsylvania

**JUDGE OF ELECTION Allentown 15th Ward 4th District**

Vote For 1

	TOTAL	VOTE %	Election Day	Mail Votes	Provisional Votes
Write-In: Scattered	17	9.19%	14	3	0
Write-In: Alex Torres	1	0.54%	1	0	0
Write-In Totals	18	9.73%	15	3	0
Not Assigned	0	0.00%	0	0	0
<b>Total Votes Cast</b>	<b>18</b>	<b>9.73%</b>	<b>15</b>	<b>3</b>	<b>0</b>
Overvotes	0	0.00%	0	0	0
Undervotes	167	90.27%	114	52	1
Contest Totals	185	100.00%	129	55	1
Precincts Reporting	1 of 1				

UNOFFICIAL

1 Ballot

**JUDGE OF ELECTION Allentown 16th Ward 1st District**

Vote For 1

	TOTAL	VOTE %	Election Day	Mail Votes	Provisional Votes
Write-In: Scattered	14	6.03%	12	2	0
Write-In: Ray O'Connell	1	0.43%	0	1	0
Write-In: Emigddio Calle	1	0.43%	1	0	0
Write-In: Chris Hall	1	0.43%	1	0	0
Write-In: Mary Jo Warmkessel	1	0.43%	1	0	0
Write-In: Matt Murdock	1	0.43%	1	0	0
Write-In Totals	19	8.19%	16	3	0
Not Assigned	0	0.00%	0	0	0
<b>Total Votes Cast</b>	<b>19</b>	<b>8.19%</b>	<b>16</b>	<b>3</b>	<b>0</b>
Overvotes	0	0.00%	0	0	0
Undervotes	213	91.81%	145	64	4
Contest Totals	232	100.00%	161	67	4
Precincts Reporting	1 of 1				

UNOFFICIAL

2 Ballots

Summary Results Report  
MUNICIPAL GENERAL ELECTION

OFFICIAL RESULTS

November 2, 2021

Lehigh County, Pennsylvania

**JUDGE OF ELECTION Allentown 16th Ward 2nd District**

Vote For 1

	TOTAL	VOTE %	Election Day	Mail Votes	Provisional Votes
Write-In: Scattered	34	8.42%	23	10	1
Write-In: Fred Banuelos	2	0.50%	2	0	0
Write-In: Ashleigh Strange	2	0.50%	1	1	0
Write-In Totals	38	9.41%	26	11	1
Not Assigned	0	0.00%	0	0	0
<b>Total Votes Cast</b>	<b>38</b>	<b>9.41%</b>	<b>26</b>	<b>11</b>	<b>1</b>
Overvotes	0	0.00%	0	0	0
Undervotes	366	90.59%	227	135	4
Contest Totals	404	100.00%	253	146	5
Precincts Reporting	1 of 1				

UNOFFICIAL  
4 Ballots

**JUDGE OF ELECTION Allentown 17th Ward 1st District**

Vote For 1

	TOTAL	VOTE %	Election Day	Mail Votes	Provisional Votes
Write-In: Scattered	21	7.05%	13	8	0
Write-In: Daniel Quinones	2	0.67%	2	0	0
Write-In: Ray O'Connell <b>Winner</b>	2	0.67%	0	2	0
Write-In Totals	25	8.39%	15	10	0
Not Assigned	0	0.00%	0	0	0
<b>Total Votes Cast</b>	<b>25</b>	<b>8.39%</b>	<b>15</b>	<b>10</b>	<b>0</b>
Overvotes	0	0.00%	0	0	0
Undervotes	273	91.61%	178	91	4
Contest Totals	298	100.00%	193	101	4
Precincts Reporting	1 of 1				

0 Ballots

Summary Results Report  
MUNICIPAL GENERAL ELECTION

OFFICIAL RESULTS

November 2, 2021

Lehigh County, Pennsylvania

**JUDGE OF ELECTION Allentown 17th Ward 2nd District**

Vote For 1

	TOTAL	VOTE %	Election Day	Mail Votes	Provisional Votes
Write-In: Scattered	13	3.50%	7	5	1
Write-In: Samuel Rakouski	1	0.27%	1	0	0
Write-In: Donna Nickel	1	0.27%	1	0	0
Write-In: Celeste Dee	1	0.27%	1	0	0
Write-In: Joe McMahon	1	0.27%	0	1	0
Write-In: Ray O'Connell	1	0.27%	1	0	0
Write-In: Fred Koons	1	0.27%	1	0	0
Write-In: Aaron Todrin	1	0.27%	1	0	0
Write-In: Janine Vioalui	1	0.27%	1	0	0
Write-In Totals	21	5.66%	14	6	1
Not Assigned	0	0.00%	0	0	0
<b>Total Votes Cast</b>	<b>21</b>	<b>5.66%</b>	<b>14</b>	<b>6</b>	<b>1</b>
Overvotes	0	0.00%	0	0	0
Undervotes	350	94.34%	233	114	3
Contest Totals	371	100.00%	247	120	4
Precincts Reporting	1 of 1				

UNOFFICIAL

1 Ballot

Summary Results Report  
MUNICIPAL GENERAL ELECTION

OFFICIAL RESULTS

November 2, 2021

Lehigh County, Pennsylvania

**JUDGE OF ELECTION Allentown 17th Ward 3rd District**

Vote For 1

	TOTAL	VOTE %	Election Day	Mail Votes	Provisional Votes
Write-In: Scattered	20	4.77%	14	6	0
Write-In: Ray O'Connell	2	0.48%	2	0	0
Write-In: William V McCarty	2	0.48%	0	2	0
Write-In Totals	24	5.73%	16	8	0
Not Assigned	0	0.00%	0	0	0
<b>Total Votes Cast</b>	<b>24</b>	<b>5.73%</b>	<b>16</b>	<b>8</b>	<b>0</b>
Overvotes	0	0.00%	0	0	0
Undervotes	395	94.27%	233	157	5
Contest Totals	419	100.00%	249	165	5
Precincts Reporting	1 of 1				

UNOFFICIAL

2 Ballots

**JUDGE OF ELECTION Allentown 17th Ward 4th District**

Vote For 1

	TOTAL	VOTE %	Election Day	Mail Votes	Provisional Votes
DEM Keith B Wexler	720	69.30%	337	374	9
Write-In: Scattered	15	1.44%	10	4	1
Write-In Totals	15	1.44%	10	4	1
Not Assigned	0	0.00%	0	0	0
<b>Total Votes Cast</b>	<b>735</b>	<b>70.74%</b>	<b>347</b>	<b>378</b>	<b>10</b>
Overvotes	1	0.10%	0	1	0
Undervotes	303	29.16%	236	62	5
Contest Totals	1,039	100.00%	583	441	15
Precincts Reporting	2 of 2				

Summary Results Report  
MUNICIPAL GENERAL ELECTION

OFFICIAL RESULTS

November 2, 2021

Lehigh County, Pennsylvania

**JUDGE OF ELECTION Allentown 18th Ward 1st District**

Vote For 1

	TOTAL	VOTE %	Election Day	Mail Votes	Provisional Votes
DEM Susanne Mayer Kusterer	252	71.39%	156	93	3
Write-In: Scattered	3	0.85%	1	2	0
Write-In Totals	3	0.85%	1	2	0
Not Assigned	0	0.00%	0	0	0
<b>Total Votes Cast</b>	<b>255</b>	<b>72.24%</b>	<b>157</b>	<b>95</b>	<b>3</b>
Overvotes	0	0.00%	0	0	0
Undervotes	98	27.76%	84	14	0
Contest Totals	353	100.00%	241	109	3
Precincts Reporting	1 of 1				

**JUDGE OF ELECTION Allentown 18th Ward 2nd District**

Vote For 1

	TOTAL	VOTE %	Election Day	Mail Votes	Provisional Votes
Write-In: Scattered	26	5.50%	21	5	0
Write-In: Destiny Maldonado	2	0.42%	2	0	0
Write-In Totals	28	5.92%	23	5	0
Not Assigned	0	0.00%	0	0	0
<b>Total Votes Cast</b>	<b>28</b>	<b>5.92%</b>	<b>23</b>	<b>5</b>	<b>0</b>
Overvotes	0	0.00%	0	0	0
Undervotes	445	94.08%	309	132	4
Contest Totals	473	100.00%	332	137	4
Precincts Reporting	2 of 2				

UNOFFICIAL

1 Ballot

Summary Results Report  
MUNICIPAL GENERAL ELECTION

OFFICIAL RESULTS

November 2, 2021

Lehigh County, Pennsylvania

**JUDGE OF ELECTION Allentown 19th Ward 1st District**

Vote For 1

	TOTAL	VOTE %	Election Day	Mail Votes	Provisional Votes
Write-In: Scattered	19	8.92%	13	6	0
Write-In: Brenda Fernandez	2	0.94%	0	2	0
Write-In Totals	21	9.86%	13	8	0
Not Assigned	0	0.00%	0	0	0
<b>Total Votes Cast</b>	<b>21</b>	<b>9.86%</b>	<b>13</b>	<b>8</b>	<b>0</b>
Overvotes	0	0.00%	0	0	0
Undervotes	192	90.14%	120	70	2
Contest Totals	213	100.00%	133	78	2
Precincts Reporting	1 of 1				

UNOFFICIAL

1 Ballot

**JUDGE OF ELECTION Allentown 19th Ward 2nd District**

Vote For 1

	TOTAL	VOTE %	Election Day	Mail Votes	Provisional Votes
Write-In: Scattered	14	5.28%	8	6	0
Write-In: Vikki Geist	1	0.38%	0	1	0
Write-In: Frank Grate	1	0.38%	0	1	0
Write-In: Mark Moore	1	0.38%	0	1	0
Write-In: Abba Manawej	1	0.38%	1	0	0
Write-In Totals	18	6.79%	9	9	0
Not Assigned	0	0.00%	0	0	0
<b>Total Votes Cast</b>	<b>18</b>	<b>6.79%</b>	<b>9</b>	<b>9</b>	<b>0</b>
Overvotes	0	0.00%	0	0	0
Undervotes	247	93.21%	165	77	5
Contest Totals	265	100.00%	174	86	5
Precincts Reporting	1 of 1				

UNOFFICIAL

3 Ballots

Summary Results Report  
MUNICIPAL GENERAL ELECTION

OFFICIAL RESULTS

November 2, 2021

Lehigh County, Pennsylvania

**JUDGE OF ELECTION Allentown 19th Ward 3rd District**

Vote For 1

	TOTAL	VOTE %	Election Day	Mail Votes	Provisional Votes
Write-In: Scattered	16	6.64%	14	2	0
Write-In: Elwood Bittner	1	0.41%	0	1	0
Write-In: Joseph E Hoffman	1	0.41%	1	0	0
Write-In: John Worknin	1	0.41%	0	1	0
Write-In: Timothy P Sullivan	1	0.41%	1	0	0
Write-In: Timothy Anger	1	0.41%	1	0	0
Write-In: Victoria Salazar	1	0.41%	1	0	0
Write-In Totals	22	9.13%	18	4	0
Not Assigned	0	0.00%	0	0	0
<b>Total Votes Cast</b>	<b>22</b>	<b>9.13%</b>	<b>18</b>	<b>4</b>	<b>0</b>
Overvotes	0	0.00%	0	0	0
Undervotes	219	90.87%	160	57	2
Contest Totals	241	100.00%	178	61	2
Precincts Reporting	1 of 1				

UNOFFICIAL

2 Ballots

**JUDGE OF ELECTION Allentown 19th Ward 4th District**

Vote For 1

	TOTAL	VOTE %	Election Day	Mail Votes	Provisional Votes
Write-In: Scattered	14	7.65%	10	4	0
Write-In: Danielle Wertz	1	0.55%	1	0	0
Write-In Totals	15	8.20%	11	4	0
Not Assigned	0	0.00%	0	0	0
<b>Total Votes Cast</b>	<b>15</b>	<b>8.20%</b>	<b>11</b>	<b>4</b>	<b>0</b>
Overvotes	0	0.00%	0	0	0
Undervotes	168	91.80%	113	53	2
Contest Totals	183	100.00%	124	57	2
Precincts Reporting	1 of 1				

UNOFFICIAL

2 Ballots

Summary Results Report  
MUNICIPAL GENERAL ELECTION

OFFICIAL RESULTS

November 2, 2021

Lehigh County, Pennsylvania

JUDGE OF ELECTION Allentown 19th Ward 5th District

Vote For 1

	TOTAL	VOTE %	Election Day	Mail Votes	Provisional Votes
Write-In: Scattered	23	6.74%	16	7	0
Write-In: Jeffery McGinley	1	0.29%	0	1	0
Write-In Totals	24	7.04%	16	8	0
Not Assigned	0	0.00%	0	0	0
<b>Total Votes Cast</b>	<b>24</b>	<b>7.04%</b>	<b>16</b>	<b>8</b>	<b>0</b>
Overvotes	0	0.00%	0	0	0
Undervotes	317	92.96%	202	110	5
Contest Totals	341	100.00%	218	118	5
Precincts Reporting	2 of 2				

0 Ballots

JUDGE OF ELECTION Allentown 19th Ward 6th District

Vote For 1

	TOTAL	VOTE %	Election Day	Mail Votes	Provisional Votes
Write-In: Scattered	35	9.62%	23	10	2
Write-In: Karen Johnson	6	1.65%	6	0	0
Write-In Totals	41	11.26%	29	10	2
Not Assigned	0	0.00%	0	0	0
<b>Total Votes Cast</b>	<b>41</b>	<b>11.26%</b>	<b>29</b>	<b>10</b>	<b>2</b>
Overvotes	0	0.00%	0	0	0
Undervotes	323	88.74%	189	132	2
Contest Totals	364	100.00%	218	142	4
Precincts Reporting	1 of 1				

4 Ballots

Summary Results Report  
MUNICIPAL GENERAL ELECTION

OFFICIAL RESULTS

November 2, 2021

Lehigh County, Pennsylvania

**JUDGE OF ELECTION Bethlehem 10th Ward**

Vote For 1

	TOTAL	VOTE %	Election Day	Mail Votes	Provisional Votes
Write-In: Scattered	21	6.44%	15	6	0
Write-In: Marci Intrepido	3	0.92%	3	0	0
Write-In Totals	24	7.36%	18	6	0
Not Assigned	0	0.00%	0	0	0
<b>Total Votes Cast</b>	<b>24</b>	<b>7.36%</b>	<b>18</b>	<b>6</b>	<b>0</b>
Overvotes	0	0.00%	0	0	0
Undervotes	302	92.64%	192	107	3
Contest Totals	326	100.00%	210	113	3
Precincts Reporting	1 of 1				

UNOFFICIAL

2 Ballots

**JUDGE OF ELECTION Bethlehem 11th Ward**

Vote For 1

	TOTAL	VOTE %	Election Day	Mail Votes	Provisional Votes
Write-In: Scattered	6	2.90%	5	1	0
Write-In: John Smith	1	0.48%	1	0	0
Write-In: Ostomy Matthew	1	0.48%	1	0	0
Write-In: Eric Garger	1	0.48%	1	0	0
Write-In: Bryan Bokan	1	0.48%	0	1	0
Write-In: Chris Maurer	1	0.48%	0	1	0
Write-In Totals	11	5.31%	8	3	0
Not Assigned	0	0.00%	0	0	0
<b>Total Votes Cast</b>	<b>11</b>	<b>5.31%</b>	<b>8</b>	<b>3</b>	<b>0</b>
Overvotes	0	0.00%	0	0	0
Undervotes	196	94.69%	160	34	2
Contest Totals	207	100.00%	168	37	2
Precincts Reporting	1 of 1				

UNOFFICIAL

2 Ballots

Summary Results Report  
MUNICIPAL GENERAL ELECTION

OFFICIAL RESULTS

November 2, 2021

Lehigh County, Pennsylvania

JUDGE OF ELECTION Bethlehem 12th Ward 1st District

Vote For 1

	TOTAL	VOTE %	Election Day	Mail Votes	Provisional Votes
Write-In: Scattered	19	7.60%	17	2	0
Write-In: Jillian Krill	4	1.60%	4	0	0
Write-In Totals	23	9.20%	21	2	0
Not Assigned	0	0.00%	0	0	0
<b>Total Votes Cast</b>	<b>23</b>	<b>9.20%</b>	<b>21</b>	<b>2</b>	<b>0</b>
Overvotes	0	0.00%	0	0	0
Undervotes	227	90.80%	166	57	4
Contest Totals	250	100.00%	187	59	4
Precincts Reporting	1 of 1				

1 Ballot

JUDGE OF ELECTION Bethlehem 12th Ward 2nd District

Vote For 1

	TOTAL	VOTE %	Election Day	Mail Votes	Provisional Votes
DEM Brooke S McDermott	263	76.90%	178	82	3
Write-In: Scattered	4	1.17%	4	0	0
Write-In Totals	4	1.17%	4	0	0
Not Assigned	0	0.00%	0	0	0
<b>Total Votes Cast</b>	<b>267</b>	<b>78.07%</b>	<b>182</b>	<b>82</b>	<b>3</b>
Overvotes	0	0.00%	0	0	0
Undervotes	75	21.93%	61	14	0
Contest Totals	342	100.00%	243	96	3
Precincts Reporting	1 of 1				

Summary Results Report  
MUNICIPAL GENERAL ELECTION

OFFICIAL RESULTS

November 2, 2021

Lehigh County, Pennsylvania

**JUDGE OF ELECTION Bethlehem 13th Ward 1st District**

Vote For 1

	TOTAL	VOTE %	Election Day	Mail Votes	Provisional Votes
Write-In: Scattered	32	7.62%	22	10	0
Write-In: Rosa Maria Donchez	2	0.48%	2	0	0
Write-In: Dana Grubb	2	0.48%	0	2	0
Write-In: Deborah Hines	2	0.48%	0	2	0
Write-In Totals	38	9.05%	24	14	0
Not Assigned	0	0.00%	0	0	0
<b>Total Votes Cast</b>	<b>38</b>	<b>9.05%</b>	<b>24</b>	<b>14</b>	<b>0</b>
Overvotes	0	0.00%	0	0	0
Undervotes	382	90.95%	267	113	2
Contest Totals	420	100.00%	291	127	2
Precincts Reporting	1 of 1				

UNOFFICIAL

1 Ballot

**JUDGE OF ELECTION Bethlehem 13th Ward 2nd District**

Vote For 1

	TOTAL	VOTE %	Election Day	Mail Votes	Provisional Votes
Write-In: Scattered	35	9.72%	24	11	0
Write-In: Mark Moss	5	1.39%	2	2	1
Write-In Totals	40	11.11%	26	13	1
Not Assigned	0	0.00%	0	0	0
<b>Total Votes Cast</b>	<b>40</b>	<b>11.11%</b>	<b>26</b>	<b>13</b>	<b>1</b>
Overvotes	0	0.00%	0	0	0
Undervotes	320	88.89%	236	79	5
Contest Totals	360	100.00%	262	92	6
Precincts Reporting	1 of 1				

1 Ballot

Summary Results Report  
MUNICIPAL GENERAL ELECTION

OFFICIAL RESULTS

November 2, 2021

Lehigh County, Pennsylvania

**JUDGE OF ELECTION Bethlehem 13th Ward 3rd District**

Vote For 1

	TOTAL	VOTE %	Election Day	Mail Votes	Provisional Votes
DEM Denise Stangl	262	71.20%	142	120	0
Write-In: Scattered	2	0.54%	1	1	0
Write-In Totals	2	0.54%	1	1	0
Not Assigned	0	0.00%	0	0	0
<b>Total Votes Cast</b>	<b>264</b>	<b>71.74%</b>	<b>143</b>	<b>121</b>	<b>0</b>
Overvotes	0	0.00%	0	0	0
Undervotes	104	28.26%	85	19	0
Contest Totals	368	100.00%	228	140	0
Precincts Reporting	1 of 1				

**JUDGE OF ELECTION Bethlehem 13th Ward 4th District**

Vote For 1

	TOTAL	VOTE %	Election Day	Mail Votes	Provisional Votes
DEM John Fenstermacher	401	76.67%	263	135	3
Write-In: Scattered	4	0.76%	3	1	0
Write-In Totals	4	0.76%	3	1	0
Not Assigned	0	0.00%	0	0	0
<b>Total Votes Cast</b>	<b>405</b>	<b>77.44%</b>	<b>266</b>	<b>136</b>	<b>3</b>
Overvotes	0	0.00%	0	0	0
Undervotes	118	22.56%	104	14	0
Contest Totals	523	100.00%	370	150	3
Precincts Reporting	1 of 1				

Summary Results Report  
MUNICIPAL GENERAL ELECTION

OFFICIAL RESULTS

November 2, 2021

Lehigh County, Pennsylvania

JUDGE OF ELECTION Bethlehem 13th Ward 5th District

Vote For 1

	TOTAL	VOTE %	Election Day	Mail Votes	Provisional Votes
Write-In: Scattered	12	3.23%	8	4	0
Write-In: Mark Moss	2	0.54%	0	2	0
Write-In: Kerry Hirkok	1	0.27%	1	0	0
Write-In: Richard Head	1	0.27%	1	0	0
Write-In: Josh Bees	1	0.27%	1	0	0
Write-In: Marilyn Kery-Couotta	1	0.27%	1	0	0
Write-In: Gerald Korb	1	0.27%	1	0	0
Write-In: Drew Crompton	1	0.27%	1	0	0
Write-In: Sarah Hamric	1	0.27%	1	0	0
Write-In: Anthony Zullo	1	0.27%	1	0	0
Write-In: James W Kresge	1	0.27%	1	0	0
Write-In: Emily Bogunovich	1	0.27%	1	0	0
Write-In: Rew Weaver	1	0.27%	1	0	0
Write-In: Patricia Fielding	1	0.27%	0	1	0
Write-In: Ryan Stark	1	0.27%	0	1	0
Write-In: John Fetterman	1	0.27%	0	1	0
Write-In Totals	28	7.55%	19	9	0
Not Assigned	0	0.00%	0	0	0
<b>Total Votes Cast</b>	<b>28</b>	<b>7.55%</b>	<b>19</b>	<b>9</b>	<b>0</b>
Overvotes	0	0.00%	0	0	0
Undervotes	343	92.45%	234	105	4
Contest Totals	371	100.00%	253	114	4
Precincts Reporting	1 of 1				

0 Ballots

Summary Results Report  
MUNICIPAL GENERAL ELECTION

OFFICIAL RESULTS

November 2, 2021

Lehigh County, Pennsylvania

**JUDGE OF ELECTION Bethlehem 13th Ward 6th District**

Vote For 1

	TOTAL	VOTE %	Election Day	Mail Votes	Provisional Votes
Write-In: Scattered	24	8.16%	18	6	0
Write-In: J William Reynolds	2	0.68%	0	2	0
Write-In Totals	26	8.84%	18	8	0
Not Assigned	0	0.00%	0	0	0
<b>Total Votes Cast</b>	<b>26</b>	<b>8.84%</b>	<b>18</b>	<b>8</b>	<b>0</b>
Overvotes	0	0.00%	0	0	0
Undervotes	268	91.16%	189	78	1
Contest Totals	294	100.00%	207	86	1
Precincts Reporting	1 of 1				

0 Ballots

**JUDGE OF ELECTION Bethlehem 13th Ward 7th District**

Vote For 1

	TOTAL	VOTE %	Election Day	Mail Votes	Provisional Votes
Write-In: Scattered	22	7.61%	12	8	2
Write-In: Devin Brunges	2	0.69%	2	0	0
Write-In Totals	24	8.30%	14	8	2
Not Assigned	0	0.00%	0	0	0
<b>Total Votes Cast</b>	<b>24</b>	<b>8.30%</b>	<b>14</b>	<b>8</b>	<b>2</b>
Overvotes	0	0.00%	0	0	0
Undervotes	265	91.70%	170	93	2
Contest Totals	289	100.00%	184	101	4
Precincts Reporting	1 of 1				

UNOFFICIAL

3 Ballots

Summary Results Report  
MUNICIPAL GENERAL ELECTION

OFFICIAL RESULTS

November 2, 2021

Lehigh County, Pennsylvania

**JUDGE OF ELECTION Bethlehem 13th Ward 8th District**

Vote For 1

	TOTAL	VOTE %	Election Day	Mail Votes	Provisional Votes
Write-In: Scattered	42	12.65%	23	18	1
Write-In: Sean Keitsnyder	3	0.90%	3	0	0
Write-In Totals	45	13.55%	26	18	1
Not Assigned	0	0.00%	0	0	0
<b>Total Votes Cast</b>	<b>45</b>	<b>13.55%</b>	<b>26</b>	<b>18</b>	<b>1</b>
Overvotes	0	0.00%	0	0	0
Undervotes	287	86.45%	170	117	0
Contest Totals	332	100.00%	196	135	1
Precincts Reporting	1 of 1				

UNOFFICIAL

2 Ballots

**JUDGE OF ELECTION Alburdis**

Vote For 1

	TOTAL	VOTE %	Election Day	Mail Votes	Provisional Votes
Write-In: Scattered	38	7.88%	33	4	1
Write-In: Margaret Buss	9	1.87%	9	0	0
Write-In Totals	47	9.75%	42	4	1
Not Assigned	0	0.00%	0	0	0
<b>Total Votes Cast</b>	<b>47</b>	<b>9.75%</b>	<b>42</b>	<b>4</b>	<b>1</b>
Overvotes	0	0.00%	0	0	0
Undervotes	435	90.25%	347	81	7
Contest Totals	482	100.00%	389	85	8
Precincts Reporting	1 of 1				

Summary Results Report  
MUNICIPAL GENERAL ELECTION

OFFICIAL RESULTS

November 2, 2021

Lehigh County, Pennsylvania

**JUDGE OF ELECTION Catasauqua 1st District**

Vote For 1

	TOTAL	VOTE %	Election Day	Mail Votes	Provisional Votes
Write-In: Scattered	30	8.09%	25	5	0
Write-In: Richard Silvoy	3	0.81%	3	0	0
Write-In Totals	33	8.89%	28	5	0
Not Assigned	0	0.00%	0	0	0
<b>Total Votes Cast</b>	<b>33</b>	<b>8.89%</b>	<b>28</b>	<b>5</b>	<b>0</b>
Overvotes	0	0.00%	0	0	0
Undervotes	338	91.11%	257	81	0
Contest Totals	371	100.00%	285	86	0
Precincts Reporting	1 of 1				

0 Ballots

**JUDGE OF ELECTION Catasauqua 2nd District**

Vote For 1

	TOTAL	VOTE %	Election Day	Mail Votes	Provisional Votes
Write-In: Scattered	26	7.24%	25	1	0
Write-In: Richard Silvoy	2	0.56%	1	1	0
Write-In: Matt Deist	2	0.56%	2	0	0
Write-In: Kimberly Gable	2	0.56%	2	0	0
Write-In Totals	32	8.91%	30	2	0
Not Assigned	0	0.00%	0	0	0
<b>Total Votes Cast</b>	<b>32</b>	<b>8.91%</b>	<b>30</b>	<b>2</b>	<b>0</b>
Overvotes	0	0.00%	0	0	0
Undervotes	327	91.09%	266	61	0
Contest Totals	359	100.00%	296	63	0
Precincts Reporting	1 of 1				

UNOFFICIAL

5 Ballots

Summary Results Report  
MUNICIPAL GENERAL ELECTION

OFFICIAL RESULTS

November 2, 2021

Lehigh County, Pennsylvania

**JUDGE OF ELECTION Catasauqua 3rd District**

Vote For 1

	TOTAL	VOTE %	Election Day	Mail Votes	Provisional Votes
Write-In: Scattered	25	5.91%	23	2	0
Write-In: Louie Draxler	5	1.18%	5	0	0
Write-In Totals	30	7.09%	28	2	0
Not Assigned	0	0.00%	0	0	0
<b>Total Votes Cast</b>	<b>30</b>	<b>7.09%</b>	<b>28</b>	<b>2</b>	<b>0</b>
Overvotes	0	0.00%	0	0	0
Undervotes	393	92.91%	267	123	3
Contest Totals	423	100.00%	295	125	3
Precincts Reporting	1 of 1				

2 Ballots

**JUDGE OF ELECTION Coopersburg**

Vote For 1

	TOTAL	VOTE %	Election Day	Mail Votes	Provisional Votes
Write-In: Scattered	41	6.03%	29	12	0
Write-In: Katherine Moyer	7	1.03%	6	1	0
Write-In: Richard Nalichowski	3	0.44%	1	2	0
Write-In Totals	51	7.50%	36	15	0
Not Assigned	0	0.00%	0	0	0
<b>Total Votes Cast</b>	<b>51</b>	<b>7.50%</b>	<b>36</b>	<b>15</b>	<b>0</b>
Overvotes	0	0.00%	0	0	0
Undervotes	629	92.50%	490	138	1
Contest Totals	680	100.00%	526	153	1
Precincts Reporting	1 of 1				

3 Ballots

Summary Results Report  
MUNICIPAL GENERAL ELECTION

OFFICIAL RESULTS

November 2, 2021

Lehigh County, Pennsylvania

**JUDGE OF ELECTION Coplay 1st District**

Vote For 1

	TOTAL	VOTE %	Election Day	Mail Votes	Provisional Votes
Write-In: Scattered	22	7.17%	18	3	1
Write-In: James Semler	4	1.30%	2	2	0
Write-In Totals	26	8.47%	20	5	1
Not Assigned	0	0.00%	0	0	0
<b>Total Votes Cast</b>	<b>26</b>	<b>8.47%</b>	<b>20</b>	<b>5</b>	<b>1</b>
Overvotes	0	0.00%	0	0	0
Undervotes	281	91.53%	213	67	1
Contest Totals	307	100.00%	233	72	2
Precincts Reporting	1 of 1				

0 Ballots

**JUDGE OF ELECTION Coplay 2nd District**

Vote For 1

	TOTAL	VOTE %	Election Day	Mail Votes	Provisional Votes
DEM Beverly Miller	264	67.87%	192	71	1
Write-In: Scattered	8	2.06%	8	0	0
Write-In Totals	8	2.06%	8	0	0
Not Assigned	0	0.00%	0	0	0
<b>Total Votes Cast</b>	<b>272</b>	<b>69.92%</b>	<b>200</b>	<b>71</b>	<b>1</b>
Overvotes	0	0.00%	0	0	0
Undervotes	117	30.08%	103	14	0
Contest Totals	389	100.00%	303	85	1
Precincts Reporting	1 of 1				

Summary Results Report  
MUNICIPAL GENERAL ELECTION

OFFICIAL RESULTS

November 2, 2021

Lehigh County, Pennsylvania

**JUDGE OF ELECTION Emmaus 1st District**

Vote For 1

	TOTAL	VOTE %	Election Day	Mail Votes	Provisional Votes
Write-In: Scattered	33	8.11%	30	2	1
Write-In: Connie Yarema	5	1.23%	5	0	0
Write-In Totals	38	9.34%	35	2	1
Not Assigned	0	0.00%	0	0	0
<b>Total Votes Cast</b>	<b>38</b>	<b>9.34%</b>	<b>35</b>	<b>2</b>	<b>1</b>
Overvotes	0	0.00%	0	0	0
Undervotes	369	90.66%	275	87	7
Contest Totals	407	100.00%	310	89	8
Precincts Reporting	1 of 1				

1 Ballot

**JUDGE OF ELECTION Emmaus 2nd District**

Vote For 1

	TOTAL	VOTE %	Election Day	Mail Votes	Provisional Votes
REP David K Schlonecker	290	66.67%	233	51	6
Write-In: Scattered	14	3.22%	7	7	0
Write-In Totals	14	3.22%	7	7	0
Not Assigned	0	0.00%	0	0	0
<b>Total Votes Cast</b>	<b>304</b>	<b>69.89%</b>	<b>240</b>	<b>58</b>	<b>6</b>
Overvotes	0	0.00%	0	0	0
Undervotes	131	30.11%	76	53	2
Contest Totals	435	100.00%	316	111	8
Precincts Reporting	1 of 1				

Summary Results Report  
MUNICIPAL GENERAL ELECTION

OFFICIAL RESULTS

November 2, 2021

Lehigh County, Pennsylvania

**JUDGE OF ELECTION Emmaus 3rd District**

Vote For 1

	TOTAL	VOTE %	Election Day	Mail Votes	Provisional Votes
Write-In: Scattered	40	8.05%	25	14	1
Write-In: Jonathan Harada	5	1.01%	5	0	0
Write-In: Pamela Schiaffo <b>Winner</b>	5	1.01%	4	1	0
Write-In Totals	50	10.06%	34	15	1
Not Assigned	0	0.00%	0	0	0
<b>Total Votes Cast</b>	<b>50</b>	<b>10.06%</b>	<b>34</b>	<b>15</b>	<b>1</b>
Overvotes	0	0.00%	0	0	0
Undervotes	447	89.94%	317	129	1
Contest Totals	497	100.00%	351	144	2
Precincts Reporting	1 of 1				

0 Ballots

**JUDGE OF ELECTION Emmaus 4th District**

Vote For 1

	TOTAL	VOTE %	Election Day	Mail Votes	Provisional Votes
Write-In: Scattered	25	5.81%	19	6	0
Write-In: Susan Kart	3	0.70%	3	0	0
Write-In Totals	28	6.51%	22	6	0
Not Assigned	0	0.00%	0	0	0
<b>Total Votes Cast</b>	<b>28</b>	<b>6.51%</b>	<b>22</b>	<b>6</b>	<b>0</b>
Overvotes	0	0.00%	0	0	0
Undervotes	402	93.49%	288	113	1
Contest Totals	430	100.00%	310	119	1
Precincts Reporting	1 of 1				

0 Ballots

Summary Results Report  
MUNICIPAL GENERAL ELECTION

OFFICIAL RESULTS

November 2, 2021

Lehigh County, Pennsylvania

**JUDGE OF ELECTION Emmaus 5th District**

Vote For 1

	TOTAL	VOTE %	Election Day	Mail Votes	Provisional Votes
Write-In: Scattered	26	7.58%	22	4	0
Write-In: Alexandra Racines	4	1.17%	4	0	0
Write-In Totals	30	8.75%	26	4	0
Not Assigned	0	0.00%	0	0	0
<b>Total Votes Cast</b>	<b>30</b>	<b>8.75%</b>	<b>26</b>	<b>4</b>	<b>0</b>
Overvotes	0	0.00%	0	0	0
Undervotes	313	91.25%	244	65	4
Contest Totals	343	100.00%	270	69	4
Precincts Reporting	1 of 1				

1 Ballot

**JUDGE OF ELECTION Emmaus 6th District**

Vote For 1

	TOTAL	VOTE %	Election Day	Mail Votes	Provisional Votes
Write-In: Scattered	27	4.17%	25	1	1
Write-In: Chris Gigler	2	0.31%	2	0	0
Write-In Totals	29	4.48%	27	1	1
Not Assigned	0	0.00%	0	0	0
<b>Total Votes Cast</b>	<b>29</b>	<b>4.48%</b>	<b>27</b>	<b>1</b>	<b>1</b>
Overvotes	0	0.00%	0	0	0
Undervotes	619	95.52%	418	199	2
Contest Totals	648	100.00%	445	200	3
Precincts Reporting	1 of 1				

0 Ballots

Summary Results Report  
MUNICIPAL GENERAL ELECTION

OFFICIAL RESULTS

November 2, 2021

Lehigh County, Pennsylvania

**JUDGE OF ELECTION Fountain Hill 1st District**

Vote For 1

	TOTAL	VOTE %	Election Day	Mail Votes	Provisional Votes
DEM J Tim Freeman	212	78.23%	119	91	2
Write-In: Scattered	3	1.11%	3	0	0
Write-In Totals	3	1.11%	3	0	0
Not Assigned	0	0.00%	0	0	0
<b>Total Votes Cast</b>	<b>215</b>	<b>79.34%</b>	<b>122</b>	<b>91</b>	<b>2</b>
Overvotes	0	0.00%	0	0	0
Undervotes	56	20.66%	49	7	0
Contest Totals	271	100.00%	171	98	2
Precincts Reporting	1 of 1				

**JUDGE OF ELECTION Fountain Hill 2nd District**

Vote For 1

	TOTAL	VOTE %	Election Day	Mail Votes	Provisional Votes
DEM Giuseppe Parascandolo	165	68.75%	109	55	1
Write-In: Scattered	2	0.83%	2	0	0
Write-In Totals	2	0.83%	2	0	0
Not Assigned	0	0.00%	0	0	0
<b>Total Votes Cast</b>	<b>167</b>	<b>69.58%</b>	<b>111</b>	<b>55</b>	<b>1</b>
Overvotes	0	0.00%	0	0	0
Undervotes	73	30.42%	65	8	0
Contest Totals	240	100.00%	176	63	1
Precincts Reporting	1 of 1				

Summary Results Report  
MUNICIPAL GENERAL ELECTION

OFFICIAL RESULTS

November 2, 2021

Lehigh County, Pennsylvania

**JUDGE OF ELECTION Fountain Hill 3rd District**

Vote For 1

	TOTAL	VOTE %	Election Day	Mail Votes	Provisional Votes
Write-In: Scattered	19	7.14%	8	10	1
Write-In: Joseph Davis	2	0.75%	0	2	0
Write-In Totals	21	7.89%	8	12	1
Not Assigned	0	0.00%	0	0	0
<b>Total Votes Cast</b>	<b>21</b>	<b>7.89%</b>	<b>8</b>	<b>12</b>	<b>1</b>
Overvotes	0	0.00%	0	0	0
Undervotes	245	92.11%	158	84	3
Contest Totals	266	100.00%	166	96	4
Precincts Reporting	1 of 1				

UNOFFICIAL

1 Ballot

**JUDGE OF ELECTION Macungie**

Vote For 1

	TOTAL	VOTE %	Election Day	Mail Votes	Provisional Votes
DEM Heather A Printz	517	66.97%	316	195	6
Write-In: Scattered	16	2.07%	15	1	0
Write-In Totals	16	2.07%	15	1	0
Not Assigned	0	0.00%	0	0	0
<b>Total Votes Cast</b>	<b>533</b>	<b>69.04%</b>	<b>331</b>	<b>196</b>	<b>6</b>
Overvotes	0	0.00%	0	0	0
Undervotes	239	30.96%	211	27	1
Contest Totals	772	100.00%	542	223	7
Precincts Reporting	1 of 1				

Summary Results Report  
MUNICIPAL GENERAL ELECTION

OFFICIAL RESULTS

November 2, 2021

Lehigh County, Pennsylvania

JUDGE OF ELECTION Slatington 1st District

Vote For 1

	TOTAL	VOTE %	Election Day	Mail Votes	Provisional Votes
Write-In: Scattered	5	2.82%	5	0	0
Write-In: Tanya Simms <b>Winner</b>	1	0.56%	1	0	0
Write-In: Ryan Papay	1	0.56%	0	1	0
Write-In: Debbie Williams	1	0.56%	0	1	0
Write-In: Thomas L Paterson	1	0.56%	0	1	0
Write-In: David Hess	1	0.56%	1	0	0
Write-In: Jessica Costabile	1	0.56%	1	0	0
Write-In: Chad Chartman	1	0.56%	1	0	0
Write-In: Angela Williams	1	0.56%	1	0	0
Write-In: Ryan Mayberry	1	0.56%	1	0	0
Write-In Totals	14	7.91%	11	3	0
Not Assigned	0	0.00%	0	0	0
<b>Total Votes Cast</b>	<b>14</b>	<b>7.91%</b>	<b>11</b>	<b>3</b>	<b>0</b>
Overvotes	0	0.00%	0	0	0
Undervotes	163	92.09%	126	35	2
Contest Totals	177	100.00%	137	38	2
Precincts Reporting	1 of 1				

0 Ballots

Summary Results Report  
MUNICIPAL GENERAL ELECTION

OFFICIAL RESULTS

November 2, 2021

Lehigh County, Pennsylvania

**JUDGE OF ELECTION Slatington 2nd District**

Vote For 1

	TOTAL	VOTE %	Election Day	Mail Votes	Provisional Votes
Write-In: Scattered	10	5.78%	10	0	0
Write-In: Louise Bechtel	2	1.16%	2	0	0
Write-In Totals	12	6.94%	12	0	0
Not Assigned	0	0.00%	0	0	0
<b>Total Votes Cast</b>	<b>12</b>	<b>6.94%</b>	<b>12</b>	<b>0</b>	<b>0</b>
Overvotes	0	0.00%	0	0	0
Undervotes	161	93.06%	135	26	0
Contest Totals	173	100.00%	147	26	0
Precincts Reporting	1 of 1				

UNOFFICIAL

1 Ballot

**JUDGE OF ELECTION Slatington 3rd District**

Vote For 1

	TOTAL	VOTE %	Election Day	Mail Votes	Provisional Votes
Write-In: Scattered	10	2.93%	8	2	0
Write-In: David Mulcahy	5	1.47%	3	2	0
Write-In Totals	15	4.40%	11	4	0
Not Assigned	0	0.00%	0	0	0
<b>Total Votes Cast</b>	<b>15</b>	<b>4.40%</b>	<b>11</b>	<b>4</b>	<b>0</b>
Overvotes	0	0.00%	0	0	0
Undervotes	326	95.60%	256	63	7
Contest Totals	341	100.00%	267	67	7
Precincts Reporting	1 of 1				

3 Ballots

Summary Results Report  
MUNICIPAL GENERAL ELECTION

OFFICIAL RESULTS

November 2, 2021

Lehigh County, Pennsylvania

**JUDGE OF ELECTION Hanover**

Vote For 1

	TOTAL	VOTE %	Election Day	Mail Votes	Provisional Votes
DEM Diane S S Backus	139	64.95%	80	57	2
Write-In: Scattered	8	3.74%	7	1	0
Write-In Totals	8	3.74%	7	1	0
Not Assigned	0	0.00%	0	0	0
<b>Total Votes Cast</b>	<b>147</b>	<b>68.69%</b>	<b>87</b>	<b>58</b>	<b>2</b>
Overvotes	1	0.47%	0	1	0
Undervotes	66	30.84%	58	7	1
Contest Totals	214	100.00%	145	66	3
Precincts Reporting	1 of 1				

**JUDGE OF ELECTION Heidelberg**

Vote For 1

	TOTAL	VOTE %	Election Day	Mail Votes	Provisional Votes
DAR Jane H Wessner	560	66.27%	444	115	1
Write-In: Scattered	19	2.25%	19	0	0
Write-In Totals	19	2.25%	19	0	0
Not Assigned	0	0.00%	0	0	0
<b>Total Votes Cast</b>	<b>579</b>	<b>68.52%</b>	<b>463</b>	<b>115</b>	<b>1</b>
Overvotes	0	0.00%	0	0	0
Undervotes	266	31.48%	231	34	1
Contest Totals	845	100.00%	694	149	2
Precincts Reporting	1 of 1				

Summary Results Report  
MUNICIPAL GENERAL ELECTION

OFFICIAL RESULTS

November 2, 2021

Lehigh County, Pennsylvania

**JUDGE OF ELECTION Lower Macungie 1st District**

Vote For 1

	TOTAL	VOTE %	Election Day	Mail Votes	Provisional Votes
REP Rob Hurwitz	620	69.35%	462	157	1
Write-In: Scattered	12	1.34%	8	4	0
Write-In Totals	12	1.34%	8	4	0
Not Assigned	0	0.00%	0	0	0
<b>Total Votes Cast</b>	<b>632</b>	<b>70.69%</b>	<b>470</b>	<b>161</b>	<b>1</b>
Overvotes	0	0.00%	0	0	0
Undervotes	262	29.31%	116	144	2
Contest Totals	894	100.00%	586	305	3
Precincts Reporting	1 of 1				

**JUDGE OF ELECTION Lower Macungie 2nd District**

Vote For 1

	TOTAL	VOTE %	Election Day	Mail Votes	Provisional Votes
REP Susan Terry Keller	1,181	68.78%	896	278	7
Write-In: Scattered	34	1.98%	15	19	0
Write-In Totals	34	1.98%	15	19	0
Not Assigned	0	0.00%	0	0	0
<b>Total Votes Cast</b>	<b>1,215</b>	<b>70.76%</b>	<b>911</b>	<b>297</b>	<b>7</b>
Overvotes	0	0.00%	0	0	0
Undervotes	502	29.24%	253	242	7
Contest Totals	1,717	100.00%	1,164	539	14
Precincts Reporting	1 of 1				

Summary Results Report  
MUNICIPAL GENERAL ELECTION

OFFICIAL RESULTS

November 2, 2021

Lehigh County, Pennsylvania

JUDGE OF ELECTION Lower Macungie 3rd District

Vote For 1

	TOTAL	VOTE %	Election Day	Mail Votes	Provisional Votes
Write-In: Scattered	27	3.07%	23	4	0
Write-In: Eric Gopen <b>Winner</b>	1	0.11%	1	0	0
Write-In: Patrick Sowards	1	0.11%	1	0	0
Write-In: Jared Mickelson	1	0.11%	1	0	0
Write-In: Jerett Gibert	1	0.11%	1	0	0
Write-In: Robert Manns	1	0.11%	1	0	0
Write-In: Joseph Nanovic	1	0.11%	1	0	0
Write-In: Sharon Lewis	1	0.11%	1	0	0
Write-In: Barry Mosebach	1	0.11%	0	1	0
Write-In: Shirley Nyland	1	0.11%	1	0	0
Write-In: Ronald Rohlsen	1	0.11%	1	0	0
Write-In: Darren Prosser	1	0.11%	1	0	0
Write-In: Lee Ann Gilber	1	0.11%	1	0	0
Write-In: Kevin Brobson	1	0.11%	1	0	0
Write-In: David W Paissant	1	0.11%	1	0	0
Write-In: Monica Gibbs	1	0.11%	1	0	0
Write-In Totals	42	4.78%	37	5	0
Not Assigned	0	0.00%	0	0	0
<b>Total Votes Cast</b>	<b>42</b>	<b>4.78%</b>	<b>37</b>	<b>5</b>	<b>0</b>
Overvotes	0	0.00%	0	0	0
Undervotes	837	95.22%	568	256	13
Contest Totals	879	100.00%	605	261	13
Precincts Reporting	1 of 1				

0 Ballots

Summary Results Report  
MUNICIPAL GENERAL ELECTION

OFFICIAL RESULTS

November 2, 2021

Lehigh County, Pennsylvania

**JUDGE OF ELECTION Lower Macungie 4th District**

Vote For 1

	TOTAL	VOTE %	Election Day	Mail Votes	Provisional Votes
REP Kathleen McGhee	528	70.59%	420	106	2
Write-In: Scattered	12	1.60%	9	3	0
Write-In Totals	12	1.60%	9	3	0
Not Assigned	0	0.00%	0	0	0
<b>Total Votes Cast</b>	<b>540</b>	<b>72.19%</b>	<b>429</b>	<b>109</b>	<b>2</b>
Overvotes	0	0.00%	0	0	0
Undervotes	208	27.81%	108	97	3
Contest Totals	748	100.00%	537	206	5
Precincts Reporting	1 of 1				

**JUDGE OF ELECTION Lower Macungie 5th District**

Vote For 1

	TOTAL	VOTE %	Election Day	Mail Votes	Provisional Votes
Write-In: Scattered	32	4.37%	22	10	0
Write-In: Janice Kavounas	5	0.68%	5	0	0
Write-In Totals	37	5.05%	27	10	0
Not Assigned	0	0.00%	0	0	0
<b>Total Votes Cast</b>	<b>37</b>	<b>5.05%</b>	<b>27</b>	<b>10</b>	<b>0</b>
Overvotes	0	0.00%	0	0	0
Undervotes	695	94.95%	416	273	6
Contest Totals	732	100.00%	443	283	6
Precincts Reporting	1 of 1				

3 Ballots

Summary Results Report  
MUNICIPAL GENERAL ELECTION

OFFICIAL RESULTS

November 2, 2021

Lehigh County, Pennsylvania

**JUDGE OF ELECTION Lower Macungie 6th District**

Vote For 1

	TOTAL	VOTE %	Election Day	Mail Votes	Provisional Votes
REP Leslie Tobin Smeltz	661	65.71%	517	140	4
Write-In: Scattered	30	2.98%	9	21	0
Write-In Totals	30	2.98%	9	21	0
Not Assigned	0	0.00%	0	0	0
<b>Total Votes Cast</b>	<b>691</b>	<b>68.69%</b>	<b>526</b>	<b>161</b>	<b>4</b>
Overvotes	0	0.00%	0	0	0
Undervotes	315	31.31%	171	137	7
Contest Totals	1,006	100.00%	697	298	11
Precincts Reporting	1 of 1				

**JUDGE OF ELECTION Lower Macungie 7th District**

Vote For 1

	TOTAL	VOTE %	Election Day	Mail Votes	Provisional Votes
DEM Glenn Simmons	540	72.00%	329	202	9
Write-In: Scattered	9	1.20%	9	0	0
Write-In Totals	9	1.20%	9	0	0
Not Assigned	0	0.00%	0	0	0
<b>Total Votes Cast</b>	<b>549</b>	<b>73.20%</b>	<b>338</b>	<b>202</b>	<b>9</b>
Overvotes	0	0.00%	0	0	0
Undervotes	201	26.80%	166	33	2
Contest Totals	750	100.00%	504	235	11
Precincts Reporting	1 of 1				

Summary Results Report  
MUNICIPAL GENERAL ELECTION

OFFICIAL RESULTS

November 2, 2021

Lehigh County, Pennsylvania

JUDGE OF ELECTION Lower Macungie 8th District

Vote For 1

	TOTAL	VOTE %	Election Day	Mail Votes	Provisional Votes
Write-In: Scattered	39	5.18%	27	12	0
Write-In: Mary Kellogg <b>Winner</b>	2	0.27%	1	1	0
Write-In: Karen Clary	2	0.27%	0	2	0
Write-In: Nicholas Kokkinos	2	0.27%	0	2	0
Write-In Totals	45	5.98%	28	17	0
Not Assigned	0	0.00%	0	0	0
<b>Total Votes Cast</b>	<b>45</b>	<b>5.98%</b>	<b>28</b>	<b>17</b>	<b>0</b>
Overvotes	0	0.00%	0	0	0
Undervotes	708	94.02%	463	240	5
Contest Totals	753	100.00%	491	257	5
Precincts Reporting	1 of 1				

0 Ballots

Summary Results Report  
MUNICIPAL GENERAL ELECTION

OFFICIAL RESULTS

November 2, 2021

Lehigh County, Pennsylvania

**JUDGE OF ELECTION Lower Macungie 9th District**

Vote For 1

	TOTAL	VOTE %	Election Day	Mail Votes	Provisional Votes
Write-In: Scattered	21	4.09%	11	10	0
Write-In: Fred Kimock	1	0.19%	1	0	0
Write-In: Dan Stephans	1	0.19%	1	0	0
Write-In: Winston Casey	1	0.19%	1	0	0
Write-In: Robert Schopf	1	0.19%	1	0	0
Write-In: David Castillo	1	0.19%	1	0	0
Write-In: Joshua Ritter	1	0.19%	1	0	0
Write-In: Chris Steward	1	0.19%	1	0	0
Write-In: James S Hutchinas	1	0.19%	0	1	0
Write-In Totals	29	5.64%	18	11	0
Not Assigned	0	0.00%	0	0	0
<b>Total Votes Cast</b>	<b>29</b>	<b>5.64%</b>	<b>18</b>	<b>11</b>	<b>0</b>
Overvotes	0	0.00%	0	0	0
Undervotes	485	94.36%	334	147	4
Contest Totals	514	100.00%	352	158	4
Precincts Reporting	1 of 1				

UNOFFICIAL

1 Ballot

Summary Results Report  
MUNICIPAL GENERAL ELECTION

OFFICIAL RESULTS

November 2, 2021

Lehigh County, Pennsylvania

**JUDGE OF ELECTION Lower Macungie 10th District**

Vote For 1

	TOTAL	VOTE %	Election Day	Mail Votes	Provisional Votes
Write-In: Scattered	56	6.55%	41	15	0
Write-In: Robert R Ritter	2	0.23%	0	2	0
Write-In: Daniel Ritchie	2	0.23%	0	2	0
Write-In: Fadia Halma	2	0.23%	0	2	0
Write-In Totals	62	7.25%	41	21	0
Not Assigned	0	0.00%	0	0	0
<b>Total Votes Cast</b>	<b>62</b>	<b>7.25%</b>	<b>41</b>	<b>21</b>	<b>0</b>
Overvotes	0	0.00%	0	0	0
Undervotes	793	92.75%	468	310	15
Contest Totals	855	100.00%	509	331	15
Precincts Reporting	1 of 1				

UNOFFICIAL

4 Ballots

**JUDGE OF ELECTION Lower Milford**

Vote For 1

	TOTAL	VOTE %	Election Day	Mail Votes	Provisional Votes
REP Susan LaBrie	1,001	77.42%	788	203	10
Write-In: Scattered	25	1.93%	11	13	1
Write-In: Donald Harrington	3	0.23%	3	0	0
Write-In: M Jason Evans	2	0.15%	0	2	0
Write-In: Lori A Dumas	2	0.15%	0	2	0
Write-In Totals	32	2.47%	14	17	1
Not Assigned	0	0.00%	0	0	0
<b>Total Votes Cast</b>	<b>1,033</b>	<b>79.89%</b>	<b>802</b>	<b>220</b>	<b>11</b>
Overvotes	0	0.00%	0	0	0
Undervotes	260	20.11%	138	118	4
Contest Totals	1,293	100.00%	940	338	15
Precincts Reporting	1 of 1				

Summary Results Report  
MUNICIPAL GENERAL ELECTION

OFFICIAL RESULTS

November 2, 2021

Lehigh County, Pennsylvania

**JUDGE OF ELECTION Lowhill**

Vote For 1

	TOTAL	VOTE %	Election Day	Mail Votes	Provisional Votes
Write-In: Michele Herman	58	8.18%	58	0	0
Write-In: Scattered	42	5.92%	33	9	0
Write-In Totals	100	14.10%	91	9	0
Not Assigned	0	0.00%	0	0	0
<b>Total Votes Cast</b>	<b>100</b>	<b>14.10%</b>	<b>91</b>	<b>9</b>	<b>0</b>
Overvotes	0	0.00%	0	0	0
Undervotes	609	85.90%	451	151	7
Contest Totals	709	100.00%	542	160	7
Precincts Reporting	1 of 1				

**JUDGE OF ELECTION Lynn New Tripoli**

Vote For 1

	TOTAL	VOTE %	Election Day	Mail Votes	Provisional Votes
Write-In: Michael Ondra	128	18.26%	124	3	1
Write-In: Scattered	31	4.42%	27	3	1
Write-In: Beth Albouq	26	3.71%	26	0	0
Write-In Totals	185	26.39%	177	6	2
Not Assigned	0	0.00%	0	0	0
<b>Total Votes Cast</b>	<b>185</b>	<b>26.39%</b>	<b>177</b>	<b>6</b>	<b>2</b>
Overvotes	0	0.00%	0	0	0
Undervotes	516	73.61%	389	124	3
Contest Totals	701	100.00%	566	130	5
Precincts Reporting	1 of 1				

Summary Results Report  
MUNICIPAL GENERAL ELECTION

OFFICIAL RESULTS

November 2, 2021

Lehigh County, Pennsylvania

**JUDGE OF ELECTION Lynn Lynnville**

Vote For 1

	TOTAL	VOTE %	Election Day	Mail Votes	Provisional Votes
REP Judith A Ritter	179	79.20%	155	24	0
Write-In: Scattered	7	3.10%	7	0	0
Write-In Totals	7	3.10%	7	0	0
Not Assigned	0	0.00%	0	0	0
<b>Total Votes Cast</b>	<b>186</b>	<b>82.30%</b>	<b>162</b>	<b>24</b>	<b>0</b>
Overvotes	0	0.00%	0	0	0
Undervotes	40	17.70%	30	10	0
Contest Totals	226	100.00%	192	34	0
Precincts Reporting	1 of 1				

**JUDGE OF ELECTION Lynn Jacksonville**

Vote For 1

	TOTAL	VOTE %	Election Day	Mail Votes	Provisional Votes
REP Bernadette Sukley	251	81.76%	223	24	4
Write-In: Scattered	5	1.63%	4	1	0
Write-In Totals	5	1.63%	4	1	0
Not Assigned	0	0.00%	0	0	0
<b>Total Votes Cast</b>	<b>256</b>	<b>83.39%</b>	<b>227</b>	<b>25</b>	<b>4</b>
Overvotes	0	0.00%	0	0	0
Undervotes	51	16.61%	33	18	0
Contest Totals	307	100.00%	260	43	4
Precincts Reporting	1 of 1				

Summary Results Report  
MUNICIPAL GENERAL ELECTION

OFFICIAL RESULTS

November 2, 2021

Lehigh County, Pennsylvania

**JUDGE OF ELECTION North Whitehall 1st District**

Vote For 1

	TOTAL	VOTE %	Election Day	Mail Votes	Provisional Votes
REP Susan Steigerwalt	863	76.51%	676	185	2
Write-In: Scattered	14	1.24%	7	7	0
Write-In Totals	14	1.24%	7	7	0
Not Assigned	0	0.00%	0	0	0
<b>Total Votes Cast</b>	<b>877</b>	<b>77.75%</b>	<b>683</b>	<b>192</b>	<b>2</b>
Overvotes	0	0.00%	0	0	0
Undervotes	251	22.25%	114	137	0
Contest Totals	1,128	100.00%	797	329	2
Precincts Reporting	1 of 1				

**JUDGE OF ELECTION North Whitehall 2nd District**

Vote For 1

	TOTAL	VOTE %	Election Day	Mail Votes	Provisional Votes
REP Joanne M Duke	630	73.43%	531	99	0
Write-In: Scattered	21	2.45%	15	5	1
Write-In Totals	21	2.45%	15	5	1
Not Assigned	0	0.00%	0	0	0
<b>Total Votes Cast</b>	<b>651</b>	<b>75.87%</b>	<b>546</b>	<b>104</b>	<b>1</b>
Overvotes	0	0.00%	0	0	0
Undervotes	207	24.13%	95	110	2
Contest Totals	858	100.00%	641	214	3
Precincts Reporting	1 of 1				

Summary Results Report  
MUNICIPAL GENERAL ELECTION

OFFICIAL RESULTS

November 2, 2021

Lehigh County, Pennsylvania

**JUDGE OF ELECTION North Whitehall 3rd District**

Vote For 1

	TOTAL	VOTE %	Election Day	Mail Votes	Provisional Votes
Write-In: Scattered	29	5.46%	23	6	0
Write-In: Derek Kirsopp	2	0.38%	2	0	0
Write-In: Raymond Stoudt	2	0.38%	0	2	0
Write-In Totals	33	6.21%	25	8	0
Not Assigned	0	0.00%	0	0	0
<b>Total Votes Cast</b>	<b>33</b>	<b>6.21%</b>	<b>25</b>	<b>8</b>	<b>0</b>
Overvotes	0	0.00%	0	0	0
Undervotes	498	93.79%	365	131	2
Contest Totals	531	100.00%	390	139	2
Precincts Reporting	1 of 1				

UNOFFICIAL

2 Ballots

**JUDGE OF ELECTION North Whitehall 4th District**

Vote For 1

	TOTAL	VOTE %	Election Day	Mail Votes	Provisional Votes
Write-In: Scattered	44	6.56%	33	10	1
Write-In: Eric Minford	12	1.79%	7	5	0
Write-In Totals	56	8.35%	40	15	1
Not Assigned	0	0.00%	0	0	0
<b>Total Votes Cast</b>	<b>56</b>	<b>8.35%</b>	<b>40</b>	<b>15</b>	<b>1</b>
Overvotes	0	0.00%	0	0	0
Undervotes	615	91.65%	479	131	5
Contest Totals	671	100.00%	519	146	6
Precincts Reporting	1 of 1				

Summary Results Report  
MUNICIPAL GENERAL ELECTION

OFFICIAL RESULTS

November 2, 2021

Lehigh County, Pennsylvania

**JUDGE OF ELECTION North Whitehall 5th District**

Vote For 1

	TOTAL	VOTE %	Election Day	Mail Votes	Provisional Votes
Write-In: Scattered	56	7.61%	42	13	1
Write-In: Joanne Coppola	9	1.22%	8	1	0
Write-In Totals	65	8.83%	50	14	1
Not Assigned	0	0.00%	0	0	0
<b>Total Votes Cast</b>	<b>65</b>	<b>8.83%</b>	<b>50</b>	<b>14</b>	<b>1</b>
Overvotes	0	0.00%	0	0	0
Undervotes	671	91.17%	461	209	1
Contest Totals	736	100.00%	511	223	2
Precincts Reporting	1 of 1				

**JUDGE OF ELECTION North Whitehall 6th District**

Vote For 1

	TOTAL	VOTE %	Election Day	Mail Votes	Provisional Votes
Write-In: Scattered	25	5.94%	21	4	0
Write-In: Chris Moakley	3	0.71%	3	0	0
Write-In Totals	28	6.65%	24	4	0
Not Assigned	0	0.00%	0	0	0
<b>Total Votes Cast</b>	<b>28</b>	<b>6.65%</b>	<b>24</b>	<b>4</b>	<b>0</b>
Overvotes	0	0.00%	0	0	0
Undervotes	393	93.35%	312	77	4
Contest Totals	421	100.00%	336	81	4
Precincts Reporting	1 of 1				

UNOFFICIAL

2 Ballots

Summary Results Report  
MUNICIPAL GENERAL ELECTION

OFFICIAL RESULTS

November 2, 2021

Lehigh County, Pennsylvania

**JUDGE OF ELECTION Salisbury 1st Ward**

Vote For 1

	TOTAL	VOTE %	Election Day	Mail Votes	Provisional Votes
Write-In: Scattered	45	8.36%	36	8	1
Write-In: Dorothy Keeler	3	0.56%	3	0	0
Write-In Totals	48	8.92%	39	8	1
Not Assigned	0	0.00%	0	0	0
<b>Total Votes Cast</b>	<b>48</b>	<b>8.92%</b>	<b>39</b>	<b>8</b>	<b>1</b>
Overvotes	0	0.00%	0	0	0
Undervotes	490	91.08%	370	116	4
Contest Totals	538	100.00%	409	124	5
Precincts Reporting	1 of 1				

1 Ballot

**JUDGE OF ELECTION Salisbury 2nd Ward**

Vote For 1

	TOTAL	VOTE %	Election Day	Mail Votes	Provisional Votes
Write-In: Scattered	50	8.26%	41	8	1
Write-In: Nell Sokalski	2	0.33%	2	0	0
Write-In: Ian Riccaboni	2	0.33%	0	2	0
Write-In Totals	54	8.93%	43	10	1
Not Assigned	0	0.00%	0	0	0
<b>Total Votes Cast</b>	<b>54</b>	<b>8.93%</b>	<b>43</b>	<b>10</b>	<b>1</b>
Overvotes	0	0.00%	0	0	0
Undervotes	551	91.07%	387	161	3
Contest Totals	605	100.00%	430	171	4
Precincts Reporting	1 of 1				

UNOFFICIAL

1 Ballot

Summary Results Report  
MUNICIPAL GENERAL ELECTION

OFFICIAL RESULTS

November 2, 2021

Lehigh County, Pennsylvania

**JUDGE OF ELECTION Salisbury 3rd Ward 1st District**

Vote For 1

	TOTAL	VOTE %	Election Day	Mail Votes	Provisional Votes
Write-In: Scattered	14	4.08%	8	6	0
Write-In: Alan Baumutz	1	0.29%	1	0	0
Write-In: Bob Hellfritch	1	0.29%	1	0	0
Write-In: M Patrick DuBois	1	0.29%	1	0	0
Write-In: Karen Ludwig	1	0.29%	1	0	0
Write-In: Joseph F Gigither	1	0.29%	1	0	0
Write-In: Jeff Miller	1	0.29%	1	0	0
Write-In: Arya Nahrgang	1	0.29%	1	0	0
Write-In: Rick Shoemaker	1	0.29%	0	1	0
Write-In Totals	22	6.41%	15	7	0
Not Assigned	0	0.00%	0	0	0
<b>Total Votes Cast</b>	<b>22</b>	<b>6.41%</b>	<b>15</b>	<b>7</b>	<b>0</b>
Overvotes	0	0.00%	0	0	0
Undervotes	321	93.59%	216	102	3
Contest Totals	343	100.00%	231	109	3
Precincts Reporting	1 of 1				

UNOFFICIAL

1 Ballot

**JUDGE OF ELECTION Salisbury 3rd Ward 2nd District**

Vote For 1

	TOTAL	VOTE %	Election Day	Mail Votes	Provisional Votes
Write-In: Scattered	21	6.44%	13	8	0
Write-In: Debra Brinton	12	3.68%	11	1	0
Write-In Totals	33	10.12%	24	9	0
Not Assigned	0	0.00%	0	0	0
<b>Total Votes Cast</b>	<b>33</b>	<b>10.12%</b>	<b>24</b>	<b>9</b>	<b>0</b>
Overvotes	0	0.00%	0	0	0
Undervotes	293	89.88%	201	91	1
Contest Totals	326	100.00%	225	100	1
Precincts Reporting	1 of 1				

Summary Results Report  
MUNICIPAL GENERAL ELECTION

OFFICIAL RESULTS

November 2, 2021

Lehigh County, Pennsylvania

**JUDGE OF ELECTION Salisbury 4th Ward 1st District**

Vote For 1

	TOTAL	VOTE %	Election Day	Mail Votes	Provisional Votes
Write-In: Scattered	24	4.68%	17	5	2
Write-In: George Wasilexyk	2	0.39%	0	2	0
Write-In: Suzanne Mayer-Kuster	2	0.39%	2	0	0
Write-In: Glen Donaldson	2	0.39%	2	0	0
Write-In Totals	30	5.85%	21	7	2
Not Assigned	0	0.00%	0	0	0
<b>Total Votes Cast</b>	<b>30</b>	<b>5.85%</b>	<b>21</b>	<b>7</b>	<b>2</b>
Overvotes	0	0.00%	0	0	0
Undervotes	483	94.15%	334	145	4
Contest Totals	513	100.00%	355	152	6
Precincts Reporting	1 of 1				

UNOFFICIAL

1 Ballot

**JUDGE OF ELECTION Salisbury 4th Ward 2nd District**

Vote For 1

	TOTAL	VOTE %	Election Day	Mail Votes	Provisional Votes
Write-In: Scattered	12	3.58%	10	2	0
Write-In: Joshua Hauck	2	0.60%	2	0	0
Write-In: Edward G Shea	2	0.60%	0	2	0
Write-In: Keith Morris	2	0.60%	2	0	0
Write-In Totals	18	5.37%	14	4	0
Not Assigned	0	0.00%	0	0	0
<b>Total Votes Cast</b>	<b>18</b>	<b>5.37%</b>	<b>14</b>	<b>4</b>	<b>0</b>
Overvotes	0	0.00%	0	0	0
Undervotes	317	94.63%	216	98	3
Contest Totals	335	100.00%	230	102	3
Precincts Reporting	1 of 1				

UNOFFICIAL

1 Ballot

Summary Results Report  
MUNICIPAL GENERAL ELECTION

OFFICIAL RESULTS

November 2, 2021

Lehigh County, Pennsylvania

JUDGE OF ELECTION Salisbury 5th Ward 1st District

Vote For 1

	TOTAL	VOTE %	Election Day	Mail Votes	Provisional Votes
REP Jennifer Marx	236	66.86%	172	63	1
Write-In: Scattered	7	1.98%	5	2	0
Write-In Totals	7	1.98%	5	2	0
Not Assigned	0	0.00%	0	0	0
<b>Total Votes Cast</b>	<b>243</b>	<b>68.84%</b>	<b>177</b>	<b>65</b>	<b>1</b>
Overvotes	0	0.00%	0	0	0
Undervotes	110	31.16%	54	56	0
Contest Totals	353	100.00%	231	121	1
Precincts Reporting	1 of 1				

Summary Results Report  
MUNICIPAL GENERAL ELECTION

OFFICIAL RESULTS

November 2, 2021

Lehigh County, Pennsylvania

**JUDGE OF ELECTION Salisbury 5th Ward 2nd District**

Vote For 1

	TOTAL	VOTE %	Election Day	Mail Votes	Provisional Votes
Write-In: Scattered	12	2.23%	8	4	0
Write-In: Paul Dorney	1	0.19%	1	0	0
Write-In: Joseph Fachiano	1	0.19%	1	0	0
Write-In: Evahaed Yust	1	0.19%	1	0	0
Write-In: Andrew Katz	1	0.19%	0	1	0
Write-In: Michael Melly	1	0.19%	0	1	0
Write-In: Orazio Soriano	1	0.19%	0	1	0
Write-In: Bill Jones	1	0.19%	1	0	0
Write-In: Kevin M McNamara	1	0.19%	1	0	0
Write-In: Dev Kannen	1	0.19%	1	0	0
Write-In: Emmett Henny	1	0.19%	1	0	0
Write-In: Colleen Daigle	1	0.19%	1	0	0
Write-In Totals	23	4.28%	16	7	0
Not Assigned	0	0.00%	0	0	0
<b>Total Votes Cast</b>	<b>23</b>	<b>4.28%</b>	<b>16</b>	<b>7</b>	<b>0</b>
Overvotes	0	0.00%	0	0	0
Undervotes	515	95.72%	320	192	3
Contest Totals	538	100.00%	336	199	3
Precincts Reporting	1 of 1				

UNOFFICIAL

1 Ballot

Summary Results Report  
MUNICIPAL GENERAL ELECTION

OFFICIAL RESULTS

November 2, 2021

Lehigh County, Pennsylvania

**JUDGE OF ELECTION South Whitehall 1st District**

Vote For 1

	TOTAL	VOTE %	Election Day	Mail Votes	Provisional Votes
Write-In: Scattered	59	7.21%	38	21	0
Write-In: Donnamarie Lahouchuc	7	0.86%	7	0	0
Write-In Totals	66	8.07%	45	21	0
Not Assigned	0	0.00%	0	0	0
<b>Total Votes Cast</b>	<b>66</b>	<b>8.07%</b>	<b>45</b>	<b>21</b>	<b>0</b>
Overvotes	0	0.00%	0	0	0
Undervotes	752	91.93%	521	230	1
Contest Totals	818	100.00%	566	251	1
Precincts Reporting	1 of 1				

**JUDGE OF ELECTION South Whitehall 2nd District**

Vote For 1

	TOTAL	VOTE %	Election Day	Mail Votes	Provisional Votes
Write-In: Scattered	28	8.62%	13	15	0
Write-In: Adam C Kistler	2	0.62%	2	0	0
Write-In: Israel Rosa <b>Winner</b>	2	0.62%	2	0	0
Write-In Totals	32	9.85%	17	15	0
Not Assigned	0	0.00%	0	0	0
<b>Total Votes Cast</b>	<b>32</b>	<b>9.85%</b>	<b>17</b>	<b>15</b>	<b>0</b>
Overvotes	0	0.00%	0	0	0
Undervotes	293	90.15%	199	90	4
Contest Totals	325	100.00%	216	105	4
Precincts Reporting	1 of 1				

0 Ballots

Summary Results Report  
MUNICIPAL GENERAL ELECTION

OFFICIAL RESULTS

November 2, 2021

Lehigh County, Pennsylvania

**JUDGE OF ELECTION South Whitehall 3rd District**

Vote For 1

	TOTAL	VOTE %	Election Day	Mail Votes	Provisional Votes
DEM Raymond Stoudt	618	70.31%	317	285	16
Write-In: Scattered	19	2.16%	16	3	0
Write-In Totals	19	2.16%	16	3	0
Not Assigned	0	0.00%	0	0	0
<b>Total Votes Cast</b>	<b>637</b>	<b>72.47%</b>	<b>333</b>	<b>288</b>	<b>16</b>
Overvotes	0	0.00%	0	0	0
Undervotes	242	27.53%	198	35	9
Contest Totals	879	100.00%	531	323	25
Precincts Reporting	1 of 1				

**JUDGE OF ELECTION South Whitehall 4th District**

Vote For 1

	TOTAL	VOTE %	Election Day	Mail Votes	Provisional Votes
Write-In: Scattered	52	10.34%	29	22	1
Write-In: Patrick Foose	10	1.99%	6	2	2
Write-In Totals	62	12.33%	35	24	3
Not Assigned	0	0.00%	0	0	0
<b>Total Votes Cast</b>	<b>62</b>	<b>12.33%</b>	<b>35</b>	<b>24</b>	<b>3</b>
Overvotes	0	0.00%	0	0	0
Undervotes	441	87.67%	280	159	2
Contest Totals	503	100.00%	315	183	5
Precincts Reporting	1 of 1				

Summary Results Report  
MUNICIPAL GENERAL ELECTION

OFFICIAL RESULTS

November 2, 2021

Lehigh County, Pennsylvania

**JUDGE OF ELECTION South Whitehall 5th District**

Vote For 1

	TOTAL	VOTE %	Election Day	Mail Votes	Provisional Votes
DEM Lanethea Mathews Schultz	607	71.08%	271	332	4
Write-In: Scattered	8	0.94%	4	4	0
Write-In Totals	8	0.94%	4	4	0
Not Assigned	0	0.00%	0	0	0
<b>Total Votes Cast</b>	<b>615</b>	<b>72.01%</b>	<b>275</b>	<b>336</b>	<b>4</b>
Overvotes	0	0.00%	0	0	0
Undervotes	239	27.99%	170	65	4
Contest Totals	854	100.00%	445	401	8
Precincts Reporting	1 of 1				

**JUDGE OF ELECTION South Whitehall 6th District**

Vote For 1

	TOTAL	VOTE %	Election Day	Mail Votes	Provisional Votes
REP Donald J Spano	559	62.60%	391	161	7
Write-In: Scattered	28	3.14%	9	19	0
Write-In Totals	28	3.14%	9	19	0
Not Assigned	0	0.00%	0	0	0
<b>Total Votes Cast</b>	<b>587</b>	<b>65.73%</b>	<b>400</b>	<b>180</b>	<b>7</b>
Overvotes	0	0.00%	0	0	0
Undervotes	306	34.27%	152	152	2
Contest Totals	893	100.00%	552	332	9
Precincts Reporting	1 of 1				

Summary Results Report  
MUNICIPAL GENERAL ELECTION

OFFICIAL RESULTS

November 2, 2021

Lehigh County, Pennsylvania

**JUDGE OF ELECTION South Whitehall 7th District**

Vote For 1

	TOTAL	VOTE %	Election Day	Mail Votes	Provisional Votes
Write-In: Scattered	30	6.88%	17	13	0
Write-In: Richard Abuzzese <b>Winner</b>	2	0.46%	0	2	0
Write-In: Dale Bachman	2	0.46%	0	2	0
Write-In Totals	34	7.80%	17	17	0
Not Assigned	0	0.00%	0	0	0
<b>Total Votes Cast</b>	<b>34</b>	<b>7.80%</b>	<b>17</b>	<b>17</b>	<b>0</b>
Overvotes	0	0.00%	0	0	0
Undervotes	402	92.20%	261	133	8
Contest Totals	436	100.00%	278	150	8
Precincts Reporting	1 of 1				

0 Ballots

**JUDGE OF ELECTION South Whitehall 8th District**

Vote For 1

	TOTAL	VOTE %	Election Day	Mail Votes	Provisional Votes
DEM Jerry Knafo	780	69.46%	421	340	19
Write-In: Scattered	13	1.16%	11	2	0
Write-In Totals	13	1.16%	11	2	0
Not Assigned	0	0.00%	0	0	0
<b>Total Votes Cast</b>	<b>793</b>	<b>70.61%</b>	<b>432</b>	<b>342</b>	<b>19</b>
Overvotes	0	0.00%	0	0	0
Undervotes	330	29.39%	273	55	2
Contest Totals	1,123	100.00%	705	397	21
Precincts Reporting	1 of 1				

Summary Results Report  
MUNICIPAL GENERAL ELECTION

OFFICIAL RESULTS

November 2, 2021

Lehigh County, Pennsylvania

**JUDGE OF ELECTION Upper Macungie 1st District**

Vote For 1

	TOTAL	VOTE %	Election Day	Mail Votes	Provisional Votes
REP Althea Hahn	584	70.19%	430	148	6
Write-In: Scattered	22	2.64%	11	11	0
Write-In Totals	22	2.64%	11	11	0
Not Assigned	0	0.00%	0	0	0
<b>Total Votes Cast</b>	<b>606</b>	<b>72.84%</b>	<b>441</b>	<b>159</b>	<b>6</b>
Overvotes	0	0.00%	0	0	0
Undervotes	226	27.16%	99	125	2
Contest Totals	832	100.00%	540	284	8
Precincts Reporting	1 of 1				

**JUDGE OF ELECTION Upper Macungie 2nd District**

Vote For 1

	TOTAL	VOTE %	Election Day	Mail Votes	Provisional Votes
REP Janet K Grim	846	68.50%	638	205	3
Write-In: Scattered	40	3.24%	16	24	0
Write-In Totals	40	3.24%	16	24	0
Not Assigned	0	0.00%	0	0	0
<b>Total Votes Cast</b>	<b>886</b>	<b>71.74%</b>	<b>654</b>	<b>229</b>	<b>3</b>
Overvotes	0	0.00%	0	0	0
Undervotes	349	28.26%	165	177	7
Contest Totals	1,235	100.00%	819	406	10
Precincts Reporting	1 of 1				

Summary Results Report  
MUNICIPAL GENERAL ELECTION

OFFICIAL RESULTS

November 2, 2021

Lehigh County, Pennsylvania

JUDGE OF ELECTION Upper Macungie 3rd District

Vote For 1

	TOTAL	VOTE %	Election Day	Mail Votes	Provisional Votes
DEM Michael G Vassallo	453	56.70%	241	205	7
Write-In: Scattered	16	2.00%	15	0	1
Write-In Totals	16	2.00%	15	0	1
Not Assigned	0	0.00%	0	0	0
<b>Total Votes Cast</b>	<b>469</b>	<b>58.70%</b>	<b>256</b>	<b>205</b>	<b>8</b>
Overvotes	0	0.00%	0	0	0
Undervotes	330	41.30%	291	35	4
Contest Totals	799	100.00%	547	240	12
Precincts Reporting	1 of 1				

JUDGE OF ELECTION Upper Macungie 4th District

Vote For 1

	TOTAL	VOTE %	Election Day	Mail Votes	Provisional Votes
Write-In: Scattered	19	5.35%	16	3	0
Write-In: Michael Vassallo	5	1.41%	4	1	0
Write-In Totals	24	6.76%	20	4	0
Not Assigned	0	0.00%	0	0	0
<b>Total Votes Cast</b>	<b>24</b>	<b>6.76%</b>	<b>20</b>	<b>4</b>	<b>0</b>
Overvotes	0	0.00%	0	0	0
Undervotes	331	93.24%	266	57	8
Contest Totals	355	100.00%	286	61	8
Precincts Reporting	1 of 1				

Summary Results Report  
MUNICIPAL GENERAL ELECTION

OFFICIAL RESULTS

November 2, 2021

Lehigh County, Pennsylvania

**JUDGE OF ELECTION Upper Macungie 5th District**

Vote For 1

	TOTAL	VOTE %	Election Day	Mail Votes	Provisional Votes
Write-In: Scattered	61	4.58%	43	18	0
Write-In: Michael Vassallo	19	1.43%	5	14	0
Write-In: Vincent P Lynott	9	0.68%	1	8	0
Write-In Totals	89	6.68%	49	40	0
Not Assigned	0	0.00%	0	0	0
<b>Total Votes Cast</b>	<b>89</b>	<b>6.68%</b>	<b>49</b>	<b>40</b>	<b>0</b>
Overvotes	0	0.00%	0	0	0
Undervotes	1,244	93.32%	746	485	13
Contest Totals	1,333	100.00%	795	525	13
Precincts Reporting	1 of 1				

**JUDGE OF ELECTION Upper Macungie 6th District**

Vote For 1

	TOTAL	VOTE %	Election Day	Mail Votes	Provisional Votes
Write-In: Scattered	22	5.41%	11	10	1
Write-In: Michael Vassallo	6	1.47%	1	5	0
Write-In: Brian Bodnar	2	0.49%	0	2	0
Write-In Totals	30	7.37%	12	17	1
Not Assigned	0	0.00%	0	0	0
<b>Total Votes Cast</b>	<b>30</b>	<b>7.37%</b>	<b>12</b>	<b>17</b>	<b>1</b>
Overvotes	0	0.00%	0	0	0
Undervotes	377	92.63%	250	120	7
Contest Totals	407	100.00%	262	137	8
Precincts Reporting	1 of 1				

Summary Results Report  
MUNICIPAL GENERAL ELECTION

OFFICIAL RESULTS

November 2, 2021

Lehigh County, Pennsylvania

**JUDGE OF ELECTION Upper Macungie 7th District**

Vote For 1

	TOTAL	VOTE %	Election Day	Mail Votes	Provisional Votes
Write-In: Scattered	18	4.69%	12	6	0
Write-In: Michael Vassallo	3	0.78%	0	3	0
Write-In: John V Layton	2	0.52%	0	2	0
Write-In Totals	23	5.99%	12	11	0
Not Assigned	0	0.00%	0	0	0
<b>Total Votes Cast</b>	<b>23</b>	<b>5.99%</b>	<b>12</b>	<b>11</b>	<b>0</b>
Overvotes	0	0.00%	0	0	0
Undervotes	361	94.01%	235	122	4
Contest Totals	384	100.00%	247	133	4
Precincts Reporting	1 of 1				

0 Ballots

**JUDGE OF ELECTION Upper Macungie 8th District**

Vote For 1

	TOTAL	VOTE %	Election Day	Mail Votes	Provisional Votes
Write-In: Scattered	23	4.75%	12	11	0
Write-In: David Hendel	18	3.72%	18	0	0
Write-In Totals	41	8.47%	30	11	0
Not Assigned	0	0.00%	0	0	0
<b>Total Votes Cast</b>	<b>41</b>	<b>8.47%</b>	<b>30</b>	<b>11</b>	<b>0</b>
Overvotes	0	0.00%	0	0	0
Undervotes	443	91.53%	288	149	6
Contest Totals	484	100.00%	318	160	6
Precincts Reporting	1 of 1				

Summary Results Report  
MUNICIPAL GENERAL ELECTION

OFFICIAL RESULTS

November 2, 2021

Lehigh County, Pennsylvania

**JUDGE OF ELECTION Upper Milford East**

Vote For 1

	TOTAL	VOTE %	Election Day	Mail Votes	Provisional Votes
REP Timothy Anger	827	61.40%	605	214	8
Write-In: Scattered	24	1.78%	11	12	1
Write-In Totals	24	1.78%	11	12	1
Not Assigned	0	0.00%	0	0	0
<b>Total Votes Cast</b>	<b>851</b>	<b>63.18%</b>	<b>616</b>	<b>226</b>	<b>9</b>
Overvotes	0	0.00%	0	0	0
Undervotes	496	36.82%	207	281	8
Contest Totals	1,347	100.00%	823	507	17
Precincts Reporting	1 of 1				

**JUDGE OF ELECTION Upper Milford West**

Vote For 1

	TOTAL	VOTE %	Election Day	Mail Votes	Provisional Votes
REP Kathleen L Hallowell	785	70.78%	641	141	3
Write-In: Scattered	15	1.35%	7	8	0
Write-In Totals	15	1.35%	7	8	0
Not Assigned	0	0.00%	0	0	0
<b>Total Votes Cast</b>	<b>800</b>	<b>72.14%</b>	<b>648</b>	<b>149</b>	<b>3</b>
Overvotes	0	0.00%	0	0	0
Undervotes	309	27.86%	146	158	5
Contest Totals	1,109	100.00%	794	307	8
Precincts Reporting	1 of 1				

Summary Results Report  
MUNICIPAL GENERAL ELECTION

OFFICIAL RESULTS

November 2, 2021

Lehigh County, Pennsylvania

**JUDGE OF ELECTION Upper Saucon 1st District**

Vote For 1

	TOTAL	VOTE %	Election Day	Mail Votes	Provisional Votes
DEM Sarah Fevig	745	67.12%	378	359	8
Write-In: Scattered	32	2.88%	32	0	0
Write-In Totals	32	2.88%	32	0	0
Not Assigned	0	0.00%	0	0	0
<b>Total Votes Cast</b>	<b>777</b>	<b>70.00%</b>	<b>410</b>	<b>359</b>	<b>8</b>
Overvotes	0	0.00%	0	0	0
Undervotes	333	30.00%	304	29	0
Contest Totals	1,110	100.00%	714	388	8
Precincts Reporting	1 of 1				

**JUDGE OF ELECTION Upper Saucon 2nd District**

Vote For 1

	TOTAL	VOTE %	Election Day	Mail Votes	Provisional Votes
Write-In: Scattered	46	7.72%	32	13	1
Write-In: Connor O'neil	3	0.50%	3	0	0
Write-In Totals	49	8.22%	35	13	1
Not Assigned	0	0.00%	0	0	0
<b>Total Votes Cast</b>	<b>49</b>	<b>8.22%</b>	<b>35</b>	<b>13</b>	<b>1</b>
Overvotes	0	0.00%	0	0	0
Undervotes	547	91.78%	381	163	3
Contest Totals	596	100.00%	416	176	4
Precincts Reporting	1 of 1				

0 Ballots

Summary Results Report  
MUNICIPAL GENERAL ELECTION

OFFICIAL RESULTS

November 2, 2021

Lehigh County, Pennsylvania

JUDGE OF ELECTION Upper Saucon 3rd District

Vote For 1

	TOTAL	VOTE %	Election Day	Mail Votes	Provisional Votes
Write-In: Scattered	48	8.03%	42	5	1
Write-In: Timothy Demeter	2	0.33%	0	2	0
Write-In Totals	50	8.36%	42	7	1
Not Assigned	0	0.00%	0	0	0
<b>Total Votes Cast</b>	<b>50</b>	<b>8.36%</b>	<b>42</b>	<b>7</b>	<b>1</b>
Overvotes	0	0.00%	0	0	0
Undervotes	548	91.64%	373	166	9
Contest Totals	598	100.00%	415	173	10
Precincts Reporting	1 of 1				

0 Ballots

JUDGE OF ELECTION Upper Saucon 4th District

Vote For 1

	TOTAL	VOTE %	Election Day	Mail Votes	Provisional Votes
DEM Peggy Kong	983	63.09%	557	410	16
Write-In: Scattered	33	2.12%	29	4	0
Write-In Totals	33	2.12%	29	4	0
Not Assigned	0	0.00%	0	0	0
<b>Total Votes Cast</b>	<b>1,016</b>	<b>65.21%</b>	<b>586</b>	<b>414</b>	<b>16</b>
Overvotes	2	0.13%	0	2	0
Undervotes	540	34.66%	437	92	11
Contest Totals	1,558	100.00%	1,023	508	27
Precincts Reporting	1 of 1				

Summary Results Report  
MUNICIPAL GENERAL ELECTION

OFFICIAL RESULTS

November 2, 2021

Lehigh County, Pennsylvania

**JUDGE OF ELECTION Upper Saucon 5th District**

Vote For 1

	TOTAL	VOTE %	Election Day	Mail Votes	Provisional Votes
DEM Virginia M Tadrzynski	422	63.17%	260	156	6
Write-In: Scattered	29	4.34%	26	3	0
Write-In Totals	29	4.34%	26	3	0
Not Assigned	0	0.00%	0	0	0
<b>Total Votes Cast</b>	<b>451</b>	<b>67.52%</b>	<b>286</b>	<b>159</b>	<b>6</b>
Overvotes	0	0.00%	0	0	0
Undervotes	217	32.48%	182	35	0
Contest Totals	668	100.00%	468	194	6
Precincts Reporting	1 of 1				

**JUDGE OF ELECTION Upper Saucon 6th District**

Vote For 1

	TOTAL	VOTE %	Election Day	Mail Votes	Provisional Votes
REP Robert C Guigley	410	66.88%	306	100	4
Write-In: Scattered	14	2.28%	5	9	0
Write-In Totals	14	2.28%	5	9	0
Not Assigned	0	0.00%	0	0	0
<b>Total Votes Cast</b>	<b>424</b>	<b>69.17%</b>	<b>311</b>	<b>109</b>	<b>4</b>
Overvotes	0	0.00%	0	0	0
Undervotes	189	30.83%	98	89	2
Contest Totals	613	100.00%	409	198	6
Precincts Reporting	1 of 1				

Summary Results Report  
MUNICIPAL GENERAL ELECTION

OFFICIAL RESULTS

November 2, 2021

Lehigh County, Pennsylvania

**JUDGE OF ELECTION Washington East**

Vote For 1

	TOTAL	VOTE %	Election Day	Mail Votes	Provisional Votes
REP Dawn Remaley	280	85.11%	254	26	0
Write-In: Scattered	4	1.22%	4	0	0
Write-In Totals	4	1.22%	4	0	0
Not Assigned	0	0.00%	0	0	0
<b>Total Votes Cast</b>	<b>284</b>	<b>86.32%</b>	<b>258</b>	<b>26</b>	<b>0</b>
Overvotes	0	0.00%	0	0	0
Undervotes	45	13.68%	25	20	0
Contest Totals	329	100.00%	283	46	0
Precincts Reporting	1 of 1				

**JUDGE OF ELECTION Washington South**

Vote For 1

	TOTAL	VOTE %	Election Day	Mail Votes	Provisional Votes
REP Lauren Ganser	662	66.27%	602	60	0
DEM David Mulcahy	320	32.03%	176	142	2
Write-In: Scattered	1	0.10%	1	0	0
Write-In Totals	1	0.10%	1	0	0
Not Assigned	0	0.00%	0	0	0
<b>Total Votes Cast</b>	<b>983</b>	<b>98.40%</b>	<b>779</b>	<b>202</b>	<b>2</b>
Overvotes	2	0.20%	2	0	0
Undervotes	14	1.40%	13	1	0
Contest Totals	999	100.00%	794	203	2
Precincts Reporting	1 of 1				

Summary Results Report  
MUNICIPAL GENERAL ELECTION

OFFICIAL RESULTS

November 2, 2021

Lehigh County, Pennsylvania

**JUDGE OF ELECTION Washington West**

Vote For 1

	TOTAL	VOTE %	Election Day	Mail Votes	Provisional Votes
Write-In: Scattered	6	2.41%	5	1	0
Write-In: David Mulcahy	5	2.01%	2	3	0
Write-In: David Mantz	1	0.40%	1	0	0
Write-In Totals	12	4.82%	8	4	0
Not Assigned	0	0.00%	0	0	0
<b>Total Votes Cast</b>	<b>12</b>	<b>4.82%</b>	<b>8</b>	<b>4</b>	<b>0</b>
Overvotes	0	0.00%	0	0	0
Undervotes	237	95.18%	201	35	1
Contest Totals	249	100.00%	209	39	1
Precincts Reporting	1 of 1				

0 Ballots

**JUDGE OF ELECTION Weisenberg**

Vote For 1

	TOTAL	VOTE %	Election Day	Mail Votes	Provisional Votes
DEM Emmanuelle Van Vleet	736	46.76%	424	304	8
Write-In: Scattered	72	4.57%	72	0	0
Write-In Totals	72	4.57%	72	0	0
Not Assigned	0	0.00%	0	0	0
<b>Total Votes Cast</b>	<b>808</b>	<b>51.33%</b>	<b>496</b>	<b>304</b>	<b>8</b>
Overvotes	0	0.00%	0	0	0
Undervotes	766	48.67%	700	56	10
Contest Totals	1,574	100.00%	1,196	360	18
Precincts Reporting	1 of 1				

Summary Results Report  
MUNICIPAL GENERAL ELECTION

OFFICIAL RESULTS

November 2, 2021

Lehigh County, Pennsylvania

**JUDGE OF ELECTION Whitehall 1st District**

Vote For 1

	TOTAL	VOTE %	Election Day	Mail Votes	Provisional Votes
Write-In: Scattered	30	6.67%	20	10	0
Write-In: Penny Blake	18	4.00%	18	0	0
Write-In Totals	48	10.67%	38	10	0
Not Assigned	0	0.00%	0	0	0
<b>Total Votes Cast</b>	<b>48</b>	<b>10.67%</b>	<b>38</b>	<b>10</b>	<b>0</b>
Overvotes	0	0.00%	0	0	0
Undervotes	402	89.33%	248	148	6
Contest Totals	450	100.00%	286	158	6
Precincts Reporting	1 of 1				

**JUDGE OF ELECTION Whitehall 2nd District**

Vote For 1

	TOTAL	VOTE %	Election Day	Mail Votes	Provisional Votes
Write-In: Scattered	15	7.25%	11	4	0
Write-In: Michael S Hertel	2	0.97%	0	2	0
Write-In: Theresa Napoli	2	0.97%	2	0	0
Write-In: Shams Eilan	2	0.97%	2	0	0
Write-In Totals	21	10.14%	15	6	0
Not Assigned	0	0.00%	0	0	0
<b>Total Votes Cast</b>	<b>21</b>	<b>10.14%</b>	<b>15</b>	<b>6</b>	<b>0</b>
Overvotes	0	0.00%	0	0	0
Undervotes	186	89.86%	132	53	1
Contest Totals	207	100.00%	147	59	1
Precincts Reporting	1 of 1				

UNOFFICIAL

4 Ballots

Summary Results Report  
MUNICIPAL GENERAL ELECTION

OFFICIAL RESULTS

November 2, 2021

Lehigh County, Pennsylvania

**JUDGE OF ELECTION Whitehall 3rd District**

Vote For 1

	TOTAL	VOTE %	Election Day	Mail Votes	Provisional Votes
Write-In: Scattered	19	8.64%	12	7	0
Write-In: Lana Snyder	2	0.91%	1	1	0
Write-In Totals	21	9.55%	13	8	0
Not Assigned	0	0.00%	0	0	0
<b>Total Votes Cast</b>	<b>21</b>	<b>9.55%</b>	<b>13</b>	<b>8</b>	<b>0</b>
Overvotes	0	0.00%	0	0	0
Undervotes	199	90.45%	118	77	4
Contest Totals	220	100.00%	131	85	4
Precincts Reporting	1 of 1				

UNOFFICIAL

2 Ballots

**JUDGE OF ELECTION Whitehall 4th District**

Vote For 1

	TOTAL	VOTE %	Election Day	Mail Votes	Provisional Votes
Write-In: Scattered	15	4.87%	12	3	0
Write-In: Debra Todd	2	0.65%	0	2	0
Write-In: John Tauber	2	0.65%	1	1	0
Write-In Totals	19	6.17%	13	6	0
Not Assigned	0	0.00%	0	0	0
<b>Total Votes Cast</b>	<b>19</b>	<b>6.17%</b>	<b>13</b>	<b>6</b>	<b>0</b>
Overvotes	0	0.00%	0	0	0
Undervotes	289	93.83%	202	86	1
Contest Totals	308	100.00%	215	92	1
Precincts Reporting	1 of 1				

UNOFFICIAL

3 Ballots

Summary Results Report  
MUNICIPAL GENERAL ELECTION

OFFICIAL RESULTS

November 2, 2021

Lehigh County, Pennsylvania

**JUDGE OF ELECTION Whitehall 5th District**

Vote For 1

	TOTAL	VOTE %	Election Day	Mail Votes	Provisional Votes
DEM Lana L Snyder	150	63.83%	89	58	3
Write-In: Scattered	4	1.70%	2	2	0
Write-In Totals	4	1.70%	2	2	0
Not Assigned	0	0.00%	0	0	0
<b>Total Votes Cast</b>	<b>154</b>	<b>65.53%</b>	<b>91</b>	<b>60</b>	<b>3</b>
Overvotes	1	0.43%	0	1	0
Undervotes	80	34.04%	63	16	1
Contest Totals	235	100.00%	154	77	4
Precincts Reporting	1 of 1				

**JUDGE OF ELECTION Whitehall 6th District**

Vote For 1

	TOTAL	VOTE %	Election Day	Mail Votes	Provisional Votes
Write-In: Scattered	32	9.38%	21	10	1
Write-In: Jennifer Flavin	3	0.88%	3	0	0
Write-In Totals	35	10.26%	24	10	1
Not Assigned	0	0.00%	0	0	0
<b>Total Votes Cast</b>	<b>35</b>	<b>10.26%</b>	<b>24</b>	<b>10</b>	<b>1</b>
Overvotes	0	0.00%	0	0	0
Undervotes	306	89.74%	211	95	0
Contest Totals	341	100.00%	235	105	1
Precincts Reporting	1 of 1				

1 Ballot

Summary Results Report  
MUNICIPAL GENERAL ELECTION

OFFICIAL RESULTS

November 2, 2021

Lehigh County, Pennsylvania

**JUDGE OF ELECTION Whitehall 7th District**

Vote For 1

	TOTAL	VOTE %	Election Day	Mail Votes	Provisional Votes
Write-In: Scattered	50	5.92%	34	16	0
Write-In: Kristie Tertel	3	0.36%	0	3	0
Write-In Totals	53	6.27%	34	19	0
Not Assigned	0	0.00%	0	0	0
<b>Total Votes Cast</b>	<b>53</b>	<b>6.27%</b>	<b>34</b>	<b>19</b>	<b>0</b>
Overvotes	0	0.00%	0	0	0
Undervotes	792	93.73%	508	280	4
Contest Totals	845	100.00%	542	299	4
Precincts Reporting	1 of 1				

UNOFFICIAL

3 Ballots

**JUDGE OF ELECTION Whitehall 8th District**

Vote For 1

	TOTAL	VOTE %	Election Day	Mail Votes	Provisional Votes
DEM Raymond Bieak	450	67.77%	289	157	4
Write-In: Scattered	15	2.26%	14	1	0
Write-In Totals	15	2.26%	14	1	0
Not Assigned	0	0.00%	0	0	0
<b>Total Votes Cast</b>	<b>465</b>	<b>70.03%</b>	<b>303</b>	<b>158</b>	<b>4</b>
Overvotes	0	0.00%	0	0	0
Undervotes	199	29.97%	179	19	1
Contest Totals	664	100.00%	482	177	5
Precincts Reporting	1 of 1				

Summary Results Report  
MUNICIPAL GENERAL ELECTION

OFFICIAL RESULTS

November 2, 2021

Lehigh County, Pennsylvania

**JUDGE OF ELECTION Whitehall 9th District**

Vote For 1

	TOTAL	VOTE %	Election Day	Mail Votes	Provisional Votes
Write-In: Scattered	31	6.61%	26	3	2
Write-In: Edward F Koren	2	0.43%	1	1	0
Write-In: Lana Snyder	2	0.43%	0	2	0
Write-In Totals	36	7.68%	28	6	2
Not Assigned	1	0.21%	1	0	0
<b>Total Votes Cast</b>	<b>36</b>	<b>7.68%</b>	<b>28</b>	<b>6</b>	<b>2</b>
Overvotes	0	0.00%	0	0	0
Undervotes	433	92.32%	306	123	4
Contest Totals	469	100.00%	334	129	6
Precincts Reporting	1 of 1				

UNOFFICIAL

2 Ballots

**JUDGE OF ELECTION Whitehall 10th District**

Vote For 1

	TOTAL	VOTE %	Election Day	Mail Votes	Provisional Votes
Write-In: Scattered	62	8.23%	47	15	0
Write-In: Ed Hozza	2	0.27%	0	2	0
Write-In Totals	64	8.50%	47	17	0
Not Assigned	0	0.00%	0	0	0
<b>Total Votes Cast</b>	<b>64</b>	<b>8.50%</b>	<b>47</b>	<b>17</b>	<b>0</b>
Overvotes	0	0.00%	0	0	0
Undervotes	689	91.50%	508	177	4
Contest Totals	753	100.00%	555	194	4
Precincts Reporting	1 of 1				

UNOFFICIAL

1 Ballot

Summary Results Report  
MUNICIPAL GENERAL ELECTION

OFFICIAL RESULTS

November 2, 2021

Lehigh County, Pennsylvania

**JUDGE OF ELECTION Whitehall 11th District**

Vote For 1

	TOTAL	VOTE %	Election Day	Mail Votes	Provisional Votes
REP PhyllisAnn Roman Beitler	343	68.33%	271	68	4
Write-In: Scattered	5	1.00%	5	0	0
Write-In Totals	5	1.00%	5	0	0
Not Assigned	0	0.00%	0	0	0
<b>Total Votes Cast</b>	<b>348</b>	<b>69.32%</b>	<b>276</b>	<b>68</b>	<b>4</b>
Overvotes	0	0.00%	0	0	0
Undervotes	154	30.68%	73	79	2
Contest Totals	502	100.00%	349	147	6
Precincts Reporting	1 of 1				

**JUDGE OF ELECTION Whitehall 12th District**

Vote For 1

	TOTAL	VOTE %	Election Day	Mail Votes	Provisional Votes
Write-In: Scattered	35	8.82%	25	10	0
Write-In: David Rice	2	0.50%	2	0	0
Write-In: Lana Snyder <b>Winner</b>	2	0.50%	0	2	0
Write-In Totals	39	9.82%	27	12	0
Not Assigned	0	0.00%	0	0	0
<b>Total Votes Cast</b>	<b>39</b>	<b>9.82%</b>	<b>27</b>	<b>12</b>	<b>0</b>
Overvotes	0	0.00%	0	0	0
Undervotes	358	90.18%	258	97	3
Contest Totals	397	100.00%	285	109	3
Precincts Reporting	1 of 1				

0 Ballots

Summary Results Report  
MUNICIPAL GENERAL ELECTION

OFFICIAL RESULTS

November 2, 2021

Lehigh County, Pennsylvania

**INSPECTOR OF ELECTION Allentown 1st Ward**

Vote For 1

	TOTAL	VOTE %	Election Day	Mail Votes	Provisional Votes
Write-In: Scattered	5	4.35%	5	0	0
Write-In: William Nilley	1	0.87%	1	0	0
Write-In: Israel Rosa	1	0.87%	1	0	0
Write-In: Nyasia Gomez	1	0.87%	1	0	0
Write-In: Enid Santiago	1	0.87%	0	1	0
Write-In: Solomon Tembo	1	0.87%	0	1	0
Write-In Totals	10	8.70%	8	2	0
Not Assigned	0	0.00%	0	0	0
<b>Total Votes Cast</b>	<b>10</b>	<b>8.70%</b>	<b>8</b>	<b>2</b>	<b>0</b>
Overvotes	0	0.00%	0	0	0
Undervotes	105	91.30%	96	9	0
Contest Totals	115	100.00%	104	11	0
Precincts Reporting	1 of 1				

UNOFFICIAL

2 Ballots

**INSPECTOR OF ELECTION Allentown 2nd Ward**

Vote For 1

	TOTAL	VOTE %	Election Day	Mail Votes	Provisional Votes
Write-In: Scattered	3	2.33%	2	1	0
Write-In: Logan Morris	1	0.78%	0	1	0
Write-In: Michael Reinharo	1	0.78%	1	0	0
Write-In Totals	5	3.88%	3	2	0
Not Assigned	0	0.00%	0	0	0
<b>Total Votes Cast</b>	<b>5</b>	<b>3.88%</b>	<b>3</b>	<b>2</b>	<b>0</b>
Overvotes	0	0.00%	0	0	0
Undervotes	124	96.12%	88	34	2
Contest Totals	129	100.00%	91	36	2
Precincts Reporting	1 of 1				

UNOFFICIAL

1 Ballot

Summary Results Report  
MUNICIPAL GENERAL ELECTION

OFFICIAL RESULTS

November 2, 2021

Lehigh County, Pennsylvania

**INSPECTOR OF ELECTION Allentown 3rd Ward**

Vote For 1

	TOTAL	VOTE %	Election Day	Mail Votes	Provisional Votes
Write-In: Scattered	24	13.56%	19	5	0
Write-In: Lou Shupe <b>Minority Insp</b>	2	1.13%	2	0	0
Write-In: James Whitney <b>Majority Insp</b>	2	1.13%	2	0	0
Write-In Totals	28	15.82%	23	5	0
Not Assigned	0	0.00%	0	0	0
<b>Total Votes Cast</b>	<b>28</b>	<b> 15.82%</b>	<b>23</b>	<b>5</b>	<b>0</b>
Overvotes	0	0.00%	0	0	0
Undervotes	149	84.18%	100	42	7
Contest Totals	177	100.00%	123	47	7
Precincts Reporting	1 of 1				

0 Ballots

**INSPECTOR OF ELECTION Allentown 4th Ward**

Vote For 1

	TOTAL	VOTE %	Election Day	Mail Votes	Provisional Votes
Write-In: Scattered	8	8.51%	8	0	0
Write-In: Michael Malone	1	1.06%	1	0	0
Write-In: Michael Baker	1	1.06%	0	1	0
Write-In: Cuar Quiera	1	1.06%	1	0	0
Write-In: Shawn Bingaman <b>Minority Insp</b>	1	1.06%	1	0	0
Write-In: Fredrick Stevens <b>Majority Insp</b>	1	1.06%	1	0	0
Write-In: Sheria Wells	1	1.06%	1	0	0
Write-In Totals	14	14.89%	13	1	0
Not Assigned	0	0.00%	0	0	0
<b>Total Votes Cast</b>	<b>14</b>	<b> 14.89%</b>	<b>13</b>	<b>1</b>	<b>0</b>
Overvotes	0	0.00%	0	0	0
Undervotes	80	85.11%	63	13	4
Contest Totals	94	100.00%	76	14	4
Precincts Reporting	1 of 1				

0 Ballots

Summary Results Report  
MUNICIPAL GENERAL ELECTION

OFFICIAL RESULTS

November 2, 2021

Lehigh County, Pennsylvania

INSPECTOR OF ELECTION Allentown 5th Ward

Vote For 1

	TOTAL	VOTE %	Election Day	Mail Votes	Provisional Votes
Write-In: Scattered	6	5.56%	5	1	0
Write-In Totals	6	5.56%	5	1	0
Not Assigned	0	0.00%	0	0	0
<b>Total Votes Cast</b>	<b>6</b>	<b>5.56%</b>	<b>5</b>	<b>1</b>	<b>0</b>
Overvotes	0	0.00%	0	0	0
Undervotes	102	94.44%	70	31	1
Contest Totals	108	100.00%	75	32	1
Precincts Reporting	1 of 1				

INSPECTOR OF ELECTION Allentown 6th Ward 1st District

Vote For 1

	TOTAL	VOTE %	Election Day	Mail Votes	Provisional Votes
Write-In: Scattered	3	4.48%	2	0	1
Write-In: Stevie Jones	1	1.49%	0	1	0
Write-In: Rachel Osborn	1	1.49%	0	1	0
Write-In: Nancy Hinkle	1	1.49%	0	1	0
Write-In Totals	6	8.96%	2	3	1
Not Assigned	0	0.00%	0	0	0
<b>Total Votes Cast</b>	<b>6</b>	<b>8.96%</b>	<b>2</b>	<b>3</b>	<b>1</b>
Overvotes	0	0.00%	0	0	0
Undervotes	61	91.04%	47	10	4
Contest Totals	67	100.00%	49	13	5
Precincts Reporting	1 of 1				

UNOFFICIAL

1 Ballot

Summary Results Report  
MUNICIPAL GENERAL ELECTION

OFFICIAL RESULTS

November 2, 2021

Lehigh County, Pennsylvania

**INSPECTOR OF ELECTION Allentown 6th Ward 2nd District**

Vote For 1

	TOTAL	VOTE %	Election Day	Mail Votes	Provisional Votes
Write-In: Scattered	11	9.32%	6	5	0
Write-In: John Stanes	1	0.85%	1	0	0
Write-In: Mark Richmond	1	0.85%	1	0	0
Write-In Totals	13	11.02%	8	5	0
Not Assigned	0	0.00%	0	0	0
<b>Total Votes Cast</b>	<b>13</b>	<b>11.02%</b>	<b>8</b>	<b>5</b>	<b>0</b>
Overvotes	0	0.00%	0	0	0
Undervotes	105	88.98%	78	25	2
Contest Totals	118	100.00%	86	30	2
Precincts Reporting	1 of 1				

UNOFFICIAL

2 Ballots

Summary Results Report  
MUNICIPAL GENERAL ELECTION

OFFICIAL RESULTS

November 2, 2021

Lehigh County, Pennsylvania

**INSPECTOR OF ELECTION Allentown 7th Ward**

Vote For 1

	TOTAL	VOTE %	Election Day	Mail Votes	Provisional Votes
Write-In: Scattered	11	6.40%	5	6	0
Write-In: Gilberto Kesto	2	1.16%	2	0	0
Write-In: Daniel Bowser	1	0.58%	1	0	0
Write-In: Tomas Jimenez	1	0.58%	1	0	0
Write-In: Michael Luigule	1	0.58%	1	0	0
Write-In: Ty Cobb	1	0.58%	1	0	0
Write-In: Douglas Ullery	1	0.58%	1	0	0
Write-In: Deborah Miller	1	0.58%	0	1	0
Write-In: Harold Barber	1	0.58%	0	1	0
Write-In Totals	20	11.63%	12	8	0
Not Assigned	0	0.00%	0	0	0
<b>Total Votes Cast</b>	<b>20</b>	<b>11.63%</b>	<b>12</b>	<b>8</b>	<b>0</b>
Overvotes	0	0.00%	0	0	0
Undervotes	152	88.37%	107	45	0
Contest Totals	172	100.00%	119	53	0
Precincts Reporting	1 of 1				

UNOFFICIAL

1 Ballot

Summary Results Report  
MUNICIPAL GENERAL ELECTION

OFFICIAL RESULTS

November 2, 2021

Lehigh County, Pennsylvania

**INSPECTOR OF ELECTION Allentown 8th Ward 1st District**

Vote For 1

	TOTAL	VOTE %	Election Day	Mail Votes	Provisional Votes
Write-In: Maria Pellot	2	2.41%	2	0	0
Write-In: Scattered	1	1.20%	1	0	0
Write-In: Deborah Colon	1	1.20%	1	0	0
Write-In: Darnell Scott	1	1.20%	1	0	0
Write-In Totals	5	6.02%	5	0	0
Not Assigned	0	0.00%	0	0	0
<b>Total Votes Cast</b>	<b>5</b>	<b>6.02%</b>	<b>5</b>	<b>0</b>	<b>0</b>
Overvotes	0	0.00%	0	0	0
Undervotes	78	93.98%	56	21	1
Contest Totals	83	100.00%	61	21	1
Precincts Reporting	1 of 1				

UNOFFICIAL

3 Ballots

**INSPECTOR OF ELECTION Allentown 8th Ward 2nd District**

Vote For 1

	TOTAL	VOTE %	Election Day	Mail Votes	Provisional Votes
Write-In: Scattered	2	2.02%	0	2	0
Write-In: Cheryl Haughney <b>Majority Insp</b>	1	1.01%	0	1	0
Write-In: Patrick Palmer <b>Minority Insp</b>	1	1.01%	0	1	0
Write-In Totals	4	4.04%	0	4	0
Not Assigned	0	0.00%	0	0	0
<b>Total Votes Cast</b>	<b>4</b>	<b>4.04%</b>	<b>0</b>	<b>4</b>	<b>0</b>
Overvotes	0	0.00%	0	0	0
Undervotes	95	95.96%	64	30	1
Contest Totals	99	100.00%	64	34	1
Precincts Reporting	1 of 1				

0 Ballots

Summary Results Report  
MUNICIPAL GENERAL ELECTION

OFFICIAL RESULTS

November 2, 2021

Lehigh County, Pennsylvania

**INSPECTOR OF ELECTION Allentown 8th Ward 3rd District**

Vote For 1

	TOTAL	VOTE %	Election Day	Mail Votes	Provisional Votes
Write-In: Scattered	6	3.95%	5	1	0
Write-In: Maria Pellot <b>Majority Insp</b>	4	2.63%	4	0	0
Write-In: Kenneth Peddy	1	0.66%	0	1	0
Write-In: Dennis Stoner	1	0.66%	1	0	0
Write-In: Geaffrey Hall	1	0.66%	1	0	0
Write-In: Tom Burke	1	0.66%	1	0	0
Write-In: Josh Sharpiro	1	0.66%	1	0	0
Write-In Totals	15	9.87%	13	2	0
Not Assigned	0	0.00%	0	0	0
<b>Total Votes Cast</b>	<b>15</b>	<b>9.87%</b>	<b>13</b>	<b>2</b>	<b>0</b>
Overvotes	0	0.00%	0	0	0
Undervotes	137	90.13%	102	33	2
Contest Totals	152	100.00%	115	35	2
Precincts Reporting	1 of 1				

UNOFFICIAL

Minority  
Inspector

1 Ballot

**INSPECTOR OF ELECTION Allentown 8th Ward 4th District**

Vote For 1

	TOTAL	VOTE %	Election Day	Mail Votes	Provisional Votes
Write-In: Scattered	26	10.00%	18	8	0
Write-In: Deborah Conrad	2	0.77%	2	0	0
Write-In: Michael Kaminski	2	0.77%	2	0	0
Write-In Totals	30	11.54%	22	8	0
Not Assigned	0	0.00%	0	0	0
<b>Total Votes Cast</b>	<b>30</b>	<b>11.54%</b>	<b>22</b>	<b>8</b>	<b>0</b>
Overvotes	0	0.00%	0	0	0
Undervotes	230	88.46%	142	85	3
Contest Totals	260	100.00%	164	93	3
Precincts Reporting	1 of 1				

UNOFFICIAL

4 Ballots

Summary Results Report  
MUNICIPAL GENERAL ELECTION

OFFICIAL RESULTS

November 2, 2021

Lehigh County, Pennsylvania

**INSPECTOR OF ELECTION Allentown 8th Ward 5th District**

Vote For 1

	TOTAL	VOTE %	Election Day	Mail Votes	Provisional Votes
Write-In: Scattered	4	3.77%	4	0	0
Write-In: Brenda Fernandez	1	0.94%	1	0	0
Write-In: James Flowers	1	0.94%	1	0	0
Write-In Totals	6	5.66%	6	0	0
Not Assigned	0	0.00%	0	0	0
<b>Total Votes Cast</b>	<b>6</b>	<b>5.66%</b>	<b>6</b>	<b>0</b>	<b>0</b>
Overvotes	0	0.00%	0	0	0
Undervotes	100	94.34%	72	25	3
Contest Totals	106	100.00%	78	25	3
Precincts Reporting	1 of 1				

UNOFFICIAL

1 Ballot

**INSPECTOR OF ELECTION Allentown 8th Ward 6th District**

Vote For 1

	TOTAL	VOTE %	Election Day	Mail Votes	Provisional Votes
Write-In: Scattered	6	5.45%	4	2	0
Write-In: John Berthal	1	0.91%	1	0	0
Write-In: Karl D Reed	1	0.91%	1	0	0
Write-In Totals	8	7.27%	6	2	0
Not Assigned	0	0.00%	0	0	0
<b>Total Votes Cast</b>	<b>8</b>	<b>7.27%</b>	<b>6</b>	<b>2</b>	<b>0</b>
Overvotes	0	0.00%	0	0	0
Undervotes	102	92.73%	84	17	1
Contest Totals	110	100.00%	90	19	1
Precincts Reporting	1 of 1				

UNOFFICIAL

2 Ballots

Summary Results Report  
MUNICIPAL GENERAL ELECTION

OFFICIAL RESULTS

November 2, 2021

Lehigh County, Pennsylvania

**INSPECTOR OF ELECTION Allentown 8th Ward 7th District**

Vote For 1

	TOTAL	VOTE %	Election Day	Mail Votes	Provisional Votes
Write-In: Scattered	11	3.99%	8	3	0
Write-In: Renee Cohn Jubelier	2	0.72%	2	0	0
Write-In: Brenda Ortiz	1	0.36%	1	0	0
Write-In: Paul Marth	1	0.36%	1	0	0
Write-In: Joe Montaria	1	0.36%	1	0	0
Write-In: Ada Cearden	1	0.36%	0	1	0
Write-In: John Reppert	1	0.36%	0	1	0
Write-In Totals	18	6.52%	13	5	0
Not Assigned	0	0.00%	0	0	0
<b>Total Votes Cast</b>	<b>18</b>	<b>6.52%</b>	<b>13</b>	<b>5</b>	<b>0</b>
Overvotes	0	0.00%	0	0	0
Undervotes	258	93.48%	185	70	3
Contest Totals	276	100.00%	198	75	3
Precincts Reporting	1 of 1				

UNOFFICIAL

2 Ballots

**INSPECTOR OF ELECTION Allentown 9th Ward**

Vote For 1

	TOTAL	VOTE %	Election Day	Mail Votes	Provisional Votes
Write-In: Scattered	9	8.04%	7	2	0
Write-In: Edward Fahrman <i>Minority Insp</i>	1	0.89%	1	0	0
Write-In: Cynthia Mote	1	0.89%	1	0	0
Write-In: Derek Strather <i>Majority Insp</i>	1	0.89%	1	0	0
Write-In Totals	12	10.71%	10	2	0
Not Assigned	0	0.00%	0	0	0
<b>Total Votes Cast</b>	<b>12</b>	<b>10.71%</b>	<b>10</b>	<b>2</b>	<b>0</b>
Overvotes	0	0.00%	0	0	0
Undervotes	100	89.29%	78	21	1
Contest Totals	112	100.00%	88	23	1
Precincts Reporting	1 of 1				

0 Ballots

Summary Results Report  
MUNICIPAL GENERAL ELECTION

OFFICIAL RESULTS

November 2, 2021

Lehigh County, Pennsylvania

**INSPECTOR OF ELECTION Allentown 10th Ward 1st District**

Vote For 1

	TOTAL	VOTE %	Election Day	Mail Votes	Provisional Votes
Write-In: Scattered	9	5.39%	7	1	1
Write-In: Yocco M Scott	2	1.20%	2	0	0
Write-In: Elizabeth Dominquez	1	0.60%	1	0	0
Write-In: Jeffery A Johnson	1	0.60%	0	1	0
Write-In: Paulette Hunter	1	0.60%	1	0	0
Write-In: Robert Ritter	1	0.60%	1	0	0
Write-In: Walter Lewis III	1	0.60%	1	0	0
Write-In: Larry Heckman	1	0.60%	0	1	0
Write-In Totals	17	10.18%	13	3	1
Not Assigned	0	0.00%	0	0	0
<b>Total Votes Cast</b>	<b>17</b>	<b>10.18%</b>	<b>13</b>	<b>3</b>	<b>1</b>
Overvotes	0	0.00%	0	0	0
Undervotes	150	89.82%	130	19	1
Contest Totals	167	100.00%	143	22	2
Precincts Reporting	1 of 1				

UNOFFICIAL

1 Ballot

Summary Results Report  
MUNICIPAL GENERAL ELECTION

OFFICIAL RESULTS

November 2, 2021

Lehigh County, Pennsylvania

**INSPECTOR OF ELECTION Allentown 10th Ward 3rd District**

Vote For 1

	TOTAL	VOTE %	Election Day	Mail Votes	Provisional Votes
Write-In: Scattered	13	11.40%	11	2	0
Write-In: Jessica Ortiz <b>Majority Insp</b>	5	4.39%	5	0	0
Write-In: Greg Kolariu	1	0.88%	1	0	0
Write-In: Richard Ruhf	1	0.88%	1	0	0
Write-In Totals	20	17.54%	18	2	0
Not Assigned	0	0.00%	0	0	0
<b>Total Votes Cast</b>	<b>20</b>	<b>17.54%</b>	<b>18</b>	<b>2</b>	<b>0</b>
Overvotes	0	0.00%	0	0	0
Undervotes	94	82.46%	76	18	0
Contest Totals	114	100.00%	94	20	0
Precincts Reporting	1 of 1				

UNOFFICIAL

Minority  
Inspector

1 Ballot

**INSPECTOR OF ELECTION Allentown 10th Ward 4th District**

Vote For 1

	TOTAL	VOTE %	Election Day	Mail Votes	Provisional Votes
Write-In: Scattered	5	5.10%	5	0	0
Write-In: Dkembe Mutumbo	1	1.02%	1	0	0
Write-In: Christopher Achey	1	1.02%	1	0	0
Write-In: Miguel Torres	1	1.02%	1	0	0
Write-In: Martha Walker	1	1.02%	1	0	0
Write-In: Tanya Haynes	1	1.02%	0	1	0
Write-In: Alene Rock	1	1.02%	0	1	0
Write-In Totals	11	11.22%	9	2	0
Not Assigned	0	0.00%	0	0	0
<b>Total Votes Cast</b>	<b>11</b>	<b>11.22%</b>	<b>9</b>	<b>2</b>	<b>0</b>
Overvotes	0	0.00%	0	0	0
Undervotes	87	88.78%	70	17	0
Contest Totals	98	100.00%	79	19	0
Precincts Reporting	1 of 1				

UNOFFICIAL

1 Ballot

Summary Results Report  
MUNICIPAL GENERAL ELECTION

OFFICIAL RESULTS

November 2, 2021

Lehigh County, Pennsylvania

**INSPECTOR OF ELECTION Allentown 11th Ward 1st District**

Vote For 1

	TOTAL	VOTE %	Election Day	Mail Votes	Provisional Votes
Write-In: Scattered	6	5.00%	6	0	0
Write-In: Stanley Rauenell	1	0.83%	1	0	0
Write-In Totals	7	5.83%	7	0	0
Not Assigned	0	0.00%	0	0	0
<b>Total Votes Cast</b>	<b>7</b>	<b>5.83%</b>	<b>7</b>	<b>0</b>	<b>0</b>
Overvotes	0	0.00%	0	0	0
Undervotes	113	94.17%	92	21	0
Contest Totals	120	100.00%	99	21	0
Precincts Reporting	1 of 1				

UNOFFICIAL

2 Ballots

**INSPECTOR OF ELECTION Allentown 11th Ward 2nd District**

Vote For 1

	TOTAL	VOTE %	Election Day	Mail Votes	Provisional Votes
Write-In: Scattered	9	9.47%	7	2	0
Write-In: Ray O'Connell	1	1.05%	0	1	0
Write-In: Douglas G Reichley	1	1.05%	0	1	0
Write-In: Caul Quiera <b>Minority Insp</b>	1	1.05%	0	1	0
Write-In: Douglas Kunkle <b>Majority Insp</b>	1	1.05%	1	0	0
Write-In: Zina A Bethea-Dawson	1	1.05%	1	0	0
Write-In: Christopher Kavanau	1	1.05%	1	0	0
Write-In Totals	15	15.79%	10	5	0
Not Assigned	0	0.00%	0	0	0
<b>Total Votes Cast</b>	<b>15</b>	<b>15.79%</b>	<b>10</b>	<b>5</b>	<b>0</b>
Overvotes	0	0.00%	0	0	0
Undervotes	80	84.21%	51	29	0
Contest Totals	95	100.00%	61	34	0
Precincts Reporting	1 of 1				

0 Ballots

Summary Results Report  
MUNICIPAL GENERAL ELECTION

OFFICIAL RESULTS

November 2, 2021

Lehigh County, Pennsylvania

**INSPECTOR OF ELECTION Allentown 11th Ward 3rd District**

Vote For 1

	TOTAL	VOTE %	Election Day	Mail Votes	Provisional Votes
Write-In: Scattered	19	9.27%	14	5	0
Write-In: Barbara Robinson	3	1.46%	3	0	0
Write-In: Glenn Granitz	2	0.98%	0	2	0
Write-In Totals	24	11.71%	17	7	0
Not Assigned	0	0.00%	0	0	0
<b>Total Votes Cast</b>	<b>24</b>	<b>11.71%</b>	<b>17</b>	<b>7</b>	<b>0</b>
Overvotes	0	0.00%	0	0	0
Undervotes	181	88.29%	147	32	2
Contest Totals	205	100.00%	164	39	2
Precincts Reporting	1 of 1				

0 Ballots

**INSPECTOR OF ELECTION Allentown 11th Ward 4th District**

Vote For 1

	TOTAL	VOTE %	Election Day	Mail Votes	Provisional Votes
Write-In: Scattered	23	7.06%	18	5	0
Write-In: Joseph Stauffer	2	0.61%	0	2	0
Write-In: Cynthia DeJesus	2	0.61%	2	0	0
Write-In: Abigail Strasser	2	0.61%	2	0	0
Write-In Totals	29	8.90%	22	7	0
Not Assigned	0	0.00%	0	0	0
<b>Total Votes Cast</b>	<b>29</b>	<b>8.90%</b>	<b>22</b>	<b>7</b>	<b>0</b>
Overvotes	0	0.00%	0	0	0
Undervotes	297	91.10%	209	88	0
Contest Totals	326	100.00%	231	95	0
Precincts Reporting	1 of 1				

UNOFFICIAL

2 Ballots

Summary Results Report  
MUNICIPAL GENERAL ELECTION

OFFICIAL RESULTS

November 2, 2021

Lehigh County, Pennsylvania

INSPECTOR OF ELECTION Allentown 11th Ward 5th District

Vote For 1

	TOTAL	VOTE %	Election Day	Mail Votes	Provisional Votes
Write-In: Scattered	3	1.23%	3	0	0
Write-In: Kathlea Middleton	1	0.41%	1	0	0
Write-In: Diana Barna	1	0.41%	1	0	0
Write-In: Dan Pelagio <b>Majority Insp</b>	1	0.41%	0	1	0
Write-In: Robert E Smith Jr	1	0.41%	0	1	0
Write-In: Leyla Spearro	1	0.41%	1	0	0
Write-In: Les Ypuaden	1	0.41%	1	0	0
Write-In: Tim Ramos	1	0.41%	1	0	0
Write-In: Chenla Long	1	0.41%	1	0	0
Write-In: Paul Davis	1	0.41%	1	0	0
Write-In: Cece Gerlach <b>Minority Insp</b>	1	0.41%	1	0	0
Write-In: Mark Dennis	1	0.41%	1	0	0
Write-In Totals	14	5.76%	12	2	0
Not Assigned	0	0.00%	0	0	0
<b>Total Votes Cast</b>	<b>14</b>	<b>5.76%</b>	<b>12</b>	<b>2</b>	<b>0</b>
Overvotes	0	0.00%	0	0	0
Undervotes	229	94.24%	155	71	3
Contest Totals	243	100.00%	167	73	3
Precincts Reporting	1 of 1				

0 Ballots

Summary Results Report  
MUNICIPAL GENERAL ELECTION

OFFICIAL RESULTS

November 2, 2021

Lehigh County, Pennsylvania

**INSPECTOR OF ELECTION Allentown 11th Ward 6th District**

Vote For 1

	TOTAL	VOTE %	Election Day	Mail Votes	Provisional Votes
REP Mary S Wagner	264	68.22%	202	58	4
Write-In: Scattered	5	1.29%	4	1	0
Write-In: Matthew Heffelfinger	1	0.26%	1	0	0
Write-In: Tom Houck	1	0.26%	0	1	0
Write-In: Allison Slate	1	0.26%	0	1	0
Write-In Totals	8	2.07%	5	3	0
Not Assigned	0	0.00%	0	0	0
<b>Total Votes Cast</b>	<b>272</b>	<b>70.28%</b>	<b>207</b>	<b>61</b>	<b>4</b>
Overvotes	0	0.00%	0	0	0
Undervotes	115	29.72%	72	41	2
Contest Totals	387	100.00%	279	102	6
Precincts Reporting	1 of 1				

UNOFFICIAL

1 Ballot

Minority  
Inspector

Summary Results Report  
MUNICIPAL GENERAL ELECTION

OFFICIAL RESULTS

November 2, 2021

Lehigh County, Pennsylvania

INSPECTOR OF ELECTION Allentown 11th Ward 7th District

Vote For 1

	TOTAL	VOTE %	Election Day	Mail Votes	Provisional Votes
Write-In: Scattered	10	2.93%	6	4	0
Write-In: Mary Smith	1	0.29%	0	1	0
Write-In: Laurie Jenkins <b>Majority Insp</b>	1	0.29%	1	0	0
Write-In: Lucas Heckenberger	1	0.29%	1	0	0
Write-In: Michael Honeywell <b>Minority Insp</b>	1	0.29%	1	0	0
Write-In: Ray OConnell	1	0.29%	1	0	0
Write-In: Benjamin Stemrich	1	0.29%	1	0	0
Write-In: Derick Dupree	1	0.29%	1	0	0
Write-In: Nancy Myers	1	0.29%	0	1	0
Write-In Totals	18	5.28%	12	6	0
Not Assigned	0	0.00%	0	0	0
<b>Total Votes Cast</b>	<b>18</b>	<b>5.28%</b>	<b>12</b>	<b>6</b>	<b>0</b>
Overvotes	0	0.00%	0	0	0
Undervotes	323	94.72%	231	90	2
Contest Totals	341	100.00%	243	96	2
Precincts Reporting	1 of 1				

0 Ballots

Summary Results Report  
MUNICIPAL GENERAL ELECTION

OFFICIAL RESULTS

November 2, 2021

Lehigh County, Pennsylvania

**INSPECTOR OF ELECTION Allentown 12th Ward 1st District**

Vote For 1

	TOTAL	VOTE %	Election Day	Mail Votes	Provisional Votes
Write-In: Scattered	12	7.79%	9	3	0
Write-In: Brenda Fernandez	3	1.95%	0	3	0
Write-In: Daniel Myers	1	0.65%	0	1	0
Write-In: Gerald Collins	1	0.65%	0	1	0
Write-In: Justin Bold	1	0.65%	0	1	0
Write-In: Tom Houck	1	0.65%	1	0	0
Write-In Totals	19	12.34%	10	9	0
Not Assigned	0	0.00%	0	0	0
<b>Total Votes Cast</b>	<b>19</b>	<b>12.34%</b>	<b>10</b>	<b>9</b>	<b>0</b>
Overvotes	0	0.00%	0	0	0
Undervotes	135	87.66%	72	60	3
Contest Totals	154	100.00%	82	69	3
Precincts Reporting	1 of 1				

UNOFFICIAL

2 Ballots

**INSPECTOR OF ELECTION Allentown 12th Ward 2nd District**

Vote For 1

	TOTAL	VOTE %	Election Day	Mail Votes	Provisional Votes
Write-In: Scattered	11	5.53%	9	2	0
Write-In: Brenda Fernandez	1	0.50%	1	0	0
Write-In: Allison Branche	1	0.50%	0	1	0
Write-In Totals	13	6.53%	10	3	0
Not Assigned	0	0.00%	0	0	0
<b>Total Votes Cast</b>	<b>13</b>	<b>6.53%</b>	<b>10</b>	<b>3</b>	<b>0</b>
Overvotes	0	0.00%	0	0	0
Undervotes	186	93.47%	108	78	0
Contest Totals	199	100.00%	118	81	0
Precincts Reporting	1 of 1				

UNOFFICIAL

5 Ballots

Summary Results Report  
MUNICIPAL GENERAL ELECTION

OFFICIAL RESULTS

November 2, 2021

Lehigh County, Pennsylvania

**INSPECTOR OF ELECTION Allentown 12th Ward 3rd District**

Vote For 1

	TOTAL	VOTE %	Election Day	Mail Votes	Provisional Votes
Write-In: Scattered	7	2.68%	5	2	0
Write-In: Mary S Wagner	1	0.38%	1	0	0
Write-In: Ryan M Fay	1	0.38%	1	0	0
Write-In: Drew Compton	1	0.38%	1	0	0
Write-In: Rowland Sciffert	1	0.38%	1	0	0
Write-In: Suelynn Higgins	1	0.38%	1	0	0
Write-In: Roimer Santana	1	0.38%	0	1	0
Write-In Totals	13	4.98%	10	3	0
Not Assigned	0	0.00%	0	0	0
<b>Total Votes Cast</b>	<b>13</b>	<b>4.98%</b>	<b>10</b>	<b>3</b>	<b>0</b>
Overvotes	0	0.00%	0	0	0
Undervotes	248	95.02%	175	72	1
Contest Totals	261	100.00%	185	75	1
Precincts Reporting	1 of 1				

UNOFFICIAL

3 Ballots

**INSPECTOR OF ELECTION Allentown 12th Ward 4th District**

Vote For 1

	TOTAL	VOTE %	Election Day	Mail Votes	Provisional Votes
Write-In: Scattered	8	2.72%	4	4	0
Write-In: Samuel Newton	2	0.68%	2	0	0
Write-In: Robert Kahler	1	0.34%	1	0	0
Write-In Totals	11	3.74%	7	4	0
Not Assigned	0	0.00%	0	0	0
<b>Total Votes Cast</b>	<b>11</b>	<b>3.74%</b>	<b>7</b>	<b>4</b>	<b>0</b>
Overvotes	0	0.00%	0	0	0
Undervotes	283	96.26%	189	92	2
Contest Totals	294	100.00%	196	96	2
Precincts Reporting	1 of 1				

UNOFFICIAL

2 Ballots

Summary Results Report  
MUNICIPAL GENERAL ELECTION

OFFICIAL RESULTS

November 2, 2021

Lehigh County, Pennsylvania

**INSPECTOR OF ELECTION Allentown 12th Ward 5th District**

Vote For 1

	TOTAL	VOTE %	Election Day	Mail Votes	Provisional Votes
DEM Brenda Fernandez	129	60.00%	82	45	2
Write-In: Scattered	1	0.47%	1	0	0
Write-In: Bonnie Cavote	1	0.47%	1	0	0
Write-In: Kathleen M Stokko	1	0.47%	1	0	0
Write-In: Curt Bush	1	0.47%	1	0	0
Write-In Totals	4	1.86%	4	0	0
Not Assigned	0	0.00%	0	0	0
<b>Total Votes Cast</b>	<b>133</b>	<b>61.86%</b>	<b>86</b>	<b>45</b>	<b>2</b>
Overvotes	0	0.00%	0	0	0
Undervotes	82	38.14%	73	8	1
Contest Totals	215	100.00%	159	53	3
Precincts Reporting	1 of 1				

UNOFFICIAL

Minority  
Inspector

1 Ballot

**INSPECTOR OF ELECTION Allentown 13th Ward 1st District**

Vote For 1

	TOTAL	VOTE %	Election Day	Mail Votes	Provisional Votes
DEM Cheryl A Haughney	164	81.59%	110	52	2
Write-In: Scattered	0	0.00%	0	0	0
Write-In Totals	0	0.00%	0	0	0
Not Assigned	0	0.00%	0	0	0
<b>Total Votes Cast</b>	<b>164</b>	<b>81.59%</b>	<b>110</b>	<b>52</b>	<b>2</b>
Overvotes	0	0.00%	0	0	0
Undervotes	37	18.41%	34	2	1
Contest Totals	201	100.00%	144	54	3
Precincts Reporting	1 of 1				

Summary Results Report  
MUNICIPAL GENERAL ELECTION

OFFICIAL RESULTS

November 2, 2021

Lehigh County, Pennsylvania

**INSPECTOR OF ELECTION Allentown 13th Ward 2nd District**

Vote For 1

	TOTAL	VOTE %	Election Day	Mail Votes	Provisional Votes
DEM Rachel B Osborn	98	68.06%	72	25	1
Write-In: Scattered	3	2.08%	3	0	0
Write-In: Chris Murphy	1	0.69%	1	0	0
Write-In Totals	4	2.78%	4	0	0
Not Assigned	0	0.00%	0	0	0
<b>Total Votes Cast</b>	<b>102</b>	<b>70.83%</b>	<b>76</b>	<b>25</b>	<b>1</b>
Overvotes	0	0.00%	0	0	0
Undervotes	42	29.17%	37	4	1
Contest Totals	144	100.00%	113	29	2
Precincts Reporting	1 of 1				

UNOFFICIAL

Minority Inspector

2 Ballots

**INSPECTOR OF ELECTION Allentown 13th Ward 3rd District**

Vote For 1

	TOTAL	VOTE %	Election Day	Mail Votes	Provisional Votes
Write-In: Scattered	9	4.59%	5	4	0
Write-In: Fred Greene	1	0.51%	0	1	0
Write-In: Janet Ervin	1	0.51%	1	0	0
Write-In: Mike Scozzees <b>Majority Insp</b>	1	0.51%	1	0	0
Write-In: Tom Kober	1	0.51%	1	0	0
Write-In: Sheree Morris-Horton <b>Minority Insp</b>	1	0.51%	1	0	0
Write-In: Sherry Faux	1	0.51%	1	0	0
Write-In Totals	15	7.65%	10	5	0
Not Assigned	0	0.00%	0	0	0
<b>Total Votes Cast</b>	<b>15</b>	<b>7.65%</b>	<b>10</b>	<b>5</b>	<b>0</b>
Overvotes	0	0.00%	0	0	0
Undervotes	181	92.35%	131	45	5
Contest Totals	196	100.00%	141	50	5
Precincts Reporting	1 of 1				

0 Ballots

Summary Results Report  
MUNICIPAL GENERAL ELECTION

OFFICIAL RESULTS

November 2, 2021

Lehigh County, Pennsylvania

INSPECTOR OF ELECTION Allentown 13th Ward 4th District

Vote For 1

	TOTAL	VOTE %	Election Day	Mail Votes	Provisional Votes
REP Gwendolyn J Unger	80	51.95%	68	12	0
Write-In: Scattered	1	0.65%	1	0	0
Write-In: Solomon Tembo	1	0.65%	1	0	0
Write-In: Timothy Smith <b>Minority Insp</b>	1	0.65%	0	1	0
Write-In Totals	3	1.95%	2	1	0
Not Assigned	0	0.00%	0	0	0
<b>Total Votes Cast</b>	<b>83</b>	<b>53.90%</b>	<b>70</b>	<b>13</b>	<b>0</b>
Overvotes	0	0.00%	0	0	0
Undervotes	71	46.10%	53	17	1
Contest Totals	154	100.00%	123	30	1
Precincts Reporting	1 of 1				

0 Ballots

INSPECTOR OF ELECTION Allentown 14th Ward 1st District

Vote For 1

	TOTAL	VOTE %	Election Day	Mail Votes	Provisional Votes
Write-In: Scattered	19	6.48%	15	4	0
Write-In: David Anthony	14	4.78%	14	0	0
Write-In: Jeanette Ortiz-Ofray	1	0.34%	1	0	0
Write-In: Ann K Snyder	1	0.34%	1	0	0
Write-In: Gerry Gross	1	0.34%	1	0	0
Write-In: Michael McKenna	1	0.34%	0	1	0
Write-In: Phoebe D Harris	1	0.34%	0	1	0
Write-In Totals	38	12.97%	32	6	0
Not Assigned	0	0.00%	0	0	0
<b>Total Votes Cast</b>	<b>38</b>	<b>12.97%</b>	<b>32</b>	<b>6</b>	<b>0</b>
Overvotes	0	0.00%	0	0	0
Undervotes	255	87.03%	194	59	2
Contest Totals	293	100.00%	226	65	2
Precincts Reporting	1 of 1				

UNOFFICIAL

Minority Inspector

1 Ballot

Summary Results Report  
MUNICIPAL GENERAL ELECTION

OFFICIAL RESULTS

November 2, 2021

Lehigh County, Pennsylvania

**INSPECTOR OF ELECTION Allentown 14th Ward 2nd District**

Vote For 1

	TOTAL	VOTE %	Election Day	Mail Votes	Provisional Votes
Write-In: Scattered	21	8.02%	16	5	0
Write-In: Shelley Ortiz	2	0.76%	2	0	0
Write-In: Andrew C Snyder	2	0.76%	2	0	0
Write-In Totals	25	9.54%	20	5	0
Not Assigned	0	0.00%	0	0	0
<b>Total Votes Cast</b>	<b>25</b>	<b>9.54%</b>	<b>20</b>	<b>5</b>	<b>0</b>
Overvotes	0	0.00%	0	0	0
Undervotes	237	90.46%	166	71	0
Contest Totals	262	100.00%	186	76	0
Precincts Reporting	1 of 1				

UNOFFICIAL

2 Ballots

**INSPECTOR OF ELECTION Allentown 15th Ward 1st District**

Vote For 1

	TOTAL	VOTE %	Election Day	Mail Votes	Provisional Votes
DEM Nancy Hinkle	220	75.34%	143	76	1
Write-In: John Remer	1	0.34%	1	0	0
Write-In: Scattered	1	0.34%	1	0	0
Write-In Totals	2	0.68%	2	0	0
Not Assigned	0	0.00%	0	0	0
<b>Total Votes Cast</b>	<b>222</b>	<b>76.03%</b>	<b>145</b>	<b>76</b>	<b>1</b>
Overvotes	0	0.00%	0	0	0
Undervotes	70	23.97%	61	9	0
Contest Totals	292	100.00%	206	85	1
Precincts Reporting	1 of 1				

UNOFFICIAL

Minority  
Inspector

1 Ballot

Summary Results Report  
MUNICIPAL GENERAL ELECTION

OFFICIAL RESULTS

November 2, 2021

Lehigh County, Pennsylvania

**INSPECTOR OF ELECTION Allentown 15th Ward 2nd District**

Vote For 1

	TOTAL	VOTE %	Election Day	Mail Votes	Provisional Votes
Write-In: Scattered	31	9.66%	24	7	0
Write-In: Mark P Bogonovich	2	0.62%	0	2	0
Write-In: Matthew Hengeveld	2	0.62%	2	0	0
Write-In Totals	35	10.90%	26	9	0
Not Assigned	0	0.00%	0	0	0
<b>Total Votes Cast</b>	<b>35</b>	<b>10.90%</b>	<b>26</b>	<b>9</b>	<b>0</b>
Overvotes	0	0.00%	0	0	0
Undervotes	286	89.10%	210	74	2
Contest Totals	321	100.00%	236	83	2
Precincts Reporting	1 of 1				

UNOFFICIAL

2 Ballots

Summary Results Report  
MUNICIPAL GENERAL ELECTION

OFFICIAL RESULTS

November 2, 2021

Lehigh County, Pennsylvania

**INSPECTOR OF ELECTION Allentown 15th Ward 3rd District**

Vote For 1

	TOTAL	VOTE %	Election Day	Mail Votes	Provisional Votes
Write-In: Scattered	17	5.12%	12	5	0
Write-In: Cece Gerlach	2	0.60%	0	2	0
Write-In: Matt Snyder	1	0.30%	0	1	0
Write-In: Ray O'Connell	1	0.30%	0	1	0
Write-In: Donald Paulus	1	0.30%	0	1	0
Write-In: David Bonner	1	0.30%	1	0	0
Write-In: Spencer Hamm	1	0.30%	1	0	0
Write-In: Brian Fallon	1	0.30%	1	0	0
Write-In: James Lisicky	1	0.30%	1	0	0
Write-In: Steve Couch	1	0.30%	1	0	0
Write-In Totals	27	8.13%	17	10	0
Not Assigned	0	0.00%	0	0	0
<b>Total Votes Cast</b>	<b>27</b>	<b>8.13%</b>	<b>17</b>	<b>10</b>	<b>0</b>
Overvotes	0	0.00%	0	0	0
Undervotes	305	91.87%	194	108	3
Contest Totals	332	100.00%	211	118	3
Precincts Reporting	1 of 1				

UNOFFICIAL

3 Ballots

Summary Results Report  
MUNICIPAL GENERAL ELECTION

OFFICIAL RESULTS

November 2, 2021

Lehigh County, Pennsylvania

**INSPECTOR OF ELECTION Allentown 15th Ward 4th District**

Vote For 1

	TOTAL	VOTE %	Election Day	Mail Votes	Provisional Votes
Write-In: Scattered	13	7.03%	11	2	0
Write-In: Brenda Fernandez	1	0.54%	0	1	0
Write-In: Alex Torres	1	0.54%	1	0	0
Write-In Totals	15	8.11%	12	3	0
Not Assigned	0	0.00%	0	0	0
<b>Total Votes Cast</b>	<b>15</b>	<b>8.11%</b>	<b>12</b>	<b>3</b>	<b>0</b>
Overvotes	0	0.00%	0	0	0
Undervotes	170	91.89%	117	52	1
Contest Totals	185	100.00%	129	55	1
Precincts Reporting	1 of 1				

UNOFFICIAL

1 Ballot

**INSPECTOR OF ELECTION Allentown 16th Ward 1st District**

Vote For 1

	TOTAL	VOTE %	Election Day	Mail Votes	Provisional Votes
Write-In: Scattered	9	3.88%	9	0	0
Write-In: Ray O'Connell	1	0.43%	0	1	0
Write-In: Carmen Calle	1	0.43%	1	0	0
Write-In: MARY Jo Warmkessel	1	0.43%	1	0	0
Write-In: Cheryl A Haughney	1	0.43%	0	1	0
Write-In Totals	13	5.60%	11	2	0
Not Assigned	0	0.00%	0	0	0
<b>Total Votes Cast</b>	<b>13</b>	<b>5.60%</b>	<b>11</b>	<b>2</b>	<b>0</b>
Overvotes	0	0.00%	0	0	0
Undervotes	219	94.40%	150	65	4
Contest Totals	232	100.00%	161	67	4
Precincts Reporting	1 of 1				

UNOFFICIAL

2 Ballots

Summary Results Report  
MUNICIPAL GENERAL ELECTION

OFFICIAL RESULTS

November 2, 2021

Lehigh County, Pennsylvania

**INSPECTOR OF ELECTION Allentown 16th Ward 2nd District**

Vote For 1

	TOTAL	VOTE %	Election Day	Mail Votes	Provisional Votes
Write-In: Scattered	25	6.19%	19	5	1
Write-In: Mary Jo Warmkessel	3	0.74%	3	0	0
Write-In: Fred Banuelos	2	0.50%	2	0	0
Write-In Totals	30	7.43%	24	5	1
Not Assigned	0	0.00%	0	0	0
<b>Total Votes Cast</b>	<b>30</b>	<b>7.43%</b>	<b>24</b>	<b>5</b>	<b>1</b>
Overvotes	0	0.00%	0	0	0
Undervotes	374	92.57%	229	141	4
Contest Totals	404	100.00%	253	146	5
Precincts Reporting	1 of 1				

UNOFFICIAL

4 Ballots

**INSPECTOR OF ELECTION Allentown 17th Ward 1st District**

Vote For 1

	TOTAL	VOTE %	Election Day	Mail Votes	Provisional Votes
Write-In: Scattered	14	4.70%	8	6	0
Write-In: Daniel Quinones <b>Majority Insp</b>	2	0.67%	2	0	0
Write-In: Richard C Riedy <b>Minority Insp</b>	2	0.67%	2	0	0
Write-In Totals	18	6.04%	12	6	0
Not Assigned	0	0.00%	0	0	0
<b>Total Votes Cast</b>	<b>18</b>	<b>6.04%</b>	<b>12</b>	<b>6</b>	<b>0</b>
Overvotes	0	0.00%	0	0	0
Undervotes	280	93.96%	181	95	4
Contest Totals	298	100.00%	193	101	4
Precincts Reporting	1 of 1				

0 Ballots

Summary Results Report  
MUNICIPAL GENERAL ELECTION

OFFICIAL RESULTS

November 2, 2021

Lehigh County, Pennsylvania

**INSPECTOR OF ELECTION Allentown 17th Ward 2nd District**

Vote For 1

	TOTAL	VOTE %	Election Day	Mail Votes	Provisional Votes
Write-In: Scattered	5	1.35%	3	1	1
Write-In: Frederick Koons	2	0.54%	2	0	0
Write-In: Diane Sowards	1	0.27%	1	0	0
Write-In: Aloysigs P Canner	1	0.27%	1	0	0
Write-In: Thomas Santara	1	0.27%	1	0	0
Write-In: Joe McMahon	1	0.27%	0	1	0
Write-In Totals	11	2.96%	8	2	1
Not Assigned	0	0.00%	0	0	0
<b>Total Votes Cast</b>	<b>11</b>	<b>2.96%</b>	<b>8</b>	<b>2</b>	<b>1</b>
Overvotes	0	0.00%	0	0	0
Undervotes	360	97.04%	239	118	3
Contest Totals	371	100.00%	247	120	4
Precincts Reporting	1 of 1				

UNOFFICIAL  
1 Ballot

**INSPECTOR OF ELECTION Allentown 17th Ward 3rd District**

Vote For 1

	TOTAL	VOTE %	Election Day	Mail Votes	Provisional Votes
Write-In: Scattered	12	2.86%	8	4	0
Write-In: William V McCarthy	2	0.48%	0	2	0
Write-In: Richard Rogers	2	0.48%	2	0	0
Write-In: Jane Ervin	2	0.48%	0	2	0
Write-In Totals	18	4.30%	10	8	0
Not Assigned	0	0.00%	0	0	0
<b>Total Votes Cast</b>	<b>18</b>	<b>4.30%</b>	<b>10</b>	<b>8</b>	<b>0</b>
Overvotes	0	0.00%	0	0	0
Undervotes	401	95.70%	239	157	5
Contest Totals	419	100.00%	249	165	5
Precincts Reporting	1 of 1				

UNOFFICIAL  
2 Ballots

Summary Results Report  
MUNICIPAL GENERAL ELECTION

OFFICIAL RESULTS

November 2, 2021

Lehigh County, Pennsylvania

**INSPECTOR OF ELECTION Allentown 17th Ward 4th District**

Vote For 1

	TOTAL	VOTE %	Election Day	Mail Votes	Provisional Votes
Write-In: Scattered	53	5.10%	33	17	3
Write-In: David Bodnar	3	0.29%	3	0	0
Write-In: Ray O'Connell	2	0.19%	0	2	0
Write-In: Dale Fritchman	2	0.19%	2	0	0
Write-In: Thomas V Whalen	2	0.19%	0	2	0
Write-In: Marc S Fisher	2	0.19%	0	2	0
Write-In: Gene Hahn	2	0.19%	0	2	0
Write-In: Steven H Wilson	2	0.19%	2	0	0
Write-In: Enid Santiago	2	0.19%	0	2	0
Write-In Totals	70	6.74%	40	27	3
Not Assigned	0	0.00%	0	0	0
<b>Total Votes Cast</b>	<b>70</b>	<b>6.74%</b>	<b>40</b>	<b>27</b>	<b>3</b>
Overvotes	0	0.00%	0	0	0
Undervotes	969	93.26%	543	414	12
Contest Totals	1,039	100.00%	583	441	15
Precincts Reporting	2 of 2				

UNOFFICIAL

4 Ballots

Summary Results Report  
MUNICIPAL GENERAL ELECTION

OFFICIAL RESULTS

November 2, 2021

Lehigh County, Pennsylvania

**INSPECTOR OF ELECTION Allentown 18th Ward 1st District**

Vote For 1

	TOTAL	VOTE %	Election Day	Mail Votes	Provisional Votes
Write-In: Scattered	7	1.98%	6	1	0
Write-In: Oliver Keilly	1	0.28%	0	1	0
Write-In: Jeff Glazier	1	0.28%	0	1	0
Write-In: Kenneth Trunfo	1	0.28%	1	0	0
Write-In Totals	10	2.83%	7	3	0
Not Assigned	0	0.00%	0	0	0
<b>Total Votes Cast</b>	<b>10</b>	<b>2.83%</b>	<b>7</b>	<b>3</b>	<b>0</b>
Overvotes	0	0.00%	0	0	0
Undervotes	343	97.17%	234	106	3
Contest Totals	353	100.00%	241	109	3
Precincts Reporting	1 of 1				

UNOFFICIAL

2 Ballots

**INSPECTOR OF ELECTION Allentown 18th Ward 2nd District**

Vote For 1

	TOTAL	VOTE %	Election Day	Mail Votes	Provisional Votes
DEM Oliver V Reilly	294	62.16%	186	105	3
Write-In: Scattered	2	0.42%	2	0	0
Write-In: Jay Stealo	1	0.21%	1	0	0
Write-In: Steve Davids	1	0.21%	1	0	0
Write-In: Ethan Martin	1	0.21%	1	0	0
Write-In Totals	5	1.06%	5	0	0
Not Assigned	0	0.00%	0	0	0
<b>Total Votes Cast</b>	<b>299</b>	<b>63.21%</b>	<b>191</b>	<b>105</b>	<b>3</b>
Overvotes	0	0.00%	0	0	0
Undervotes	174	36.79%	141	32	1
Contest Totals	473	100.00%	332	137	4
Precincts Reporting	2 of 2				

UNOFFICIAL

1 Ballots

Minority Inspector

Summary Results Report  
MUNICIPAL GENERAL ELECTION

OFFICIAL RESULTS

November 2, 2021

Lehigh County, Pennsylvania

**INSPECTOR OF ELECTION Allentown 19th Ward 1st District**

Vote For 1

	TOTAL	VOTE %	Election Day	Mail Votes	Provisional Votes
Write-In: Scattered	15	7.04%	11	4	0
Write-In: Brenda Fernandez	2	0.94%	0	2	0
Write-In: Marie Ployt	1	0.47%	0	1	0
Write-In Totals	18	8.45%	11	7	0
Not Assigned	0	0.00%	0	0	0
<b>Total Votes Cast</b>	<b>18</b>	<b>8.45%</b>	<b>11</b>	<b>7</b>	<b>0</b>
Overvotes	0	0.00%	0	0	0
Undervotes	195	91.55%	122	71	2
Contest Totals	213	100.00%	133	78	2
Precincts Reporting	1 of 1				

UNOFFICIAL

1 Ballot

**INSPECTOR OF ELECTION Allentown 19th Ward 2nd District**

Vote For 1

	TOTAL	VOTE %	Election Day	Mail Votes	Provisional Votes
Write-In: Scattered	13	4.91%	8	5	0
Write-In: Shari Nonnemacher	1	0.38%	0	1	0
Write-In: Tom Lehr	1	0.38%	0	1	0
Write-In: Abbas Monavage	1	0.38%	1	0	0
Write-In Totals	16	6.04%	9	7	0
Not Assigned	0	0.00%	0	0	0
<b>Total Votes Cast</b>	<b>16</b>	<b>6.04%</b>	<b>9</b>	<b>7</b>	<b>0</b>
Overvotes	0	0.00%	0	0	0
Undervotes	249	93.96%	165	79	5
Contest Totals	265	100.00%	174	86	5
Precincts Reporting	1 of 1				

UNOFFICIAL

3 Ballots

Summary Results Report  
MUNICIPAL GENERAL ELECTION

OFFICIAL RESULTS

November 2, 2021

Lehigh County, Pennsylvania

**INSPECTOR OF ELECTION Allentown 19th Ward 3rd District**

Vote For 1

	TOTAL	VOTE %	Election Day	Mail Votes	Provisional Votes
Write-In: Scattered	10	4.15%	9	1	0
Write-In: Timothy P Sullivan	1	0.41%	1	0	0
Write-In: Timothy Anger	1	0.41%	1	0	0
Write-In: Victoria L Salazar	1	0.41%	1	0	0
Write-In: Marget Zeppenfelt	1	0.41%	1	0	0
Write-In: Joseph E Hoffman	1	0.41%	1	0	0
Write-In: Karin Franco	1	0.41%	0	1	0
Write-In: John Wolkmin	1	0.41%	0	1	0
Write-In Totals	17	7.05%	14	3	0
Not Assigned	0	0.00%	0	0	0
<b>Total Votes Cast</b>	<b>17</b>	<b>7.05%</b>	<b>14</b>	<b>3</b>	<b>0</b>
Overvotes	0	0.00%	0	0	0
Undervotes	224	92.95%	164	58	2
Contest Totals	241	100.00%	178	61	2
Precincts Reporting	1 of 1				

UNOFFICIAL

2 Ballots

**INSPECTOR OF ELECTION Allentown 19th Ward 4th District**

Vote For 1

	TOTAL	VOTE %	Election Day	Mail Votes	Provisional Votes
Write-In: Scattered	12	6.56%	9	3	0
Write-In: Brenda Fernandez	2	1.09%	1	1	0
Write-In: Deborah Giltz-Self	1	0.55%	0	1	0
Write-In Totals	15	8.20%	10	5	0
Not Assigned	0	0.00%	0	0	0
<b>Total Votes Cast</b>	<b>15</b>	<b>8.20%</b>	<b>10</b>	<b>5</b>	<b>0</b>
Overvotes	0	0.00%	0	0	0
Undervotes	168	91.80%	114	52	2
Contest Totals	183	100.00%	124	57	2
Precincts Reporting	1 of 1				

UNOFFICIAL

2 Ballots

Summary Results Report  
MUNICIPAL GENERAL ELECTION

OFFICIAL RESULTS

November 2, 2021

Lehigh County, Pennsylvania

INSPECTOR OF ELECTION Allentown 19th Ward 5th District

Vote For 1

	TOTAL	VOTE %	Election Day	Mail Votes	Provisional Votes
Write-In: Scattered	14	4.11%	9	5	0
Write-In: Jeffery McGinky <b>Minority Insp</b>	1	0.29%	0	1	0
Write-In: Jeff Duff	1	0.29%	1	0	0
Write-In: Oliver V Reilly	1	0.29%	1	0	0
Write-In: Michael Morrissey <b>Majority Insp</b>	1	0.29%	1	0	0
Write-In Totals	18	5.28%	12	6	0
Not Assigned	0	0.00%	0	0	0
<b>Total Votes Cast</b>	<b>18</b>	<b>5.28%</b>	<b>12</b>	<b>6</b>	<b>0</b>
Overvotes	0	0.00%	0	0	0
Undervotes	323	94.72%	206	112	5
Contest Totals	341	100.00%	218	118	5
Precincts Reporting	2 of 2				

0 Ballots

INSPECTOR OF ELECTION Allentown 19th Ward 6th District

Vote For 1

	TOTAL	VOTE %	Election Day	Mail Votes	Provisional Votes
Write-In: Scattered	24	6.59%	14	8	2
Write-In: William Neal	1	0.27%	0	1	0
Write-In: Christian Ferro	1	0.27%	1	0	0
Write-In: Sheila Alvarado	1	0.27%	1	0	0
Write-In Totals	27	7.42%	16	9	2
Not Assigned	0	0.00%	0	0	0
<b>Total Votes Cast</b>	<b>27</b>	<b>7.42%</b>	<b>16</b>	<b>9</b>	<b>2</b>
Overvotes	0	0.00%	0	0	0
Undervotes	337	92.58%	202	133	2
Contest Totals	364	100.00%	218	142	4
Precincts Reporting	1 of 1				

UNOFFICIAL

4 Ballots

Summary Results Report  
MUNICIPAL GENERAL ELECTION

OFFICIAL RESULTS

November 2, 2021

Lehigh County, Pennsylvania

**INSPECTOR OF ELECTION Bethlehem 10th Ward**

Vote For 1

	TOTAL	VOTE %	Election Day	Mail Votes	Provisional Votes
Write-In: Scattered	9	2.76%	7	2	0
Write-In: Jaymee Griffin	2	0.61%	0	2	0
Write-In: George Wacker	1	0.31%	1	0	0
Write-In: Stephen Terrac	1	0.31%	1	0	0
Write-In: Carl Gable	1	0.31%	1	0	0
Write-In: John Paul	1	0.31%	1	0	0
Write-In: Sherman Urban	1	0.31%	1	0	0
Write-In: Heather Yeder	1	0.31%	1	0	0
Write-In: Laura L Ruthkopf	1	0.31%	1	0	0
Write-In: Josh Labanba	1	0.31%	1	0	0
Write-In: Milagros Canares	1	0.31%	0	1	0
Write-In: Marian E DeLong	1	0.31%	0	1	0
Write-In: Tony Rivera	1	0.31%	0	1	0
Write-In Totals	22	6.75%	15	7	0
Not Assigned	0	0.00%	0	0	0
<b>Total Votes Cast</b>	<b>22</b>	<b>6.75%</b>	<b>15</b>	<b>7</b>	<b>0</b>
Overvotes	0	0.00%	0	0	0
Undervotes	304	93.25%	195	106	3
Contest Totals	326	100.00%	210	113	3
Precincts Reporting	1 of 1				

UNOFFICIAL

2 Ballots

Summary Results Report  
MUNICIPAL GENERAL ELECTION

OFFICIAL RESULTS

November 2, 2021

Lehigh County, Pennsylvania

**INSPECTOR OF ELECTION Bethlehem 11th Ward**

Vote For 1

	TOTAL	VOTE %	Election Day	Mail Votes	Provisional Votes
Write-In: Scattered	4	1.93%	4	0	0
Write-In: John Locke	1	0.48%	0	1	0
Write-In: Tammie Rinker	1	0.48%	1	0	0
Write-In: Rayah Levi	1	0.48%	1	0	0
Write-In: Eric Garger	1	0.48%	1	0	0
Write-In: Bryan Bokan	1	0.48%	0	1	0
Write-In: Nicholas Maurer	1	0.48%	0	1	0
Write-In Totals	10	4.83%	7	3	0
Not Assigned	0	0.00%	0	0	0
<b>Total Votes Cast</b>	<b>10</b>	<b>4.83%</b>	<b>7</b>	<b>3</b>	<b>0</b>
Overvotes	0	0.00%	0	0	0
Undervotes	197	95.17%	161	34	2
Contest Totals	207	100.00%	168	37	2
Precincts Reporting	1 of 1				

UNOFFICIAL

2 Ballots

Summary Results Report  
MUNICIPAL GENERAL ELECTION

OFFICIAL RESULTS

November 2, 2021

Lehigh County, Pennsylvania

**INSPECTOR OF ELECTION Bethlehem 12th Ward 1st District**

Vote For 1

	TOTAL	VOTE %	Election Day	Mail Votes	Provisional Votes
Write-In: Scattered	3	1.20%	2	1	0
Write-In: Jerry Goldberg	1	0.40%	1	0	0
Write-In: Brian Colon	1	0.40%	1	0	0
Write-In: Jamie Deck	1	0.40%	1	0	0
Write-In: John Scannell	1	0.40%	1	0	0
Write-In: Kenneth Nichol	1	0.40%	1	0	0
Write-In: Christine White	1	0.40%	1	0	0
Write-In: Noah Reichard	1	0.40%	1	0	0
Write-In: James Baldree	1	0.40%	1	0	0
Write-In: James Seier	1	0.40%	1	0	0
Write-In: Edwin Kay	1	0.40%	1	0	0
Write-In: Miles Kwiatek	1	0.40%	1	0	0
Write-In: Michael Macmillan	1	0.40%	0	1	0
Write-In Totals	15	6.00%	13	2	0
Not Assigned	0	0.00%	0	0	0
<b>Total Votes Cast</b>	<b>15</b>	<b>6.00%</b>	<b>13</b>	<b>2</b>	<b>0</b>
Overvotes	0	0.00%	0	0	0
Undervotes	235	94.00%	174	57	4
Contest Totals	250	100.00%	187	59	4
Precincts Reporting	1 of 1				

UNOFFICIAL

1 Ballot

Summary Results Report  
MUNICIPAL GENERAL ELECTION

OFFICIAL RESULTS

November 2, 2021

Lehigh County, Pennsylvania

INSPECTOR OF ELECTION Bethlehem 12th Ward 2nd District

Vote For 1

	TOTAL	VOTE %	Election Day	Mail Votes	Provisional Votes
Write-In: Scattered	3	0.88%	1	2	0
Write-In: Benjamin A Ricci <b>Majority Insp</b>	2	0.58%	0	2	0
Write-In: Jame P Jordan	1	0.29%	0	1	0
Write-In: Silagh White	1	0.29%	1	0	0
Write-In: Thomas P Beary Jr	1	0.29%	1	0	0
Write-In: Demetri Platov	1	0.29%	1	0	0
Write-In: Jeffery Hamilton	1	0.29%	1	0	0
Write-In: Amanda Tolino	1	0.29%	1	0	0
Write-In: Maximus Bellamy	1	0.29%	1	0	0
Write-In: Darin Orlandt	1	0.29%	1	0	0
Write-In: Nicholas Falsone	1	0.29%	1	0	0
Write-In: Michael Brunnabend	1	0.29%	1	0	0
Write-In: Michael S Panebianco	1	0.29%	1	0	0
Write-In: Scott Valentine	1	0.29%	1	0	0
Write-In: Eric Stoveken	1	0.29%	1	0	0
Write-In: Nourhan Shanif	1	0.29%	1	0	0
Write-In: Jim Anderson	1	0.29%	1	0	0
Write-In: John J Ross <b>Minority Insp</b>	1	0.29%	1	0	0
<b>Write-In Totals</b>	<b>21</b>	<b>6.14%</b>	<b>16</b>	<b>5</b>	<b>0</b>
Not Assigned	0	0.00%	0	0	0
<b>Total Votes Cast</b>	<b>21</b>	<b>6.14%</b>	<b>16</b>	<b>5</b>	<b>0</b>
Overvotes	0	0.00%	0	0	0
Undervotes	321	93.86%	227	91	3
<b>Contest Totals</b>	<b>342</b>	<b>100.00%</b>	<b>243</b>	<b>96</b>	<b>3</b>
Precincts Reporting	1 of 1				

0 Ballots

Summary Results Report  
MUNICIPAL GENERAL ELECTION

OFFICIAL RESULTS

November 2, 2021

Lehigh County, Pennsylvania

**INSPECTOR OF ELECTION Bethlehem 13th Ward 1st District**

Vote For 1

	TOTAL	VOTE %	Election Day	Mail Votes	Provisional Votes	UNOFFICIAL
Write-In: Scattered	22	5.24%	13	9	0	Minority Inspector
Write-In: Cheryl A Haughey <b>Majority Insp</b>	6	1.43%	3	3	0	
Write-In: Dana Grubb	2	0.48%	0	2	0	1 Ballot
Write-In: Casey Koncoroni	0	0.00%	0	0	0	
Write-In Totals	30	7.14%	16	14	0	
Not Assigned	0	0.00%	0	0	0	
<b>Total Votes Cast</b>	<b>30</b>	<b>7.14%</b>	<b>16</b>	<b>14</b>	<b>0</b>	
Overvotes	0	0.00%	0	0	0	
Undervotes	390	92.86%	275	113	2	
Contest Totals	420	100.00%	291	127	2	
Precincts Reporting	1 of 1					

**INSPECTOR OF ELECTION Bethlehem 13th Ward 2nd District**

Vote For 1

	TOTAL	VOTE %	Election Day	Mail Votes	Provisional Votes	UNOFFICIAL
Write-In: Scattered	20	5.56%	15	4	1	1 Ballot
Write-In: Jamie Deck	2	0.56%	2	0	0	
Write-In: John Fretz Jr	2	0.56%	2	0	0	
Write-In Totals	24	6.67%	19	4	1	
Not Assigned	0	0.00%	0	0	0	
<b>Total Votes Cast</b>	<b>24</b>	<b>6.67%</b>	<b>19</b>	<b>4</b>	<b>1</b>	
Overvotes	0	0.00%	0	0	0	
Undervotes	336	93.33%	243	88	5	
Contest Totals	360	100.00%	262	92	6	
Precincts Reporting	1 of 1					

Summary Results Report  
MUNICIPAL GENERAL ELECTION

OFFICIAL RESULTS

November 2, 2021

Lehigh County, Pennsylvania

**INSPECTOR OF ELECTION Bethlehem 13th Ward 3rd District**

Vote For 1

	TOTAL	VOTE %	Election Day	Mail Votes	Provisional Votes
Write-In: Scattered	16	4.35%	10	6	0
Write-In: Jeffery Stangl <b>Majority Insp</b>	5	1.36%	2	3	0
Write-In: Sean Tallarico	2	0.54%	2	0	0
Write-In Totals	23	6.25%	14	9	0
Not Assigned	0	0.00%	0	0	0
<b>Total Votes Cast</b>	<b>23</b>	<b>6.25%</b>	<b>14</b>	<b>9</b>	<b>0</b>
Overvotes	0	0.00%	0	0	0
Undervotes	345	93.75%	214	131	0
Contest Totals	368	100.00%	228	140	0
Precincts Reporting	1 of 1				

UNOFFICIAL

Minority  
Inspector

1 Ballot

**INSPECTOR OF ELECTION Bethlehem 13th Ward 4th District**

Vote For 1

	TOTAL	VOTE %	Election Day	Mail Votes	Provisional Votes
Write-In: Scattered	26	4.97%	19	7	0
Write-In: Michele Rayah Levy	2	0.38%	2	0	0
Write-In Totals	28	5.35%	21	7	0
Not Assigned	0	0.00%	0	0	0
<b>Total Votes Cast</b>	<b>28</b>	<b>5.35%</b>	<b>21</b>	<b>7</b>	<b>0</b>
Overvotes	0	0.00%	0	0	0
Undervotes	495	94.65%	349	143	3
Contest Totals	523	100.00%	370	150	3
Precincts Reporting	1 of 1				

UNOFFICIAL

4 Ballots

Summary Results Report  
MUNICIPAL GENERAL ELECTION

OFFICIAL RESULTS

November 2, 2021

Lehigh County, Pennsylvania

INSPECTOR OF ELECTION Bethlehem 13th Ward 5th District

Vote For 1

	TOTAL	VOTE %	Election Day	Mail Votes	Provisional Votes
Write-In: Scattered	7	1.89%	5	2	0
Write-In: Mark Moss <b>Majority Insp</b>	3	0.81%	1	2	0
Write-In: Kerry Hickak	1	0.27%	1	0	0
Write-In: Barbara Backenstz	1	0.27%	1	0	0
Write-In: John Elias	1	0.27%	1	0	0
Write-In: GErald Korb	1	0.27%	1	0	0
Write-In: Stacy Marie Wallace	1	0.27%	1	0	0
Write-In: Walter D Tindell <b>Minority Insp</b>	1	0.27%	1	0	0
Write-In: John T Brzyski	1	0.27%	1	0	0
Write-In: Michael Corr	1	0.27%	1	0	0
Write-In: Jarred M Morganstern	1	0.27%	1	0	0
Write-In: Jeffery Goldberg	1	0.27%	1	0	0
Write-In: Peter Bogunvich	1	0.27%	1	0	0
Write-In: Rex Weaver	1	0.27%	1	0	0
Write-In: Patricia Fielding	1	0.27%	0	1	0
Write-In: Ryan Stark	1	0.27%	0	1	0
Write-In Totals	24	6.47%	18	6	0
Not Assigned	0	0.00%	0	0	0
<b>Total Votes Cast</b>	<b>24</b>	<b>6.47%</b>	<b>18</b>	<b>6</b>	<b>0</b>
Overvotes	0	0.00%	0	0	0
Undervotes	347	93.53%	235	108	4
Contest Totals	371	100.00%	253	114	4
Precincts Reporting	1 of 1				

0 Ballots

Summary Results Report  
MUNICIPAL GENERAL ELECTION

OFFICIAL RESULTS

November 2, 2021

Lehigh County, Pennsylvania

INSPECTOR OF ELECTION Bethlehem 13th Ward 6th District

Vote For 1

	TOTAL	VOTE %	Election Day	Mail Votes	Provisional Votes
Write-In: Scattered	12	4.08%	10	2	0
Write-In: George Yasso <b>Majority Insp</b>	2	0.68%	0	2	0
Write-In: John Raugh	1	0.34%	1	0	0
Write-In: Jennifer Doncsecz <b>Minority Insp</b>	1	0.34%	1	0	0
Write-In: Dennis Smith	1	0.34%	1	0	0
Write-In: Lawrence Berkmag	1	0.34%	1	0	0
Write-In: Stewart Cole	1	0.34%	0	1	0
Write-In: Steve Lynch	1	0.34%	1	0	0
Write-In: Barry Eyck	1	0.34%	1	0	0
Write-In Totals	21	7.14%	16	5	0
Not Assigned	0	0.00%	0	0	0
<b>Total Votes Cast</b>	<b>21</b>	<b>7.14%</b>	<b>16</b>	<b>5</b>	<b>0</b>
Overvotes	0	0.00%	0	0	0
Undervotes	273	92.86%	191	81	1
Contest Totals	294	100.00%	207	86	1
Precincts Reporting	1 of 1				

0 Ballots

Summary Results Report  
MUNICIPAL GENERAL ELECTION

OFFICIAL RESULTS

November 2, 2021

Lehigh County, Pennsylvania

**INSPECTOR OF ELECTION Bethlehem 13th Ward 7th District**

Vote For 1

	TOTAL	VOTE %	Election Day	Mail Votes	Provisional Votes
Write-In: Scattered	8	2.77%	2	5	1
Write-In: Devin Brunges	2	0.69%	2	0	0
Write-In: Rachel Leoa	1	0.35%	0	1	0
Write-In: Debra Mitchell	1	0.35%	1	0	0
Write-In: Laura L Rochkopt	1	0.35%	1	0	0
Write-In: Carolyn Burtz	1	0.35%	1	0	0
Write-In: Rachel Brown	1	0.35%	1	0	0
Write-In: Brian Robert	1	0.35%	1	0	0
Write-In: Jesse Randell	1	0.35%	1	0	0
Write-In: James Finnen	1	0.35%	0	0	1
Write-In Totals	18	6.23%	10	6	2
Not Assigned	0	0.00%	0	0	0
<b>Total Votes Cast</b>	<b>18</b>	<b>6.23%</b>	<b>10</b>	<b>6</b>	<b>2</b>
Overvotes	0	0.00%	0	0	0
Undervotes	271	93.77%	174	95	2
Contest Totals	289	100.00%	184	101	4
Precincts Reporting	1 of 1				

UNOFFICIAL

3 Ballots

Summary Results Report  
MUNICIPAL GENERAL ELECTION

OFFICIAL RESULTS

November 2, 2021

Lehigh County, Pennsylvania

**INSPECTOR OF ELECTION Bethlehem 13th Ward 8th District**

Vote For 1

	TOTAL	VOTE %	Election Day	Mail Votes	Provisional Votes
Write-In: Scattered	28	8.43%	15	13	0
Write-In: Sean Reifsnnyder	2	0.60%	2	0	0
Write-In: Doris Glausmann	2	0.60%	0	2	0
Write-In Totals	32	9.64%	17	15	0
Not Assigned	0	0.00%	0	0	0
<b>Total Votes Cast</b>	<b>32</b>	<b>9.64%</b>	<b>17</b>	<b>15</b>	<b>0</b>
Overvotes	0	0.00%	0	0	0
Undervotes	300	90.36%	179	120	1
Contest Totals	332	100.00%	196	135	1
Precincts Reporting	1 of 1				

UNOFFICIAL

2 Ballots

**INSPECTOR OF ELECTION Alburdis**

Vote For 1

	TOTAL	VOTE %	Election Day	Mail Votes	Provisional Votes
Write-In: Scattered	30	6.22%	25	4	1
Write-In: Natalie Nestor	2	0.41%	2	0	0
Write-In: Vicky Salerno <b>Majority Insp</b>	2	0.41%	2	0	0
Write-In: Theodore Miller	2	0.41%	0	2	0
Write-In: Jessica Clontz <b>Minority Insp</b>	2	0.41%	2	0	0
Write-In: Kathleen Palmer	2	0.41%	2	0	0
Write-In Totals	40	8.30%	33	6	1
Not Assigned	0	0.00%	0	0	0
<b>Total Votes Cast</b>	<b>40</b>	<b>8.30%</b>	<b>33</b>	<b>6</b>	<b>1</b>
Overvotes	0	0.00%	0	0	0
Undervotes	442	91.70%	356	79	7
Contest Totals	482	100.00%	389	85	8
Precincts Reporting	1 of 1				

0 Ballots

Summary Results Report  
MUNICIPAL GENERAL ELECTION

OFFICIAL RESULTS

November 2, 2021

Lehigh County, Pennsylvania

**INSPECTOR OF ELECTION Catasauqua 1st District**

Vote For 1

	TOTAL	VOTE %	Election Day	Mail Votes	Provisional Votes
Write-In: Scattered	21	5.66%	17	4	0
Write-In: Katelyn Fallon	2	0.54%	2	0	0
Write-In: Tim Flynn	2	0.54%	2	0	0
Write-In Totals	25	6.74%	21	4	0
Not Assigned	0	0.00%	0	0	0
<b>Total Votes Cast</b>	<b>25</b>	<b>6.74%</b>	<b>21</b>	<b>4</b>	<b>0</b>
Overvotes	0	0.00%	0	0	0
Undervotes	346	93.26%	264	82	0
Contest Totals	371	100.00%	285	86	0
Precincts Reporting	1 of 1				

UNOFFICIAL

1 Ballot

**INSPECTOR OF ELECTION Catasauqua 2nd District**

Vote For 1

	TOTAL	VOTE %	Election Day	Mail Votes	Provisional Votes
Write-In: Scattered	22	6.13%	22	0	0
Write-In: Richard Silvoy	2	0.56%	1	1	0
Write-In: Matt Deist	2	0.56%	2	0	0
Write-In Totals	26	7.24%	25	1	0
Not Assigned	0	0.00%	0	0	0
<b>Total Votes Cast</b>	<b>26</b>	<b>7.24%</b>	<b>25</b>	<b>1</b>	<b>0</b>
Overvotes	0	0.00%	0	0	0
Undervotes	333	92.76%	271	62	0
Contest Totals	359	100.00%	296	63	0
Precincts Reporting	1 of 1				

UNOFFICIAL

5 Ballots

Summary Results Report  
MUNICIPAL GENERAL ELECTION

OFFICIAL RESULTS

November 2, 2021

Lehigh County, Pennsylvania

**INSPECTOR OF ELECTION Catasauqua 3rd District**

Vote For 1

	TOTAL	VOTE %	Election Day	Mail Votes	Provisional Votes
REP Diane Laubach	216	51.06%	180	34	2
DEM Marian E DeLong	185	43.74%	97	87	1
Write-In: Scattered	0	0.00%	0	0	0
Write-In Totals	0	0.00%	0	0	0
Not Assigned	0	0.00%	0	0	0
<b>Total Votes Cast</b>	<b>401</b>	<b>94.80%</b>	<b>277</b>	<b>121</b>	<b>3</b>
Overvotes	1	0.24%	1	0	0
Undervotes	21	4.96%	17	4	0
Contest Totals	423	100.00%	295	125	3
Precincts Reporting	1 of 1				

**INSPECTOR OF ELECTION Coopersburg**

Vote For 1

	TOTAL	VOTE %	Election Day	Mail Votes	Provisional Votes
Write-In: Scattered	34	5.00%	27	7	0
Write-In: Helen Yeager	2	0.29%	0	2	0
Write-In: Paul McAndrew	2	0.29%	0	2	0
Write-In: Rachel Como	2	0.29%	0	2	0
Write-In: Morgan Danko	2	0.29%	2	0	0
Write-In Totals	42	6.18%	29	13	0
Not Assigned	0	0.00%	0	0	0
<b>Total Votes Cast</b>	<b>42</b>	<b>6.18%</b>	<b>29</b>	<b>13</b>	<b>0</b>
Overvotes	0	0.00%	0	0	0
Undervotes	638	93.82%	497	140	1
Contest Totals	680	100.00%	526	153	1
Precincts Reporting	1 of 1				

UNOFFICIAL

3 Ballots

Summary Results Report  
MUNICIPAL GENERAL ELECTION

OFFICIAL RESULTS

November 2, 2021

Lehigh County, Pennsylvania

INSPECTOR OF ELECTION Coplay 1st District

Vote For 1

	TOTAL	VOTE %	Election Day	Mail Votes	Provisional Votes
DEM Susan Butchinski	212	69.06%	149	62	1
Write-In: Scattered	2	0.65%	1	1	0
Write-In: Megan Markulics	1	0.33%	1	0	0
Write-In: Charlene M Piskyla	1	0.33%	1	0	0
Write-In: David Wilson <b>Minority Insp</b>	1	0.33%	1	0	0
Write-In Totals	5	1.63%	4	1	0
Not Assigned	0	0.00%	0	0	0
<b>Total Votes Cast</b>	<b>217</b>	<b>70.68%</b>	<b>153</b>	<b>63</b>	<b>1</b>
Overvotes	0	0.00%	0	0	0
Undervotes	90	29.32%	80	9	1
Contest Totals	307	100.00%	233	72	2
Precincts Reporting	1 of 1				

0 Ballots

INSPECTOR OF ELECTION Coplay 2nd District

Vote For 1

	TOTAL	VOTE %	Election Day	Mail Votes	Provisional Votes
DEM Bill Leiner Jr	196	50.39%	133	62	1
REP Joan Witko	163	41.90%	144	19	0
Write-In: Scattered	8	2.06%	8	0	0
Write-In Totals	8	2.06%	8	0	0
Not Assigned	0	0.00%	0	0	0
<b>Total Votes Cast</b>	<b>367</b>	<b>94.34%</b>	<b>285</b>	<b>81</b>	<b>1</b>
Overvotes	0	0.00%	0	0	0
Undervotes	22	5.66%	18	4	0
Contest Totals	389	100.00%	303	85	1
Precincts Reporting	1 of 1				

Summary Results Report  
MUNICIPAL GENERAL ELECTION

OFFICIAL RESULTS

November 2, 2021

Lehigh County, Pennsylvania

**INSPECTOR OF ELECTION Emmaus 1st District**

Vote For 1

	TOTAL	VOTE %	Election Day	Mail Votes	Provisional Votes
Write-In: Scattered	20	4.91%	17	3	0
Write-In: Alexandra Racine	3	0.74%	3	0	0
Write-In: Brandon Nebhut	2	0.49%	2	0	0
Write-In: Larry Rutman	2	0.49%	2	0	0
Write-In Totals	27	6.63%	24	3	0
Not Assigned	0	0.00%	0	0	0
<b>Total Votes Cast</b>	<b>27</b>	<b>6.63%</b>	<b>24</b>	<b>3</b>	<b>0</b>
Overvotes	0	0.00%	0	0	0
Undervotes	380	93.37%	286	86	8
Contest Totals	407	100.00%	310	89	8
Precincts Reporting	1 of 1				

UNOFFICIAL

1 Ballot

**INSPECTOR OF ELECTION Emmaus 2nd District**

Vote For 1

	TOTAL	VOTE %	Election Day	Mail Votes	Provisional Votes
DEM Michele Eyer	235	54.02%	140	88	7
REP Leslie L DeLong	184	42.30%	165	18	1
Write-In: Scattered	1	0.23%	1	0	0
Write-In Totals	1	0.23%	1	0	0
Not Assigned	0	0.00%	0	0	0
<b>Total Votes Cast</b>	<b>420</b>	<b>96.55%</b>	<b>306</b>	<b>106</b>	<b>8</b>
Overvotes	0	0.00%	0	0	0
Undervotes	15	3.45%	10	5	0
Contest Totals	435	100.00%	316	111	8
Precincts Reporting	1 of 1				

Summary Results Report  
MUNICIPAL GENERAL ELECTION

OFFICIAL RESULTS

November 2, 2021

Lehigh County, Pennsylvania

INSPECTOR OF ELECTION Emmaus 3rd District

Vote For 1

	TOTAL	VOTE %	Election Day	Mail Votes	Provisional Votes
REP Pam Schiaffo	340	68.41%	264	75	1
Write-In: Scattered	5	1.01%	4	1	0
Write-In: Josh Albright <b>Minority Insp</b>	1	0.20%	1	0	0
Write-In: Mario Holtzhafer	1	0.20%	0	1	0
Write-In: Matthew S Lamb	1	0.20%	0	1	0
Write-In: Keith Hasemen	1	0.20%	1	0	0
Write-In: Bernadette Jerry	1	0.20%	1	0	0
Write-In: Brenda Fernandez	1	0.20%	1	0	0
Write-In: Jeremy Adamson	1	0.20%	0	1	0
Write-In: Jeremy Reiteron	1	0.20%	0	0	1
Write-In: Shelly Steiner	1	0.20%	1	0	0
Write-In: Michael Creighton	1	0.20%	1	0	0
Write-In Totals	15	3.02%	10	4	1
Not Assigned	0	0.00%	0	0	0
<b>Total Votes Cast</b>	<b>355</b>	<b>71.43%</b>	<b>274</b>	<b>79</b>	<b>2</b>
Overvotes	1	0.20%	1	0	0
Undervotes	141	28.37%	76	65	0
Contest Totals	497	100.00%	351	144	2
Precincts Reporting	1 of 1				

0 Ballots

Summary Results Report  
MUNICIPAL GENERAL ELECTION

OFFICIAL RESULTS

November 2, 2021

Lehigh County, Pennsylvania

INSPECTOR OF ELECTION Emmaus 4th District

Vote For 1

	TOTAL	VOTE %	Election Day	Mail Votes	Provisional Votes
DEM Joanne C Andrews	276	64.19%	171	104	1
Write-In: Scattered	3	0.70%	3	0	0
Write-In: Dennis R Kennedy Jr	1	0.23%	1	0	0
Write-In: Adam Aehino	1	0.23%	1	0	0
Write-In: Otto Slozer <b>Minority Insp</b>	1	0.23%	0	1	0
Write-In: Brittany Anger	1	0.23%	1	0	0
Write-In: Dave Brady	1	0.23%	1	0	0
Write-In Totals	8	1.86%	7	1	0
Not Assigned	0	0.00%	0	0	0
<b>Total Votes Cast</b>	<b>284</b>	<b>66.05%</b>	<b>178</b>	<b>105</b>	<b>1</b>
Overvotes	0	0.00%	0	0	0
Undervotes	146	33.95%	132	14	0
Contest Totals	430	100.00%	310	119	1
Precincts Reporting	1 of 1				

0 Ballots

INSPECTOR OF ELECTION Emmaus 5th District

Vote For 1

	TOTAL	VOTE %	Election Day	Mail Votes	Provisional Votes
REP Alexandra Racines	240	69.97%	208	31	1
Write-In: Scattered	3	0.87%	3	0	0
Write-In: J P Raynok	1	0.29%	1	0	0
Write-In: John Berry	1	0.29%	0	1	0
Write-In Totals	5	1.46%	4	1	0
Not Assigned	0	0.00%	0	0	0
<b>Total Votes Cast</b>	<b>245</b>	<b>71.43%</b>	<b>212</b>	<b>32</b>	<b>1</b>
Overvotes	0	0.00%	0	0	0
Undervotes	98	28.57%	58	37	3
Contest Totals	343	100.00%	270	69	4
Precincts Reporting	1 of 1				

UNOFFICIAL

1 Ballot

Minority  
Inspector

Summary Results Report  
MUNICIPAL GENERAL ELECTION

OFFICIAL RESULTS

November 2, 2021

Lehigh County, Pennsylvania

INSPECTOR OF ELECTION Emmaus 6th District

Vote For 1

	TOTAL	VOTE %	Election Day	Mail Votes	Provisional Votes
Write-In: Scattered	6	0.93%	5	0	1
Write-In: Michele Eyer <b>Majority Insp</b>	2	0.31%	1	1	0
Write-In: Andrew Dragon	1	0.15%	1	0	0
Write-In: Lori Ann Suzadail	1	0.15%	1	0	0
Write-In: Russell Ford	1	0.15%	1	0	0
Write-In: Deborah Beaky	1	0.15%	1	0	0
Write-In: Doris Trumbauer	1	0.15%	1	0	0
Write-In: CHRIS Gigler	1	0.15%	1	0	0
Write-In: Eric Mushock	1	0.15%	1	0	0
Write-In: Mary Ellen Jackson <b>Minority</b>	1	0.15%	1	0	0
Write-In: Scott Mahler	1	0.15%	1	0	0
Write-In: Julia Priori	1	0.15%	1	0	0
Write-In: Andres Weller	1	0.15%	1	0	0
Write-In: Andrew Gigler	1	0.15%	1	0	0
Write-In: Tim Anger	1	0.15%	1	0	0
Write-In: Elizabeth Ziegenfus	1	0.15%	1	0	0
Write-In: Joanne C Andrews	1	0.15%	0	1	0
Write-In Totals	23	3.55%	20	2	1
Not Assigned	0	0.00%	0	0	0
<b>Total Votes Cast</b>	<b>23</b>	<b>3.55%</b>	<b>20</b>	<b>2</b>	<b>1</b>
Overvotes	0	0.00%	0	0	0
Undervotes	625	96.45%	425	198	2
Contest Totals	648	100.00%	445	200	3
Precincts Reporting	1 of 1				

0 Ballots

Summary Results Report  
MUNICIPAL GENERAL ELECTION

OFFICIAL RESULTS

November 2, 2021

Lehigh County, Pennsylvania

**INSPECTOR OF ELECTION Fountain Hill 1st District**

Vote For 1

	TOTAL	VOTE %	Election Day	Mail Votes	Provisional Votes
DEM Roberto J de Jesus	207	76.38%	113	92	2
Write-In: Jessica Madzik	4	1.48%	4	0	0
Write-In: Scattered	4	1.48%	4	0	0
Write-In Totals	8	2.95%	8	0	0
Not Assigned	0	0.00%	0	0	0
<b>Total Votes Cast</b>	<b>215</b>	<b>79.34%</b>	<b>121</b>	<b>92</b>	<b>2</b>
Overvotes	0	0.00%	0	0	0
Undervotes	56	20.66%	50	6	0
Contest Totals	271	100.00%	171	98	2
Precincts Reporting	1 of 1				

1 Ballot

**INSPECTOR OF ELECTION Fountain Hill 2nd District**

Vote For 1

	TOTAL	VOTE %	Election Day	Mail Votes	Provisional Votes
DEM Bonnie Parascandolo	163	67.92%	107	55	1
<b>Total Votes Cast</b>	<b>163</b>	<b>67.92%</b>	<b>107</b>	<b>55</b>	<b>1</b>
Overvotes	0	0.00%	0	0	0
Undervotes	77	32.08%	69	8	0
Contest Totals	240	100.00%	176	63	1
Precincts Reporting	1 of 1				

0 Ballots

Summary Results Report  
MUNICIPAL GENERAL ELECTION

OFFICIAL RESULTS

November 2, 2021

Lehigh County, Pennsylvania

**INSPECTOR OF ELECTION Fountain Hill 3rd District**

Vote For 1

	TOTAL	VOTE %	Election Day	Mail Votes	Provisional Votes
Write-In: Scattered	16	6.02%	8	7	1
Write-In: Roberto J DeJesus <b>Majority Insp</b>	4	1.50%	0	4	0
Write-In: John Praise	2	0.75%	0	2	0
Write-In: Bonnie Parascandola	2	0.75%	0	2	0
Write-In Totals	24	9.02%	8	15	1
Not Assigned	0	0.00%	0	0	0
<b>Total Votes Cast</b>	<b>24</b>	<b>9.02%</b>	<b>8</b>	<b>15</b>	<b>1</b>
Overvotes	0	0.00%	0	0	0
Undervotes	242	90.98%	158	81	3
Contest Totals	266	100.00%	166	96	4
Precincts Reporting	1 of 1				

UNOFFICIAL

1 Ballot

Minority  
Inspector

**INSPECTOR OF ELECTION Macungie**

Vote For 1

	TOTAL	VOTE %	Election Day	Mail Votes	Provisional Votes
Write-In: Scattered	43	5.57%	29	14	0
Write-In: Mary Simmons	2	0.26%	0	2	0
Write-In: John Leeser	2	0.26%	0	2	0
Write-In: Forrest Zmoda	2	0.26%	0	2	0
Write-In: Michael Marshall	2	0.26%	0	2	0
Write-In: Heather Printz	0	0.00%	0	0	0
Write-In Totals	51	6.61%	29	22	0
Not Assigned	0	0.00%	0	0	0
<b>Total Votes Cast</b>	<b>51</b>	<b>6.61%</b>	<b>29</b>	<b>22</b>	<b>0</b>
Overvotes	0	0.00%	0	0	0
Undervotes	721	93.39%	513	201	7
Contest Totals	772	100.00%	542	223	7
Precincts Reporting	1 of 1				

UNOFFICIAL

4 Ballots

Summary Results Report  
MUNICIPAL GENERAL ELECTION

OFFICIAL RESULTS

November 2, 2021

Lehigh County, Pennsylvania

INSPECTOR OF ELECTION Slatington 1st District

Vote For 1

	TOTAL	VOTE %	Election Day	Mail Votes	Provisional Votes
Write-In: Scattered	5	2.82%	5	0	0
Write-In: Warren Rubio <b>Majority Insp</b>	2	1.13%	2	0	0
Write-In: Eric King	1	0.56%	1	0	0
Write-In: Natlie Snyder	1	0.56%	1	0	0
Write-In: Nancy Papay	1	0.56%	0	1	0
Write-In: Linda Sarver	1	0.56%	0	1	0
Write-In: Robert Churetta	1	0.56%	1	0	0
Write-In: Thomas Paterson <b>Minority Insp</b>	1	0.56%	0	1	0
Write-In: Chad Christman	1	0.56%	1	0	0
Write-In Totals	14	7.91%	11	3	0
Not Assigned	0	0.00%	0	0	0
<b>Total Votes Cast</b>	<b>14</b>	<b>7.91%</b>	<b>11</b>	<b>3</b>	<b>0</b>
Overvotes	0	0.00%	0	0	0
Undervotes	163	92.09%	126	35	2
Contest Totals	177	100.00%	137	38	2
Precincts Reporting	1 of 1				

0 Ballots

Summary Results Report  
MUNICIPAL GENERAL ELECTION

OFFICIAL RESULTS

November 2, 2021

Lehigh County, Pennsylvania

**INSPECTOR OF ELECTION Slatington 2nd District**

Vote For 1

	TOTAL	VOTE %	Election Day	Mail Votes	Provisional Votes	UNOFFICIAL
Write-In: Scattered	6	3.47%	6	0	0	2 Ballot
Write-In: Louise Bechtel <b>Majority Insp</b>	4	2.31%	1	3	0	
Write-In: Ted Zukowski	1	0.58%	1	0	0	Minority Inspector
Write-In: Natalie Snyder	1	0.58%	1	0	0	
Write-In: Robert Krebs	1	0.58%	1	0	0	
Write-In Totals	13	7.51%	10	3	0	
Not Assigned	0	0.00%	0	0	0	
<b>Total Votes Cast</b>	<b>13</b>	<b>7.51%</b>	<b>10</b>	<b>3</b>	<b>0</b>	
Overvotes	0	0.00%	0	0	0	
Undervotes	160	92.49%	137	23	0	
Contest Totals	173	100.00%	147	26	0	
Precincts Reporting	1 of 1					

**INSPECTOR OF ELECTION Slatington 3rd District**

Vote For 1

	TOTAL	VOTE %	Election Day	Mail Votes	Provisional Votes	UNOFFICIAL
Write-In: David Mulchany <b>Majority Insp</b>	5	1.47%	3	2	0	3 Ballots
Write-In: Scattered	4	1.17%	3	1	0	
Write-In: Tanya Simms	1	0.29%	1	0	0	Minority Inspector
Write-In: Jeffrey Hausman	1	0.29%	1	0	0	
Write-In: Brandalyn Smith	1	0.29%	1	0	0	
Write-In: Michael Kissling	1	0.29%	1	0	0	
Write-In Totals	13	3.81%	10	3	0	
Not Assigned	0	0.00%	0	0	0	
<b>Total Votes Cast</b>	<b>13</b>	<b>3.81%</b>	<b>10</b>	<b>3</b>	<b>0</b>	
Overvotes	0	0.00%	0	0	0	
Undervotes	328	96.19%	257	64	7	
Contest Totals	341	100.00%	267	67	7	
Precincts Reporting	1 of 1					

Summary Results Report  
MUNICIPAL GENERAL ELECTION

OFFICIAL RESULTS

November 2, 2021

Lehigh County, Pennsylvania

**INSPECTOR OF ELECTION Hanover**

Vote For 1

	TOTAL	VOTE %	Election Day	Mail Votes	Provisional Votes
DEM Charles Matz Jr	147	68.69%	82	63	2
Write-In: Scattered	3	1.40%	2	1	0
Write-In: Joseph Heimbecker	1	0.47%	1	0	0
Write-In: Margie Mandell	1	0.47%	1	0	0
Write-In: Ray Forte	1	0.47%	1	0	0
Write-In: Elleen M Culver	1	0.47%	1	0	0
Write-In: David Molony	1	0.47%	1	0	0
Write-In Totals	8	3.74%	7	1	0
Not Assigned	0	0.00%	0	0	0
<b>Total Votes Cast</b>	<b>155</b>	<b>72.43%</b>	<b>89</b>	<b>64</b>	<b>2</b>
Overvotes	0	0.00%	0	0	0
Undervotes	59	27.57%	56	2	1
Contest Totals	214	100.00%	145	66	3
Precincts Reporting	1 of 1				

UNOFFICIAL

2 Ballots

Minority Inspector

**INSPECTOR OF ELECTION Heidelberg**

Vote For 1

	TOTAL	VOTE %	Election Day	Mail Votes	Provisional Votes
Write-In: Vikki Stoss	55	6.51%	55	0	0
Write-In: Scattered	32	3.79%	26	6	0
Write-In: Deborah Luksa	25	2.96%	25	0	0
Write-In: Natalie Nestor	6	0.71%	6	0	0
Write-In Totals	118	13.96%	112	6	0
Not Assigned	0	0.00%	0	0	0
<b>Total Votes Cast</b>	<b>118</b>	<b>13.96%</b>	<b>112</b>	<b>6</b>	<b>0</b>
Overvotes	0	0.00%	0	0	0
Undervotes	727	86.04%	582	143	2
Contest Totals	845	100.00%	694	149	2
Precincts Reporting	1 of 1				

0 Ballots

Summary Results Report  
MUNICIPAL GENERAL ELECTION

OFFICIAL RESULTS

November 2, 2021

Lehigh County, Pennsylvania

**INSPECTOR OF ELECTION Lower Macungie 1st District**

Vote For 1

	TOTAL	VOTE %	Election Day	Mail Votes	Provisional Votes
REP Arlene Hurwitz	622	69.57%	467	154	1
Write-In: Scattered	4	0.45%	3	1	0
Write-In: Alexandra Avila	1	0.11%	1	0	0
Write-In: Rebecca Williams	1	0.11%	1	0	0
Write-In: Joe Hunt	1	0.11%	1	0	0
Write-In: Isaiah Rivera	1	0.11%	1	0	0
Write-In: Mary Simmons	1	0.11%	0	1	0
Write-In: Mark Deneen	1	0.11%	0	1	0
Write-In: Kelly Anne Suarez	1	0.11%	0	1	0
Write-In Totals	11	1.23%	7	4	0
Not Assigned	0	0.00%	0	0	0
<b>Total Votes Cast</b>	<b>633</b>	<b>70.81%</b>	<b>474</b>	<b>158</b>	<b>1</b>
Overvotes	0	0.00%	0	0	0
Undervotes	261	29.19%	112	147	2
Contest Totals	894	100.00%	586	305	3
Precincts Reporting	1 of 1				

UNOFFICIAL

1 Ballot

Minority  
Inspector

Summary Results Report  
MUNICIPAL GENERAL ELECTION

OFFICIAL RESULTS

November 2, 2021

Lehigh County, Pennsylvania

**INSPECTOR OF ELECTION Lower Macungie 2nd District**

Vote For 1

	TOTAL	VOTE %	Election Day	Mail Votes	Provisional Votes
Write-In: Eric Heiklen	87	5.07%	73	14	0
Write-In: Scattered	79	4.60%	58	21	0
Write-In: Mary Simmons	6	0.35%	0	6	0
Write-In: Dao Phan	3	0.17%	0	3	0
Write-In Totals	175	10.19%	131	44	0
Not Assigned	0	0.00%	0	0	0
<b>Total Votes Cast</b>	<b>175</b>	<b>10.19%</b>	<b>131</b>	<b>44</b>	<b>0</b>
Overvotes	0	0.00%	0	0	0
Undervotes	1,542	89.81%	1,033	495	14
Contest Totals	1,717	100.00%	1,164	539	14
Precincts Reporting	1 of 1				

UNOFFICIAL

7 Ballots

Minority Inspector

**INSPECTOR OF ELECTION Lower Macungie 3rd District**

Vote For 1

	TOTAL	VOTE %	Election Day	Mail Votes	Provisional Votes
Write-In: Scattered	26	2.96%	23	3	0
Write-In: Arlenen Horwitz	2	0.23%	2	0	0
Write-In: Mary Simmons	2	0.23%	2	0	0
Write-In Totals	30	3.41%	27	3	0
Not Assigned	0	0.00%	0	0	0
<b>Total Votes Cast</b>	<b>30</b>	<b>3.41%</b>	<b>27</b>	<b>3</b>	<b>0</b>
Overvotes	0	0.00%	0	0	0
Undervotes	849	96.59%	578	258	13
Contest Totals	879	100.00%	605	261	13
Precincts Reporting	1 of 1				

0 Ballots

Minority Insp

Majority Insp

Summary Results Report  
MUNICIPAL GENERAL ELECTION

OFFICIAL RESULTS

November 2, 2021

Lehigh County, Pennsylvania

**INSPECTOR OF ELECTION Lower Macungie 4th District**

Vote For 1

	TOTAL	VOTE %	Election Day	Mail Votes	Provisional Votes
REP Joanne R Nosal	530	70.86%	425	103	2
Write-In: Scattered	7	0.94%	4	3	0
Write-In: William J Barthold	1	0.13%	1	0	0
Write-In: Alan Berndt	1	0.13%	1	0	0
Write-In: Ranajit Ghosh	1	0.13%	1	0	0
Write-In: Fred Hutchinson	1	0.13%	1	0	0
Write-In Totals	11	1.47%	8	3	0
Not Assigned	0	0.00%	0	0	0
<b>Total Votes Cast</b>	<b>541</b>	<b>72.33%</b>	<b>433</b>	<b>106</b>	<b>2</b>
Overvotes	2	0.27%	1	1	0
Undervotes	205	27.41%	103	99	3
Contest Totals	748	100.00%	537	206	5
Precincts Reporting	1 of 1				

UNOFFICIAL

2 Ballots

Minority  
Inspector

Summary Results Report  
MUNICIPAL GENERAL ELECTION

OFFICIAL RESULTS

November 2, 2021

Lehigh County, Pennsylvania

**INSPECTOR OF ELECTION Lower Macungie 5th District**

Vote For 1

	TOTAL	VOTE %	Election Day	Mail Votes	Provisional Votes
Write-In: Scattered	11	1.50%	8	3	0
Write-In: Nick Kaucunas	1	0.14%	1	0	0
Write-In: Karen Gay	1	0.14%	1	0	0
Write-In: Peter McIntyre	1	0.14%	1	0	0
Write-In: Marlene Spagna	1	0.14%	1	0	0
Write-In: Brittany Anger	1	0.14%	1	0	0
Write-In: Karen R White	1	0.14%	0	1	0
Write-In: Laurena Olbalkes Jr	1	0.14%	0	1	0
Write-In: Nancy Kelley	1	0.14%	0	1	0
Write-In: Mary SImmons	1	0.14%	0	1	0
Write-In: Kimberly Heinrichs	1	0.14%	0	1	0
Write-In: Roger C Collins	1	0.14%	0	1	0
Write-In: Fran Maiatico	1	0.14%	0	1	0
Write-In: Karin Bevan	1	0.14%	1	0	0
Write-In: Jean Macritchie	1	0.14%	1	0	0
Write-In: Stephen Palmer	1	0.14%	1	0	0
Write-In: George Kammeren	1	0.14%	1	0	0
Write-In: Carol Huber	1	0.14%	1	0	0
Write-In: Frances Buonanno	1	0.14%	1	0	0
Write-In Totals	29	3.96%	19	10	0
Not Assigned	0	0.00%	0	0	0
<b>Total Votes Cast</b>	<b>29</b>	<b>3.96%</b>	<b>19</b>	<b>10</b>	<b>0</b>
Overvotes	0	0.00%	0	0	0
Undervotes	703	96.04%	424	273	6
Contest Totals	732	100.00%	443	283	6
Precincts Reporting	1 of 1				

UNOFFICIAL

3 Ballots

Summary Results Report  
MUNICIPAL GENERAL ELECTION

OFFICIAL RESULTS

November 2, 2021

Lehigh County, Pennsylvania

**INSPECTOR OF ELECTION Lower Macungie 6th District**

Vote For 1

	TOTAL	VOTE %	Election Day	Mail Votes	Provisional Votes
Write-In: Scattered	70	6.96%	57	13	0
Write-In: Mary Simmons <b>Majority Insp</b>	13	1.29%	1	12	0
Write-In: Coy Naugle	5	0.50%	2	2	1
Write-In: Paul Christman	2	0.20%	2	0	0
Write-In: Amanda Yeakel	2	0.20%	0	2	0
Write-In: Benjamin J Storms	2	0.20%	0	2	0
Write-In: Corey Fisher	2	0.20%	2	0	0
Write-In: Joe Barna	2	0.20%	0	2	0
Write-In Totals	98	9.74%	64	33	1
Not Assigned	0	0.00%	0	0	0
<b>Total Votes Cast</b>	<b>98</b>	<b>9.74%</b>	<b>64</b>	<b>33</b>	<b>1</b>
Overvotes	0	0.00%	0	0	0
Undervotes	908	90.26%	633	265	10
Contest Totals	1,006	100.00%	697	298	11
Precincts Reporting	1 of 1				

UNOFFICIAL

3 Ballots

Minority Inspector

**INSPECTOR OF ELECTION Lower Macungie 7th District**

Vote For 1

	TOTAL	VOTE %	Election Day	Mail Votes	Provisional Votes
DEM Mary Simmons	538	71.73%	326	203	9
Write-In: Scattered	7	0.93%	7	0	0
Write-In: Cheri Wolfe	3	0.40%	3	0	0
Write-In Totals	10	1.33%	10	0	0
Not Assigned	0	0.00%	0	0	0
<b>Total Votes Cast</b>	<b>548</b>	<b>73.07%</b>	<b>336</b>	<b>203</b>	<b>9</b>
Overvotes	0	0.00%	0	0	0
Undervotes	202	26.93%	168	32	2
Contest Totals	750	100.00%	504	235	11
Precincts Reporting	1 of 1				

0 Ballots

Summary Results Report  
MUNICIPAL GENERAL ELECTION

OFFICIAL RESULTS

November 2, 2021

Lehigh County, Pennsylvania

**INSPECTOR OF ELECTION Lower Macungie 8th District**

Vote For 1

	TOTAL	VOTE %	Election Day	Mail Votes	Provisional Votes
Write-In: Scattered	21	2.79%	13	8	0
Write-In: Mary Simmons	5	0.66%	0	5	0
Write-In: Gil Clary	2	0.27%	0	2	0
Write-In Totals	28	3.72%	13	15	0
Not Assigned	0	0.00%	0	0	0
<b>Total Votes Cast</b>	<b>28</b>	<b>3.72%</b>	<b>13</b>	<b>15</b>	<b>0</b>
Overvotes	0	0.00%	0	0	0
Undervotes	725	96.28%	478	242	5
Contest Totals	753	100.00%	491	257	5
Precincts Reporting	1 of 1				

0 Ballots

**INSPECTOR OF ELECTION Lower Macungie 9th District**

Vote For 1

	TOTAL	VOTE %	Election Day	Mail Votes	Provisional Votes
Write-In: Scattered	16	3.11%	11	5	0
Write-In: Sandra Kowalski	9	1.75%	6	3	0
Write-In: Mary Simmons	5	0.97%	0	5	0
Write-In Totals	30	5.84%	17	13	0
Not Assigned	0	0.00%	0	0	0
<b>Total Votes Cast</b>	<b>30</b>	<b>5.84%</b>	<b>17</b>	<b>13</b>	<b>0</b>
Overvotes	0	0.00%	0	0	0
Undervotes	484	94.16%	335	145	4
Contest Totals	514	100.00%	352	158	4
Precincts Reporting	1 of 1				

2 Ballots

Summary Results Report  
MUNICIPAL GENERAL ELECTION

OFFICIAL RESULTS

November 2, 2021

Lehigh County, Pennsylvania

**INSPECTOR OF ELECTION Lower Macungie 10th District**

Vote For 1

	TOTAL	VOTE %	Election Day	Mail Votes	Provisional Votes
REP Marjorie Williams	529	61.87%	358	165	6
Write-In: Scattered	6	0.70%	1	5	0
Write-In: Fadia Halma	2	0.23%	0	2	0
Write-In Totals	8	0.94%	1	7	0
Not Assigned	0	0.00%	0	0	0
<b>Total Votes Cast</b>	<b>537</b>	<b>62.81%</b>	<b>359</b>	<b>172</b>	<b>6</b>
Overvotes	0	0.00%	0	0	0
Undervotes	318	37.19%	150	159	9
Contest Totals	855	100.00%	509	331	15
Precincts Reporting	1 of 1				

UNOFFICIAL

4 Ballots

Minority  
Inspector

**INSPECTOR OF ELECTION Lower Milford**

Vote For 1

	TOTAL	VOTE %	Election Day	Mail Votes	Provisional Votes
REP Susan LaBrie	994	76.88%	785	199	10
Write-In: Scattered	27	2.09%	9	17	1
Write-In: M Jason Evans	2	0.15%	0	2	0
Write-In Totals	29	2.24%	9	19	1
Not Assigned	0	0.00%	0	0	0
<b>Total Votes Cast</b>	<b>1,023</b>	<b>79.12%</b>	<b>794</b>	<b>218</b>	<b>11</b>
Overvotes	0	0.00%	0	0	0
Undervotes	270	20.88%	146	120	4
Contest Totals	1,293	100.00%	940	338	15
Precincts Reporting	1 of 1				

UNOFFICIAL

3 Ballots

Minority  
Inspector

Summary Results Report  
MUNICIPAL GENERAL ELECTION

OFFICIAL RESULTS

November 2, 2021

Lehigh County, Pennsylvania

**INSPECTOR OF ELECTION Lowhill**

Vote For 1

	TOTAL	VOTE %	Election Day	Mail Votes	Provisional Votes
Write-In: Cynthia Van Artsdalen	56	7.90%	56	0	0
Write-In: Scattered	27	3.81%	22	5	0
Write-In: Rob Kozlowski	2	0.28%	2	0	0
Write-In: Emanuelle Van Vleet	2	0.28%	1	1	0
Write-In: Natalie Nestor	2	0.28%	2	0	0
Write-In Totals	89	12.55%	83	6	0
Not Assigned	0	0.00%	0	0	0
<b>Total Votes Cast</b>	<b>89</b>	<b>12.55%</b>	<b>83</b>	<b>6</b>	<b>0</b>
Overvotes	0	0.00%	0	0	0
Undervotes	620	87.45%	459	154	7
Contest Totals	709	100.00%	542	160	7
Precincts Reporting	1 of 1				

UNOFFICIAL

1 Ballot

Minority  
Inspector

**INSPECTOR OF ELECTION Lynn New Tripoli**

Vote For 1

	TOTAL	VOTE %	Election Day	Mail Votes	Provisional Votes
Write-In: Mary Ann Wright	129	18.40%	125	3	1
Write-In: Sabrina Pendleton	26	3.71%	26	0	0
Write-In: Scattered	21	3.00%	18	2	1
Write-In Totals	176	25.11%	169	5	2
Not Assigned	0	0.00%	0	0	0
<b>Total Votes Cast</b>	<b>176</b>	<b>25.11%</b>	<b>169</b>	<b>5</b>	<b>2</b>
Overvotes	0	0.00%	0	0	0
Undervotes	525	74.89%	397	125	3
Contest Totals	701	100.00%	566	130	5
Precincts Reporting	1 of 1				

0 Ballots

Summary Results Report  
MUNICIPAL GENERAL ELECTION

OFFICIAL RESULTS

November 2, 2021

Lehigh County, Pennsylvania

INSPECTOR OF ELECTION Lynn Lynnville

Vote For 1

	TOTAL	VOTE %	Election Day	Mail Votes	Provisional Votes
REP Sterling M Ritter	175	77.43%	152	23	0
Write-In: Mary Ann Wright	6	2.65%	6	0	0
Write-In: Scattered	2	0.88%	2	0	0
Write-In Totals	8	3.54%	8	0	0
Not Assigned	0	0.00%	0	0	0
<b>Total Votes Cast</b>	<b>183</b>	<b>80.97%</b>	<b>160</b>	<b>23</b>	<b>0</b>
Overvotes	0	0.00%	0	0	0
Undervotes	43	19.03%	32	11	0
Contest Totals	226	100.00%	192	34	0
Precincts Reporting	1 of 1				

0 Ballots

INSPECTOR OF ELECTION Lynn Jacksonville

Vote For 1

	TOTAL	VOTE %	Election Day	Mail Votes	Provisional Votes
Write-In: Scattered	16	5.21%	14	2	0
Write-In: Mary Ann Wright	3	0.98%	3	0	0
Write-In: Christy Spanitz	2	0.65%	0	2	0
Write-In Totals	21	6.84%	17	4	0
Not Assigned	0	0.00%	0	0	0
<b>Total Votes Cast</b>	<b>21</b>	<b>6.84%</b>	<b>17</b>	<b>4</b>	<b>0</b>
Overvotes	0	0.00%	0	0	0
Undervotes	286	93.16%	243	39	4
Contest Totals	307	100.00%	260	43	4
Precincts Reporting	1 of 1				

0 Ballots

November 2, 2021

Lehigh County, Pennsylvania

INSPECTOR OF ELECTION North Whitehall 1st District

	TOTAL	VOTE %	Election Day	Mail Votes	Provisional Votes
REP Sandra N Sacks	853	75.62%	672	179	2
Write-In: Scattered	9	0.80%	6	3	0
Write-In: Keith Ocrtner <b>Minority Insp</b>	1	0.09%	0	1	0
Write-In: Andrea Collison	1	0.09%	0	1	0
Write-In: Erix Cox	1	0.09%	0	1	0
Write-In: Rachel Madden	1	0.09%	0	1	0
Write-In: Walter Bell	1	0.09%	1	0	0
Write-In Totals	14	1.24%	7	7	0
Not Assigned	0	0.00%	0	0	0
<b>Total Votes Cast</b>	<b>867</b>	<b>76.86%</b>	<b>679</b>	<b>186</b>	<b>2</b>
Overvotes	0	0.00%	0	0	0
Undervotes	261	23.14%	118	143	0
Contest Totals	1,128	100.00%	797	329	2
Precincts Reporting	1 of 1				

0 Ballots

Summary Results Report  
MUNICIPAL GENERAL ELECTION

OFFICIAL RESULTS

November 2, 2021

Lehigh County, Pennsylvania

**INSPECTOR OF ELECTION North Whitehall 2nd District**

Vote For 1

	TOTAL	VOTE %	Election Day	Mail Votes	Provisional Votes
Write-In: Scattered	61	7.11%	52	9	0
Write-In: Pam Roth	18	2.10%	18	0	0
Write-In: Christopher Moughan	2	0.23%	2	0	0
Write-In: Gary Carney	2	0.23%	0	2	0
Write-In: Christopher Colon	2	0.23%	2	0	0
Write-In Totals	85	9.91%	74	11	0
Not Assigned	0	0.00%	0	0	0
<b>Total Votes Cast</b>	<b>85</b>	<b>9.91%</b>	<b>74</b>	<b>11</b>	<b>0</b>
Overvotes	0	0.00%	0	0	0
Undervotes	773	90.09%	567	203	3
Contest Totals	858	100.00%	641	214	3
Precincts Reporting	1 of 1				

UNOFFICIAL

4 Ballots

Minority Inspector

Summary Results Report  
MUNICIPAL GENERAL ELECTION

OFFICIAL RESULTS

November 2, 2021

Lehigh County, Pennsylvania

**INSPECTOR OF ELECTION North Whitehall 3rd District**

Vote For 1

	TOTAL	VOTE %	Election Day	Mail Votes	Provisional Votes
Write-In: Scattered	13	2.45%	10	3	0
Write-In: Margaret Stoudt	2	0.38%	0	2	0
Write-In: Derek Kirsopp	1	0.19%	1	0	0
Write-In: Cindy Ristt	1	0.19%	1	0	0
Write-In: Kevin Seigerwalt	1	0.19%	1	0	0
Write-In: Joe Molz	1	0.19%	1	0	0
Write-In: Roger Seminara	1	0.19%	1	0	0
Write-In: Dale Nixon	1	0.19%	1	0	0
Write-In: Mike Buss	1	0.19%	1	0	0
Write-In: Mark Szilezy	1	0.19%	1	0	0
Write-In: Jane Ervin	1	0.19%	0	1	0
Write-In Totals	24	4.52%	18	6	0
Not Assigned	0	0.00%	0	0	0
<b>Total Votes Cast</b>	<b>24</b>	<b>4.52%</b>	<b>18</b>	<b>6</b>	<b>0</b>
Overvotes	0	0.00%	0	0	0
Undervotes	507	95.48%	372	133	2
Contest Totals	531	100.00%	390	139	2
Precincts Reporting	1 of 1				

UNOFFICIAL

2 Ballots

Summary Results Report  
MUNICIPAL GENERAL ELECTION

OFFICIAL RESULTS

November 2, 2021

Lehigh County, Pennsylvania

INSPECTOR OF ELECTION North Whitehall 4th District

	TOTAL	VOTE %	Election Day	Mail Votes	Provisional Votes	UNOFFICIAL
Write-In: Scattered	35	5.22%	26	8	1	1 Ballot
Write-In: Stephen Marushak <b>Majority Insp</b>	6	0.89%	3	3	0	
Write-In: Susan Travis	3	0.45%	0	3	0	Minority Inspector
Write-In: Tom Gyory	2	0.30%	2	0	0	
Write-In: Margaret Stoudt	2	0.30%	0	2	0	
Write-In Totals	48	7.15%	31	16	1	
Not Assigned	0	0.00%	0	0	0	
<b>Total Votes Cast</b>	<b>48</b>	<b>7.15%</b>	<b>31</b>	<b>16</b>	<b>1</b>	
Overvotes	0	0.00%	0	0	0	
Undervotes	623	92.85%	488	130	5	
Contest Totals	671	100.00%	519	146	6	
Precincts Reporting	1 of 1					

INSPECTOR OF ELECTION North Whitehall 5th District

Vote For 1

	TOTAL	VOTE %	Election Day	Mail Votes	Provisional Votes	UNOFFICIAL
REP John C Coppola	551	74.86%	433	117	1	3 Ballots
Write-In: Scattered	11	1.49%	6	5	0	
Write-In: Maria McLaughlin	2	0.27%	1	1	0	Minority Inspector
Write-In Totals	13	1.77%	7	6	0	
Not Assigned	0	0.00%	0	0	0	
<b>Total Votes Cast</b>	<b>564</b>	<b>76.63%</b>	<b>440</b>	<b>123</b>	<b>1</b>	
Overvotes	0	0.00%	0	0	0	
Undervotes	172	23.37%	71	100	1	
Contest Totals	736	100.00%	511	223	2	
Precincts Reporting	1 of 1					

Summary Results Report  
MUNICIPAL GENERAL ELECTION

OFFICIAL RESULTS

November 2, 2021

Lehigh County, Pennsylvania

**INSPECTOR OF ELECTION North Whitehall 6th District**

Vote For 1

	TOTAL	VOTE %	Election Day	Mail Votes	Provisional Votes
Write-In: Scattered	12	2.85%	10	2	0
Write-In: Chris Moakley	3	0.71%	3	0	0
Write-In: Thomas N Brobst	1	0.24%	1	0	0
Write-In: Susan Ruth	1	0.24%	1	0	0
Write-In: Margaret Stoudt	1	0.24%	0	1	0
Write-In: Cheryl V Dorschutz	1	0.24%	1	0	0
Write-In: Neil Novak	1	0.24%	1	0	0
Write-In Totals	20	4.75%	17	3	0
Not Assigned	0	0.00%	0	0	0
<b>Total Votes Cast</b>	<b>20</b>	<b>4.75%</b>	<b>17</b>	<b>3</b>	<b>0</b>
Overvotes	0	0.00%	0	0	0
Undervotes	401	95.25%	319	78	4
Contest Totals	421	100.00%	336	81	4
Precincts Reporting	1 of 1				

UNOFFICIAL

2 Ballots

**INSPECTOR OF ELECTION Salisbury 1st Ward**

Vote For 1

	TOTAL	VOTE %	Election Day	Mail Votes	Provisional Votes
Write-In: Scattered	35	6.51%	27	8	0
Write-In: Christine Bartholomew	2	0.37%	2	0	0
Write-In: Samantha Dorney	2	0.37%	2	0	0
Write-In: Alexander Csala	2	0.37%	2	0	0
Write-In Totals	41	7.62%	33	8	0
Not Assigned	0	0.00%	0	0	0
<b>Total Votes Cast</b>	<b>41</b>	<b>7.62%</b>	<b>33</b>	<b>8</b>	<b>0</b>
Overvotes	0	0.00%	0	0	0
Undervotes	497	92.38%	376	116	5
Contest Totals	538	100.00%	409	124	5
Precincts Reporting	1 of 1				

UNOFFICIAL

1 Ballot

Summary Results Report  
MUNICIPAL GENERAL ELECTION

OFFICIAL RESULTS

November 2, 2021

Lehigh County, Pennsylvania

**INSPECTOR OF ELECTION Salisbury 2nd Ward**

Vote For 1

	TOTAL	VOTE %	Election Day	Mail Votes	Provisional Votes
Write-In: Scattered	37	6.12%	31	5	1
Write-In: Zach Best	3	0.50%	3	0	0
Write-In: Ian Riccadovi	2	0.33%	0	2	0
Write-In: Brenda Fernandez	2	0.33%	0	2	0
Write-In: Christine Bartholomew	2	0.33%	2	0	0
Write-In Totals	46	7.60%	36	9	1
Not Assigned	0	0.00%	0	0	0
<b>Total Votes Cast</b>	<b>46</b>	<b>7.60%</b>	<b>36</b>	<b>9</b>	<b>1</b>
Overvotes	0	0.00%	0	0	0
Undervotes	559	92.40%	394	162	3
Contest Totals	605	100.00%	430	171	4
Precincts Reporting	1 of 1				

UNOFFICIAL

1 Ballot

**INSPECTOR OF ELECTION Salisbury 3rd Ward 1st District**

Vote For 1

	TOTAL	VOTE %	Election Day	Mail Votes	Provisional Votes
Write-In: Scattered	14	4.08%	11	3	0
Write-In: Bob Hellfritch	2	0.58%	2	0	0
Write-In: M Patrick Du Bois	2	0.58%	2	0	0
Write-In Totals	18	5.25%	15	3	0
Not Assigned	0	0.00%	0	0	0
<b>Total Votes Cast</b>	<b>18</b>	<b>5.25%</b>	<b>15</b>	<b>3</b>	<b>0</b>
Overvotes	0	0.00%	0	0	0
Undervotes	325	94.75%	216	106	3
Contest Totals	343	100.00%	231	109	3
Precincts Reporting	1 of 1				

UNOFFICIAL

1 Ballot

Summary Results Report  
MUNICIPAL GENERAL ELECTION

OFFICIAL RESULTS

November 2, 2021

Lehigh County, Pennsylvania

**INSPECTOR OF ELECTION Salisbury 3rd Ward 2nd District**

Vote For 1

	TOTAL	VOTE %	Election Day	Mail Votes	Provisional Votes
Write-In: Scattered	18	5.52%	12	6	0
Write-In: Isreal Alejandro	9	2.76%	9	0	0
Write-In: Christine Bartholomew	2	0.61%	2	0	0
Write-In Totals	29	8.90%	23	6	0
Not Assigned	0	0.00%	0	0	0
<b>Total Votes Cast</b>	<b>29</b>	<b>8.90%</b>	<b>23</b>	<b>6</b>	<b>0</b>
Overvotes	0	0.00%	0	0	0
Undervotes	297	91.10%	202	94	1
Contest Totals	326	100.00%	225	100	1
Precincts Reporting	1 of 1				

1 Ballot

**INSPECTOR OF ELECTION Salisbury 4th Ward 1st District**

Vote For 1

	TOTAL	VOTE %	Election Day	Mail Votes	Provisional Votes
Write-In: Scattered	21	4.09%	13	6	2
Write-In: Glen Donaldson	2	0.39%	2	0	0
Write-In: Jessica Dunlap	2	0.39%	2	0	0
Write-In Totals	25	4.87%	17	6	2
Not Assigned	0	0.00%	0	0	0
<b>Total Votes Cast</b>	<b>25</b>	<b>4.87%</b>	<b>17</b>	<b>6</b>	<b>2</b>
Overvotes	0	0.00%	0	0	0
Undervotes	488	95.13%	338	146	4
Contest Totals	513	100.00%	355	152	6
Precincts Reporting	1 of 1				

UNOFFICIAL

1 Ballot

Summary Results Report  
MUNICIPAL GENERAL ELECTION

OFFICIAL RESULTS

November 2, 2021

Lehigh County, Pennsylvania

**INSPECTOR OF ELECTION Salisbury 4th Ward 2nd District**

Vote For 1

	TOTAL	VOTE %	Election Day	Mail Votes	Provisional Votes
Write-In: Scattered	10	2.99%	9	1	0
Write-In: Edward G Shea	2	0.60%	0	2	0
Write-In: Joshua Hauck	2	0.60%	2	0	0
Write-In: Keith Morris	2	0.60%	2	0	0
Write-In Totals	16	4.78%	13	3	0
Not Assigned	0	0.00%	0	0	0
<b>Total Votes Cast</b>	<b>16</b>	<b>4.78%</b>	<b>13</b>	<b>3</b>	<b>0</b>
Overvotes	0	0.00%	0	0	0
Undervotes	319	95.22%	217	99	3
Contest Totals	335	100.00%	230	102	3
Precincts Reporting	1 of 1				

UNOFFICIAL

1 Ballot

Summary Results Report  
MUNICIPAL GENERAL ELECTION

OFFICIAL RESULTS

November 2, 2021

Lehigh County, Pennsylvania

**INSPECTOR OF ELECTION Salisbury 5th Ward 1st District**

Vote For 1

	TOTAL	VOTE %	Election Day	Mail Votes	Provisional Votes
Write-In: Scattered	4	1.13%	3	1	0
Write-In: Leno Mescolotto	2	0.57%	0	2	0
Write-In: Thomas Huff	1	0.28%	1	0	0
Write-In: Jane Ervin	1	0.28%	1	0	0
Write-In: Michael Eyer	1	0.28%	0	1	0
Write-In: Conor Lamb	1	0.28%	0	1	0
Write-In: George Hudimac	1	0.28%	1	0	0
Write-In: Sarah Nemitz	1	0.28%	1	0	0
Write-In: Jody J Hauck	1	0.28%	1	0	0
Write-In: Josh Cassidy	1	0.28%	1	0	0
Write-In Totals	14	3.97%	9	5	0
Not Assigned	0	0.00%	0	0	0
<b>Total Votes Cast</b>	<b>14</b>	<b>3.97%</b>	<b>9</b>	<b>5</b>	<b>0</b>
Overvotes	0	0.00%	0	0	0
Undervotes	339	96.03%	222	116	1
Contest Totals	353	100.00%	231	121	1
Precincts Reporting	1 of 1				

UNOFFICIAL

2 Ballots

Summary Results Report  
MUNICIPAL GENERAL ELECTION

OFFICIAL RESULTS

November 2, 2021

Lehigh County, Pennsylvania

**INSPECTOR OF ELECTION Salisbury 5th Ward 2nd District**

Vote For 1

	TOTAL	VOTE %	Election Day	Mail Votes	Provisional Votes
Write-In: Scattered	9	1.67%	8	1	0
Write-In: Dev Kannan	1	0.19%	1	0	0
Write-In: Emmett Henry	1	0.19%	1	0	0
Write-In: Michael Mellu	1	0.19%	0	1	0
Write-In: Steven Yatsko	1	0.19%	1	0	0
Write-In: Joseph Fachiano	1	0.19%	1	0	0
Write-In: Richard Yudt	1	0.19%	1	0	0
Write-In: Andrew Katz	1	0.19%	0	1	0
Write-In: Paul Dorney	1	0.19%	0	1	0
Write-In: Orazio Soriano	1	0.19%	0	1	0
Write-In Totals	18	3.35%	13	5	0
Not Assigned	0	0.00%	0	0	0
<b>Total Votes Cast</b>	<b>18</b>	<b>3.35%</b>	<b>13</b>	<b>5</b>	<b>0</b>
Overvotes	0	0.00%	0	0	0
Undervotes	520	96.65%	323	194	3
Contest Totals	538	100.00%	336	199	3
Precincts Reporting	1 of 1				

UNOFFICIAL  
1 Ballot

Summary Results Report  
MUNICIPAL GENERAL ELECTION

OFFICIAL RESULTS

November 2, 2021

Lehigh County, Pennsylvania

**INSPECTOR OF ELECTION South Whitehall 1st District**

Vote For 1

	TOTAL	VOTE %	Election Day	Mail Votes	Provisional Votes	UNOFFICIAL
Write-In: Scattered	41	5.01%	32	9	0	3 Ballots
Write-In: Margaret Stoudt <b>Majority Insp</b>	11	1.34%	5	6	0	
Write-In: Steven J Suifilla	3	0.37%	1	2	0	Minority Inspector
Write-In Totals	55	6.72%	38	17	0	
Not Assigned	0	0.00%	0	0	0	
<b>Total Votes Cast</b>	<b>55</b>	<b>6.72%</b>	<b>38</b>	<b>17</b>	<b>0</b>	
Overvotes	0	0.00%	0	0	0	
Undervotes	763	93.28%	528	234	1	
Contest Totals	818	100.00%	566	251	1	
Precincts Reporting	1 of 1					

**INSPECTOR OF ELECTION South Whitehall 2nd District**

Vote For 1

	TOTAL	VOTE %	Election Day	Mail Votes	Provisional Votes	0 Ballots
Write-In: Scattered	15	4.62%	11	4	0	
Write-In: Margaret Stoudt <b>Majority Insp</b>	9	2.77%	0	9	0	
Write-In: John Rittenhouse <b>Minority Insp</b>	2	0.62%	2	0	0	
Write-In: Isreal Rosa	2	0.62%	2	0	0	
Write-In: Adam C Kistler	2	0.62%	2	0	0	
Write-In Totals	30	9.23%	17	13	0	
Not Assigned	0	0.00%	0	0	0	
<b>Total Votes Cast</b>	<b>30</b>	<b>9.23%</b>	<b>17</b>	<b>13</b>	<b>0</b>	
Overvotes	0	0.00%	0	0	0	
Undervotes	295	90.77%	199	92	4	
Contest Totals	325	100.00%	216	105	4	
Precincts Reporting	1 of 1					

Summary Results Report  
MUNICIPAL GENERAL ELECTION

OFFICIAL RESULTS

November 2, 2021

Lehigh County, Pennsylvania

**INSPECTOR OF ELECTION South Whitehall 3rd District**

Vote For 1

	TOTAL	VOTE %	Election Day	Mail Votes	Provisional Votes
DEM Margaret Stoudt	612	69.62%	310	286	16
Write-In: Scattered	8	0.91%	7	1	0
Write-In: Megan Sullivan	1	0.11%	1	0	0
Write-In: Anthony Tewlis	1	0.11%	0	1	0
Write-In: Brian Johansen	1	0.11%	0	1	0
Write-In: Mely S Robinson	1	0.11%	1	0	0
Write-In: William M Artz	1	0.11%	1	0	0
Write-In: Patrick Brosious	1	0.11%	1	0	0
Write-In: Thomas M Lichtenwalner	1	0.11%	1	0	0
Write-In: James Brady	1	0.11%	1	0	0
Write-In: Merritt C Pearson	1	0.11%	1	0	0
Write-In: Oliver Nassry	1	0.11%	1	0	0
Write-In Totals	18	2.05%	15	3	0
Not Assigned	0	0.00%	0	0	0
<b>Total Votes Cast</b>	<b>630</b>	<b>71.67%</b>	<b>325</b>	<b>289</b>	<b>16</b>
Overvotes	1	0.11%	0	1	0
Undervotes	248	28.21%	206	33	9
Contest Totals	879	100.00%	531	323	25
Precincts Reporting	1 of 1				

UNOFFICIAL

6 Ballots

Minority Inspector

Summary Results Report  
MUNICIPAL GENERAL ELECTION

OFFICIAL RESULTS

November 2, 2021

Lehigh County, Pennsylvania

INSPECTOR OF ELECTION South Whitehall 4th District

Vote For 1

	TOTAL	VOTE %	Election Day	Mail Votes	Provisional Votes
REP Crystal J Davis	315	62.62%	230	83	2
Write-In: Scattered	17	3.38%	8	9	0
Write-In: Margaret Stoudt	10	1.99%	1	9	0
Write-In: Sean McDermott	3	0.60%	0	1	2
Write-In Totals	30	5.96%	9	19	2
Not Assigned	0	0.00%	0	0	0
<b>Total Votes Cast</b>	<b>345</b>	<b>68.59%</b>	<b>239</b>	<b>102</b>	<b>4</b>
Overvotes	0	0.00%	0	0	0
Undervotes	158	31.41%	76	81	1
Contest Totals	503	100.00%	315	183	5
Precincts Reporting	1 of 1				

0 Ballots

INSPECTOR OF ELECTION South Whitehall 5th District

Vote For 1

	TOTAL	VOTE %	Election Day	Mail Votes	Provisional Votes
Write-In: Scattered	34	3.98%	17	17	0
Write-In: Margaret Stoudt <b>Majority Insp</b>	13	1.52%	1	12	0
Write-In: Tricia Bernecker	4	0.47%	4	0	0
Write-In Totals	51	5.97%	22	29	0
Not Assigned	0	0.00%	0	0	0
<b>Total Votes Cast</b>	<b>51</b>	<b>5.97%</b>	<b>22</b>	<b>29</b>	<b>0</b>
Overvotes	0	0.00%	0	0	0
Undervotes	803	94.03%	423	372	8
Contest Totals	854	100.00%	445	401	8
Precincts Reporting	1 of 1				

UNOFFICIAL

3 Ballots

Minority Inspector

Summary Results Report  
MUNICIPAL GENERAL ELECTION

OFFICIAL RESULTS

November 2, 2021

Lehigh County, Pennsylvania

INSPECTOR OF ELECTION South Whitehall 6th District

Vote For 1

	TOTAL	VOTE %	Election Day	Mail Votes	Provisional Votes
REP Timothy J Messerli	556	62.26%	394	155	7
Write-In: Scattered	22	2.46%	9	13	0
Write-In: Margaret Stout	8	0.90%	0	8	0
Write-In: Katia Reeb	2	0.22%	2	0	0
Write-In: Sean McDermot	2	0.22%	0	2	0
Write-In Totals	34	3.81%	11	23	0
Not Assigned	0	0.00%	0	0	0
<b>Total Votes Cast</b>	<b>590</b>	<b>66.07%</b>	<b>405</b>	<b>178</b>	<b>7</b>
Overvotes	0	0.00%	0	0	0
Undervotes	303	33.93%	147	154	2
Contest Totals	893	100.00%	552	332	9
Precincts Reporting	1 of 1				

1 Ballot

INSPECTOR OF ELECTION South Whitehall 7th District

Vote For 1

	TOTAL	VOTE %	Election Day	Mail Votes	Provisional Votes
Write-In: Scattered	16	3.67%	9	7	0
Write-In: Margaret Stoudt <b>Majority Insp</b>	4	0.92%	1	3	0
Write-In: Dale Bachman	2	0.46%	0	2	0
Write-In: Craig Abruzzese	2	0.46%	0	2	0
Write-In Totals	24	5.50%	10	14	0
Not Assigned	0	0.00%	0	0	0
<b>Total Votes Cast</b>	<b>24</b>	<b>5.50%</b>	<b>10</b>	<b>14</b>	<b>0</b>
Overvotes	0	0.00%	0	0	0
Undervotes	412	94.50%	268	136	8
Contest Totals	436	100.00%	278	150	8
Precincts Reporting	1 of 1				

UNOFFICIAL

1 Ballot

Minority Inspector

Summary Results Report  
MUNICIPAL GENERAL ELECTION

OFFICIAL RESULTS

November 2, 2021

Lehigh County, Pennsylvania

**INSPECTOR OF ELECTION South Whitehall 8th District**

Vote For 1

	TOTAL	VOTE %	Election Day	Mail Votes	Provisional Votes	UNOFFICIAL
Write-In: Scattered	59	5.25%	31	27	1	9 Ballots
Write-In: Margaret Stoudt	12	1.07%	1	11	0	
Write-In: Danish Saeed	3	0.27%	0	3	0	
Write-In: Jarrett Koren	2	0.18%	2	0	0	
Write-In: Don Klein	2	0.18%	0	2	0	
Write-In: Jarrett Coleman	2	0.18%	1	1	0	
Write-In Totals	80	7.12%	35	44	1	
Not Assigned	0	0.00%	0	0	0	
<b>Total Votes Cast</b>	<b>80</b>	<b>7.12%</b>	<b>35</b>	<b>44</b>	<b>1</b>	
Overvotes	0	0.00%	0	0	0	
Undervotes	1,043	92.88%	670	353	20	
Contest Totals	1,123	100.00%	705	397	21	
Precincts Reporting	1 of 1					

**INSPECTOR OF ELECTION Upper Macungie 1st District**

Vote For 1

	TOTAL	VOTE %	Election Day	Mail Votes	Provisional Votes	3 Ballots
REP Gene Hahn	576	69.23%	427	144	5	3 Ballots
Write-In: Scattered	18	2.16%	7	11	0	
Write-In: Margaret Stoudt	6	0.72%	2	4	0	
Write-In Totals	24	2.88%	9	15	0	
Not Assigned	0	0.00%	0	0	0	
<b>Total Votes Cast</b>	<b>600</b>	<b>72.12%</b>	<b>436</b>	<b>159</b>	<b>5</b>	
Overvotes	0	0.00%	0	0	0	
Undervotes	232	27.88%	104	125	3	
Contest Totals	832	100.00%	540	284	8	
Precincts Reporting	1 of 1					

Summary Results Report  
MUNICIPAL GENERAL ELECTION

OFFICIAL RESULTS

November 2, 2021

Lehigh County, Pennsylvania

**INSPECTOR OF ELECTION Upper Macungie 2nd District**

Vote For 1

	TOTAL	VOTE %	Election Day	Mail Votes	Provisional Votes	UNOFFICIAL
Write-In: Scattered	53	4.29%	34	19	0	2 Ballots
Write-In: Margaret Stoudt	4	0.32%	3	1	0	
Write-In: Yash Asher	4	0.32%	1	3	0	
Write-In: Mark Messics	2	0.16%	0	2	0	
Write-In Totals	63	5.10%	38	25	0	
Not Assigned	0	0.00%	0	0	0	
<b>Total Votes Cast</b>	<b>63</b>	<b>5.10%</b>	<b>38</b>	<b>25</b>	<b>0</b>	
Overvotes	0	0.00%	0	0	0	
Undervotes	1,172	94.90%	781	381	10	
Contest Totals	1,235	100.00%	819	406	10	
Precincts Reporting	1 of 1					

**INSPECTOR OF ELECTION Upper Macungie 3rd District**

Vote For 1

	TOTAL	VOTE %	Election Day	Mail Votes	Provisional Votes	0 Ballots
Write-In: Scattered	29	3.63%	24	3	2	
Write-In: Margaret Stoudt <b>Majority Insp</b>	6	0.75%	3	2	1	
Write-In: Gregory Doyle	2	0.25%	0	2	0	
Write-In: Eric Hecklen <b>Minority Insp</b>	2	0.25%	2	0	0	
Write-In Totals	39	4.88%	29	7	3	
Not Assigned	0	0.00%	0	0	0	
<b>Total Votes Cast</b>	<b>39</b>	<b>4.88%</b>	<b>29</b>	<b>7</b>	<b>3</b>	
Overvotes	0	0.00%	0	0	0	
Undervotes	760	95.12%	518	233	9	
Contest Totals	799	100.00%	547	240	12	
Precincts Reporting	1 of 1					

Summary Results Report  
MUNICIPAL GENERAL ELECTION

OFFICIAL RESULTS

November 2, 2021

Lehigh County, Pennsylvania

**INSPECTOR OF ELECTION Upper Macungie 4th District**

Vote For 1

	TOTAL	VOTE %	Election Day	Mail Votes	Provisional Votes	
Write-In: Scattered	17	4.79%	12	5	0	0 Ballots
Write-In: Kiran Sullivan <b>Minority Insp</b>	2	0.56%	2	0	0	
Write-In: Margaret Stoudt <b>Majority Insp</b>	2	0.56%	2	0	0	
<b>Write-In Totals</b>	<b>21</b>	<b>5.92%</b>	<b>16</b>	<b>5</b>	<b>0</b>	
Not Assigned	0	0.00%	0	0	0	
<b>Total Votes Cast</b>	<b>21</b>	<b>5.92%</b>	<b>16</b>	<b>5</b>	<b>0</b>	
Overvotes	0	0.00%	0	0	0	
Undervotes	334	94.08%	270	56	8	
<b>Contest Totals</b>	<b>355</b>	<b>100.00%</b>	<b>286</b>	<b>61</b>	<b>8</b>	
Precincts Reporting	1 of 1					

**INSPECTOR OF ELECTION Upper Macungie 5th District**

Vote For 1

	TOTAL	VOTE %	Election Day	Mail Votes	Provisional Votes	UNOFFICIAL
Write-In: Scattered	45	3.38%	33	12	0	3 Ballots
Write-In: Margaret Stoudt <b>Majority Insp</b>	11	0.83%	4	7	0	
Write-In: Anthony Crimaldi	2	0.15%	0	2	0	Minority Inspector
<b>Write-In Totals</b>	<b>58</b>	<b>4.35%</b>	<b>37</b>	<b>21</b>	<b>0</b>	
Not Assigned	0	0.00%	0	0	0	
<b>Total Votes Cast</b>	<b>58</b>	<b>4.35%</b>	<b>37</b>	<b>21</b>	<b>0</b>	
Overvotes	0	0.00%	0	0	0	
Undervotes	1,275	95.65%	758	504	13	
<b>Contest Totals</b>	<b>1,333</b>	<b>100.00%</b>	<b>795</b>	<b>525</b>	<b>13</b>	
Precincts Reporting	1 of 1					

Summary Results Report  
MUNICIPAL GENERAL ELECTION

OFFICIAL RESULTS

November 2, 2021

Lehigh County, Pennsylvania

**INSPECTOR OF ELECTION Upper Macungie 6th District**

Vote For 1

	TOTAL	VOTE %	Election Day	Mail Votes	Provisional Votes	UNOFFICIAL
Write-In: Scattered	16	3.93%	11	4	1	1 Ballot
Write-In: Margaret Stoudt <b>Majority Insp</b>	6	1.47%	0	6	0	Minority Inspector
Write-In: Brian Bodnar	2	0.49%	0	2	0	
Write-In Totals	24	5.90%	11	12	1	
Not Assigned	0	0.00%	0	0	0	
<b>Total Votes Cast</b>	<b>24</b>	<b>5.90%</b>	<b>11</b>	<b>12</b>	<b>1</b>	
Overvotes	0	0.00%	0	0	0	
Undervotes	383	94.10%	251	125	7	
Contest Totals	407	100.00%	262	137	8	
Precincts Reporting		1 of 1				

Summary Results Report  
MUNICIPAL GENERAL ELECTION

OFFICIAL RESULTS

November 2, 2021

Lehigh County, Pennsylvania

INSPECTOR OF ELECTION Upper Macungie 7th District

Vote For 1

	TOTAL	VOTE %	Election Day	Mail Votes	Provisional Votes
Write-In: Scattered	4	1.04%	3	1	0
Write-In: John V Layton <b>Majority Insp</b>	2	0.52%	0	2	0
Write-In: Annette Wilcox	1	0.26%	0	1	0
Write-In: Brandon Biden	1	0.26%	0	1	0
Write-In: Phillips M Armstrong <b>Minority Insp</b>	1	0.26%	0	1	0
Write-In: Ebonie Stringer	1	0.26%	1	0	0
Write-In: Megan Sullivan	1	0.26%	1	0	0
Write-In: Vikrem Kamre	1	0.26%	1	0	0
Write-In: Densie Carroll	1	0.26%	1	0	0
Write-In: Toyomi Jain	1	0.26%	1	0	0
Write-In: Drew Crompton	1	0.26%	1	0	0
Write-In Totals	15	3.91%	9	6	0
Not Assigned	0	0.00%	0	0	0
<b>Total Votes Cast</b>	<b>15</b>	<b>3.91%</b>	<b>9</b>	<b>6</b>	<b>0</b>
Overvotes	0	0.00%	0	0	0
Undervotes	369	96.09%	238	127	4
Contest Totals	384	100.00%	247	133	4
Precincts Reporting	1 of 1				

0 Ballots

Summary Results Report  
MUNICIPAL GENERAL ELECTION

OFFICIAL RESULTS

November 2, 2021

Lehigh County, Pennsylvania

INSPECTOR OF ELECTION Upper Macungie 8th District

Vote For 1

	TOTAL	VOTE %	Election Day	Mail Votes	Provisional Votes
Write-In: Scattered	7	1.45%	4	3	0
Write-In: Daniel William Kowachuk	1	0.21%	1	0	0
Write-In: Hugo B Adelson	1	0.21%	1	0	0
Write-In: Isodore Russell	1	0.21%	1	0	0
Write-In: Lee Jacobs	1	0.21%	0	1	0
Write-In: Margaret Stoudt	1	0.21%	0	1	0
Write-In: Marci Shore	1	0.21%	0	1	0
Write-In: Jonathan Korutz <b>Majority Insp</b>	1	0.21%	1	0	0
Write-In: Sunny Gill <b>Minority Insp</b>	1	0.21%	1	0	0
Write-In Totals	15	3.10%	9	6	0
Not Assigned	0	0.00%	0	0	0
<b>Total Votes Cast</b>	<b>15</b>	<b>3.10%</b>	<b>9</b>	<b>6</b>	<b>0</b>
Overvotes	0	0.00%	0	0	0
Undervotes	469	96.90%	309	154	6
Contest Totals	484	100.00%	318	160	6
Precincts Reporting	1 of 1				

0 Ballots

Summary Results Report  
MUNICIPAL GENERAL ELECTION

OFFICIAL RESULTS

November 2, 2021

Lehigh County, Pennsylvania

**INSPECTOR OF ELECTION Upper Milford East**

Vote For 1

	TOTAL	VOTE %	Election Day	Mail Votes	Provisional Votes	UNOFFICIAL
Write-In: Scattered	44	3.27%	33	9	2	5 Ballots
Write-In: Brittany Anger <b>Majority Insp</b>	12	0.89%	12	0	0	
Write-In: Kevin J Simon	2	0.15%	0	2	0	Minority Inspector
Write-In: Ethan Smith	2	0.15%	0	2	0	
Write-In Totals	60	4.45%	45	13	2	
Not Assigned	0	0.00%	0	0	0	
<b>Total Votes Cast</b>	<b>60</b>	<b>4.45%</b>	<b>45</b>	<b>13</b>	<b>2</b>	
Overvotes	0	0.00%	0	0	0	
Undervotes	1,287	95.55%	778	494	15	
Contest Totals	1,347	100.00%	823	507	17	
Precincts Reporting	1 of 1					

**INSPECTOR OF ELECTION Upper Milford West**

Vote For 1

	TOTAL	VOTE %	Election Day	Mail Votes	Provisional Votes	0 Ballots
DEM Diane Fleming	595	53.65%	340	248	7	
Write-In: Scattered	35	3.16%	31	4	0	
Write-In: Elizabeth O'Rourke	12	1.08%	12	0	0	
Write-In Totals	47	4.24%	43	4	0	
Not Assigned	0	0.00%	0	0	0	
<b>Total Votes Cast</b>	<b>642</b>	<b>57.89%</b>	<b>383</b>	<b>252</b>	<b>7</b>	
Overvotes	1	0.09%	0	1	0	
Undervotes	466	42.02%	411	54	1	
Contest Totals	1,109	100.00%	794	307	8	
Precincts Reporting	1 of 1					

Summary Results Report  
MUNICIPAL GENERAL ELECTION

OFFICIAL RESULTS

November 2, 2021

Lehigh County, Pennsylvania

INSPECTOR OF ELECTION Upper Saucon 1st District

Vote For 1

	TOTAL	VOTE %	Election Day	Mail Votes	Provisional Votes
DEM Sarah Fevig	547	49.28%	212	328	7
REP James A Haines III	518	46.67%	463	54	1
Write-In: Scattered	2	0.18%	1	1	0
Write-In Totals	2	0.18%	1	1	0
Not Assigned	0	0.00%	0	0	0
<b>Total Votes Cast</b>	<b>1,067</b>	<b>96.13%</b>	<b>676</b>	<b>383</b>	<b>8</b>
Overvotes	0	0.00%	0	0	0
Undervotes	43	3.87%	38	5	0
Contest Totals	1,110	100.00%	714	388	8
Precincts Reporting	1 of 1				

INSPECTOR OF ELECTION Upper Saucon 2nd District

Vote For 1

	TOTAL	VOTE %	Election Day	Mail Votes	Provisional Votes
Write-In: Scattered	38	6.38%	29	8	1
Write-In: Harriet E Ringold	4	0.67%	2	2	0
Write-In: Sarah Favig	3	0.50%	0	3	0
Write-In Totals	45	7.55%	31	13	1
Not Assigned	0	0.00%	0	0	0
<b>Total Votes Cast</b>	<b>45</b>	<b>7.55%</b>	<b>31</b>	<b>13</b>	<b>1</b>
Overvotes	0	0.00%	0	0	0
Undervotes	551	92.45%	385	163	3
Contest Totals	596	100.00%	416	176	4
Precincts Reporting	1 of 1				

0 Ballots

Summary Results Report  
MUNICIPAL GENERAL ELECTION

OFFICIAL RESULTS

November 2, 2021

Lehigh County, Pennsylvania

**INSPECTOR OF ELECTION Upper Saucon 3rd District**

Vote For 1

	TOTAL	VOTE %	Election Day	Mail Votes	Provisional Votes
Write-In: Scattered	30	5.02%	25	4	1
Write-In: Sarah Favig	8	1.34%	5	3	0
Write-In: Christopher Fahey	2	0.33%	1	1	0
Write-In Totals	40	6.69%	31	8	1
Not Assigned	0	0.00%	0	0	0
<b>Total Votes Cast</b>	<b>40</b>	<b>6.69%</b>	<b>31</b>	<b>8</b>	<b>1</b>
Overvotes	0	0.00%	0	0	0
Undervotes	558	93.31%	384	165	9
Contest Totals	598	100.00%	415	173	10
Precincts Reporting	1 of 1				

0 Ballots

**INSPECTOR OF ELECTION Upper Saucon 4th District**

Vote For 1

	TOTAL	VOTE %	Election Day	Mail Votes	Provisional Votes
Write-In: Scattered	61	3.92%	42	19	0
Write-In: Sarah Favig	9	0.58%	6	3	0
Write-In: Doug Durham	4	0.26%	4	0	0
Write-In: Peggy Kong	3	0.19%	1	2	0
Write-In Totals	77	4.94%	53	24	0
Not Assigned	0	0.00%	0	0	0
<b>Total Votes Cast</b>	<b>77</b>	<b>4.94%</b>	<b>53</b>	<b>24</b>	<b>0</b>
Overvotes	0	0.00%	0	0	0
Undervotes	1,481	95.06%	970	484	27
Contest Totals	1,558	100.00%	1,023	508	27
Precincts Reporting	1 of 1				

UNOFFICIAL

5 Ballots

Summary Results Report  
MUNICIPAL GENERAL ELECTION

OFFICIAL RESULTS

November 2, 2021

Lehigh County, Pennsylvania

**INSPECTOR OF ELECTION Upper Saucon 5th District**

Vote For 1

	TOTAL	VOTE %	Election Day	Mail Votes	Provisional Votes
LIB Eric J Hagan	426	63.77%	301	122	3
Write-In: Scattered	21	3.14%	14	7	0
Write-In: Jillian Tadrzynski	3	0.45%	3	0	0
Write-In Totals	24	3.59%	17	7	0
Not Assigned	0	0.00%	0	0	0
<b>Total Votes Cast</b>	<b>450</b>	<b>67.37%</b>	<b>318</b>	<b>129</b>	<b>3</b>
Overvotes	0	0.00%	0	0	0
Undervotes	218	32.63%	150	65	3
Contest Totals	668	100.00%	468	194	6
Precincts Reporting	1 of 1				

0 Ballots

**INSPECTOR OF ELECTION Upper Saucon 6th District**

Vote For 1

	TOTAL	VOTE %	Election Day	Mail Votes	Provisional Votes
Write-In: Scattered	27	4.40%	17	10	0
Write-In: James Zellner	3	0.49%	0	3	0
Write-In: Sarah Fevia	2	0.33%	0	2	0
Write-In: Stephanie Gordon	2	0.33%	0	2	0
Write-In: Daniel Magill	2	0.33%	0	2	0
Write-In Totals	36	5.87%	17	19	0
Not Assigned	0	0.00%	0	0	0
<b>Total Votes Cast</b>	<b>36</b>	<b>5.87%</b>	<b>17</b>	<b>19</b>	<b>0</b>
Overvotes	0	0.00%	0	0	0
Undervotes	577	94.13%	392	179	6
Contest Totals	613	100.00%	409	198	6
Precincts Reporting	1 of 1				

UNOFFICIAL

1 Ballot

Summary Results Report  
MUNICIPAL GENERAL ELECTION

OFFICIAL RESULTS

November 2, 2021

Lehigh County, Pennsylvania

INSPECTOR OF ELECTION Washington East

Vote For 1

	TOTAL	VOTE %	Election Day	Mail Votes	Provisional Votes	2 Ballots
REP Linda Reitz	278	84.50%	251	27	0	
Write-In: Scattered <b>Majority Insp</b>	5	1.52%	5	0	0	
Write-In: Tanya Simms <b>Minority Insp</b>	2	0.61%	2	0	0	
Write-In Totals	7	2.13%	7	0	0	
Not Assigned	0	0.00%	0	0	0	
<b>Total Votes Cast</b>	<b>285</b>	<b>86.63%</b>	<b>258</b>	<b>27</b>	<b>0</b>	
Overvotes	0	0.00%	0	0	0	
Undervotes	44	13.37%	25	19	0	
Contest Totals	329	100.00%	283	46	0	
Precincts Reporting	1 of 1					

INSPECTOR OF ELECTION Washington South

Vote For 1

	TOTAL	VOTE %	Election Day	Mail Votes	Provisional Votes
REP Lauren Ganser	649	64.96%	590	59	0
DEM David L Mulcahy Jr	319	31.93%	173	144	2
Write-In: Natalie Snyder	15	1.50%	15	0	0
Write-In: Scattered	2	0.20%	2	0	0
Write-In Totals	17	1.70%	17	0	0
Not Assigned	0	0.00%	0	0	0
<b>Total Votes Cast</b>	<b>985</b>	<b>98.60%</b>	<b>780</b>	<b>203</b>	<b>2</b>
Overvotes	2	0.20%	2	0	0
Undervotes	12	1.20%	12	0	0
Contest Totals	999	100.00%	794	203	2
Precincts Reporting	1 of 1				

Summary Results Report  
MUNICIPAL GENERAL ELECTION

OFFICIAL RESULTS

November 2, 2021

Lehigh County, Pennsylvania

INSPECTOR OF ELECTION Washington West

Vote For 1

	TOTAL	VOTE %	Election Day	Mail Votes	Provisional Votes
Write-In: David Mulcany <b>Majority Insp</b>	5	2.01%	2	3	0
Write-In: Scattered	3	1.20%	3	0	0
Write-In: Lee Vogel	1	0.40%	1	0	0
Write-In: Ronald L Yergey	1	0.40%	1	0	0
Write-In: Susan Eckert <b>Minority Insp</b>	1	0.40%	1	0	0
Write-In Totals	11	4.42%	8	3	0
Not Assigned	0	0.00%	0	0	0
<b>Total Votes Cast</b>	<b>11</b>	<b>4.42%</b>	<b>8</b>	<b>3</b>	<b>0</b>
Overvotes	0	0.00%	0	0	0
Undervotes	238	95.58%	201	36	1
Contest Totals	249	100.00%	209	39	1
Precincts Reporting	1 of 1				

0 Ballots

Summary Results Report  
MUNICIPAL GENERAL ELECTION

OFFICIAL RESULTS

November 2, 2021

Lehigh County, Pennsylvania

INSPECTOR OF ELECTION Weisenberg

Vote For 1

	TOTAL	VOTE %	Election Day	Mail Votes	Provisional Votes	UNOFFICIAL
Write-In: Scattered	82	5.21%	72	9	1	2 Ballots
Write-In: David Mulchany <b>Majority Insp</b>	5	0.32%	2	3	0	
Write-In: Jon Bartholomew	2	0.13%	2	0	0	Minority Inspector
Write-In: Allison Kelly	2	0.13%	2	0	0	
Write-In: Wendy Boone	2	0.13%	2	0	0	
Write-In: Zoe M Backman	2	0.13%	0	2	0	
Write-In: Michele Herman	2	0.13%	2	0	0	
Write-In: Paul Dunstan	2	0.13%	1	1	0	
Write-In: Mike Schlegel	2	0.13%	2	0	0	
Write-In: James Knerr	2	0.13%	2	0	0	
Write-In: Bryan R Peters	2	0.13%	2	0	0	
Write-In: Thomas Gauntner	2	0.13%	2	0	0	
Write-In Totals	107	6.80%	91	15	1	
Not Assigned	0	0.00%	0	0	0	
<b>Total Votes Cast</b>	<b>107</b>	<b>6.80%</b>	<b>91</b>	<b>15</b>	<b>1</b>	
Overvotes	0	0.00%	0	0	0	
Undervotes	1,467	93.20%	1,105	345	17	
Contest Totals	1,574	100.00%	1,196	360	18	
Precincts Reporting	1 of 1					

Summary Results Report  
MUNICIPAL GENERAL ELECTION

OFFICIAL RESULTS

November 2, 2021

Lehigh County, Pennsylvania

**INSPECTOR OF ELECTION Whitehall 1st District**

Vote For 1

	TOTAL	VOTE %	Election Day	Mail Votes	Provisional Votes	UNOFFICIAL
Write-In: Scattered	21	4.67%	13	8	0	1 Ballot
Write-In: Morgan Tucker <b>Majority Insp</b>	14	3.11%	14	0	0	
Write-In: Ryan Corcoran	3	0.67%	3	0	0	Minority Inspector
Write-In: Penny Blake	2	0.44%	2	0	0	
Write-In Totals	40	8.89%	32	8	0	
Not Assigned	0	0.00%	0	0	0	
<b>Total Votes Cast</b>	<b>40</b>	<b>8.89%</b>	<b>32</b>	<b>8</b>	<b>0</b>	
Overvotes	0	0.00%	0	0	0	
Undervotes	410	91.11%	254	150	6	
Contest Totals	450	100.00%	286	158	6	
Precincts Reporting	1 of 1					

**INSPECTOR OF ELECTION Whitehall 2nd District**

Vote For 1

	TOTAL	VOTE %	Election Day	Mail Votes	Provisional Votes	UNOFFICIAL
Write-In: Scattered	16	7.73%	15	1	0	4 Ballots
Write-In: Renee Gombert	2	0.97%	0	2	0	
Write-In: Michael S Hertel	2	0.97%	0	2	0	
Write-In Totals	20	9.66%	15	5	0	
Not Assigned	0	0.00%	0	0	0	
<b>Total Votes Cast</b>	<b>20</b>	<b>9.66%</b>	<b>15</b>	<b>5</b>	<b>0</b>	
Overvotes	0	0.00%	0	0	0	
Undervotes	187	90.34%	132	54	1	
Contest Totals	207	100.00%	147	59	1	
Precincts Reporting	1 of 1					

Summary Results Report  
MUNICIPAL GENERAL ELECTION

OFFICIAL RESULTS

November 2, 2021

Lehigh County, Pennsylvania

**INSPECTOR OF ELECTION Whitehall 3rd District**

Vote For 1

	TOTAL	VOTE %	Election Day	Mail Votes	Provisional Votes
Write-In: Scattered	8	3.64%	5	3	0
Write-In: David Moloney	1	0.45%	0	1	0
Write-In: Paul A Gessbach Jr	1	0.45%	0	1	0
Write-In: Marie Bernarde A Lloyd	1	0.45%	1	0	0
Write-In: Jennifer Sayak	1	0.45%	1	0	0
Write-In: Rachel Francis	1	0.45%	1	0	0
Write-In: Renee Gombert	1	0.45%	1	0	0
Write-In: Durek Esaw	1	0.45%	1	0	0
Write-In: Dalvi Polanco	1	0.45%	1	0	0
Write-In: Lori Loporovac	1	0.45%	1	0	0
Write-In: Lana Snyder	1	0.45%	0	1	0
Write-In: Margaret Stoudt	1	0.45%	0	1	0
Write-In Totals	19	8.64%	12	7	0
Not Assigned	0	0.00%	0	0	0
<b>Total Votes Cast</b>	<b>19</b>	<b>8.64%</b>	<b>12</b>	<b>7</b>	<b>0</b>
Overvotes	0	0.00%	0	0	0
Undervotes	201	91.36%	119	78	4
Contest Totals	220	100.00%	131	85	4
Precincts Reporting	1 of 1				

UNOFFICIAL

2 Ballots

Summary Results Report  
MUNICIPAL GENERAL ELECTION

OFFICIAL RESULTS

November 2, 2021

Lehigh County, Pennsylvania

**INSPECTOR OF ELECTION Whitehall 4th District**

Vote For 1

	TOTAL	VOTE %	Election Day	Mail Votes	Provisional Votes
Write-In: Scattered	6	1.95%	5	1	0
Write-In: John Tauber	1	0.32%	1	0	0
Write-In: David Combs	1	0.32%	1	0	0
Write-In: Joseph Salgado Jr	1	0.32%	1	0	0
Write-In: Mary E Hanolon	1	0.32%	0	1	0
Write-In: Paula A Patrick	1	0.32%	0	1	0
Write-In: Ronald Reama	1	0.32%	1	0	0
Write-In: Giacomo Aprile	1	0.32%	0	1	0
Write-In: Phillips Armstrong	1	0.32%	1	0	0
Write-In: Ronald Jacobs	1	0.32%	1	0	0
Write-In Totals	15	4.87%	11	4	0
Not Assigned	0	0.00%	0	0	0
<b>Total Votes Cast</b>	<b>15</b>	<b>4.87%</b>	<b>11</b>	<b>4</b>	<b>0</b>
Overvotes	0	0.00%	0	0	0
Undervotes	293	95.13%	204	88	1
Contest Totals	308	100.00%	215	92	1
Precincts Reporting	1 of 1				

UNOFFICIAL

3 Ballots

Summary Results Report  
MUNICIPAL GENERAL ELECTION

OFFICIAL RESULTS

November 2, 2021

Lehigh County, Pennsylvania

**INSPECTOR OF ELECTION Whitehall 5th District**

Vote For 1

	TOTAL	VOTE %	Election Day	Mail Votes	Provisional Votes	UNOFFICIAL
REP Betty L Maier	159	67.66%	120	36	3	2 Ballots
Write-In: Renee Gombert	3	1.28%	2	1	0	
Write-In: Scattered	3	1.28%	0	2	1	Minority Inspector
Write-In Totals	6	2.55%	2	3	1	
Not Assigned	0	0.00%	0	0	0	
<b>Total Votes Cast</b>	<b>165</b>	<b>70.21%</b>	<b>122</b>	<b>39</b>	<b>4</b>	
Overvotes	0	0.00%	0	0	0	
Undervotes	70	29.79%	32	38	0	
Contest Totals	235	100.00%	154	77	4	
Precincts Reporting	1 of 1					

**INSPECTOR OF ELECTION Whitehall 6th District**

Vote For 1

	TOTAL	VOTE %	Election Day	Mail Votes	Provisional Votes	UNOFFICIAL
Write-In: Scattered	20	5.87%	13	6	1	1 Ballot
Write-In: Renne Gombert	2	0.59%	1	1	0	
Write-In: Scott W Brobst	2	0.59%	2	0	0	
Write-In Totals	24	7.04%	16	7	1	
Not Assigned	0	0.00%	0	0	0	
<b>Total Votes Cast</b>	<b>24</b>	<b>7.04%</b>	<b>16</b>	<b>7</b>	<b>1</b>	
Overvotes	0	0.00%	0	0	0	
Undervotes	317	92.96%	219	98	0	
Contest Totals	341	100.00%	235	105	1	
Precincts Reporting	1 of 1					

Summary Results Report  
MUNICIPAL GENERAL ELECTION

OFFICIAL RESULTS

November 2, 2021

Lehigh County, Pennsylvania

**INSPECTOR OF ELECTION Whitehall 7th District**

Vote For 1

	TOTAL	VOTE %	Election Day	Mail Votes	Provisional Votes	UNOFFICIAL
Write-In: Scattered	31	3.67%	22	9	0	3 Ballots
Write-In: Kristie Tertel	3	0.36%	0	3	0	
Write-In: Renee Gombert	3	0.36%	0	3	0	
Write-In Totals	37	4.38%	22	15	0	
Not Assigned	0	0.00%	0	0	0	
<b>Total Votes Cast</b>	<b>37</b>	<b>4.38%</b>	<b>22</b>	<b>15</b>	<b>0</b>	
Overvotes	0	0.00%	0	0	0	
Undervotes	808	95.62%	520	284	4	
Contest Totals	845	100.00%	542	299	4	
Precincts Reporting	1 of 1					

Summary Results Report  
MUNICIPAL GENERAL ELECTION

OFFICIAL RESULTS

November 2, 2021

Lehigh County, Pennsylvania

**INSPECTOR OF ELECTION Whitehall 8th District**

Vote For 1

	TOTAL	VOTE %	Election Day	Mail Votes	Provisional Votes	UNOFFICIAL
DEM Renee Gombert	436	65.66%	275	157	4	2 Ballots
Write-In: Scattered	7	1.05%	7	0	0	
Write-In: Karen S Wilt	1	0.15%	1	0	0	Minority Inspector
Write-In: Gary Schantz	1	0.15%	1	0	0	
Write-In: Jonathen Potts	1	0.15%	1	0	0	
Write-In: Christopher Bright	1	0.15%	1	0	0	
Write-In: Kenneth Landis	1	0.15%	0	1	0	
Write-In: Jacob Heffner	1	0.15%	1	0	0	
Write-In: Elizabeth N Fox	1	0.15%	1	0	0	
Write-In Totals	14	2.11%	13	1	0	
Not Assigned	0	0.00%	0	0	0	
<b>Total Votes Cast</b>	<b>450</b>	<b>67.77%</b>	<b>288</b>	<b>158</b>	<b>4</b>	
Overvotes	0	0.00%	0	0	0	
Undervotes	214	32.23%	194	19	1	
Contest Totals	664	100.00%	482	177	5	
Precincts Reporting		1 of 1				

Summary Results Report  
MUNICIPAL GENERAL ELECTION

OFFICIAL RESULTS

November 2, 2021

Lehigh County, Pennsylvania

**INSPECTOR OF ELECTION Whitehall 9th District**

Vote For 1

	TOTAL	VOTE %	Election Day	Mail Votes	Provisional Votes
Write-In: Scattered	23	4.90%	20	2	1
Write-In: Renee Gombert	2	0.43%	0	2	0
Write-In: Katharine Popejoy	2	0.43%	0	2	0
Write-In Totals	28	5.97%	21	6	1
Not Assigned	1	0.21%	1	0	0
<b>Total Votes Cast</b>	<b>28</b>	<b>5.97%</b>	<b>21</b>	<b>6</b>	<b>1</b>
Overvotes	0	0.00%	0	0	0
Undervotes	441	94.03%	313	123	5
Contest Totals	469	100.00%	334	129	6
Precincts Reporting	1 of 1				

UNOFFICIAL

2 Ballots

Summary Results Report  
MUNICIPAL GENERAL ELECTION

OFFICIAL RESULTS

November 2, 2021

Lehigh County, Pennsylvania

**INSPECTOR OF ELECTION Whitehall 10th District**

Vote For 1

	TOTAL	VOTE %	Election Day	Mail Votes	Provisional Votes
Write-In: Scattered	22	2.92%	20	2	0
Write-In: William Muth Jr	1	0.13%	1	0	0
Write-In: Michael Laroche	1	0.13%	1	0	0
Write-In: Dave Reph	1	0.13%	1	0	0
Write-In: Nasir Hasratalli	1	0.13%	1	0	0
Write-In: Tony Waso	1	0.13%	1	0	0
Write-In: Andy Roman	1	0.13%	1	0	0
Write-In: Ronda Hummel	1	0.13%	1	0	0
Write-In: Donna Kassab	1	0.13%	1	0	0
Write-In: Susan Bailey	1	0.13%	1	0	0
Write-In: Larkin Bastan Oliver	1	0.13%	0	1	0
Write-In: David Ritter	1	0.13%	0	1	0
Write-In: Colleen Gober	1	0.13%	0	1	0
Write-In: Nanciann Miller	1	0.13%	0	1	0
Write-In: Edward Hozza	1	0.13%	0	1	0
Write-In: Howard Waldman	1	0.13%	1	0	0
Write-In: Richard D Boucher	1	0.13%	1	0	0
Write-In: Jane Erwin	1	0.13%	1	0	0
Write-In: Luke Savage	1	0.13%	1	0	0
Write-In Totals	40	5.31%	33	7	0
Not Assigned	0	0.00%	0	0	0
<b>Total Votes Cast</b>	<b>40</b>	<b>5.31%</b>	<b>33</b>	<b>7</b>	<b>0</b>
Overvotes	0	0.00%	0	0	0
Undervotes	713	94.69%	522	187	4
Contest Totals	753	100.00%	555	194	4
Precincts Reporting	1 of 1				

UNOFFICIAL

1 Ballot

Summary Results Report  
MUNICIPAL GENERAL ELECTION

OFFICIAL RESULTS

November 2, 2021

Lehigh County, Pennsylvania

**INSPECTOR OF ELECTION Whitehall 11th District**

Vote For 1

	TOTAL	VOTE %	Election Day	Mail Votes	Provisional Votes
REP Robert Falkenstein	346	68.92%	275	67	4
Write-In: Scattered	3	0.60%	3	0	0
Write-In: Sam Kollie Sr	1	0.20%	1	0	0
Write-In: Susan Rutt	1	0.20%	0	1	0
Write-In Totals	5	1.00%	4	1	0
Not Assigned	0	0.00%	0	0	0
<b>Total Votes Cast</b>	<b>351</b>	<b>69.92%</b>	<b>279</b>	<b>68</b>	<b>4</b>
Overvotes	0	0.00%	0	0	0
Undervotes	151	30.08%	70	79	2
Contest Totals	502	100.00%	349	147	6
Precincts Reporting	1 of 1				

UNOFFICIAL

3 Ballots

**INSPECTOR OF ELECTION Whitehall 12th District**

Vote For 1

	TOTAL	VOTE %	Election Day	Mail Votes	Provisional Votes
Write-In: Scattered	29	7.30%	19	10	0
Write-In: Renee Gombert <b>Majority Insp</b>	2	0.50%	0	2	0
Write-In: David Rice <b>Minority Insp</b>	2	0.50%	2	0	0
Write-In Totals	33	8.31%	21	12	0
Not Assigned	0	0.00%	0	0	0
<b>Total Votes Cast</b>	<b>33</b>	<b>8.31%</b>	<b>21</b>	<b>12</b>	<b>0</b>
Overvotes	0	0.00%	0	0	0
Undervotes	364	91.69%	264	97	3
Contest Totals	397	100.00%	285	109	3
Precincts Reporting	1 of 1				

0 Ballots

Summary Results Report  
MUNICIPAL GENERAL ELECTION

OFFICIAL RESULTS

November 2, 2021

Lehigh County, Pennsylvania

**ORDINANCE NO. 15708** City of Allentown - Official Language

Vote For 1

	TOTAL	VOTE %	Election Day	Mail Votes	Provisional Votes
No	6,753	52.05%	4,691	2,008	54
Yes	3,684	28.40%	2,340	1,291	53
<b>Total Votes Cast</b>	<b>10,437</b>	<b>80.45%</b>	<b>7,031</b>	<b>3,299</b>	<b>107</b>
Overvotes	17	0.13%	12	5	0
Undervotes	2,519	19.42%	1,857	625	37
Contest Totals	12,973	100.00%	8,900	3,929	144
Precincts Reporting	58 of 58				

**ORDINANCE NO. 15726** City of Allentown - Residency Requirement

Vote For 1

	TOTAL	VOTE %	Election Day	Mail Votes	Provisional Votes
Yes	5,968	46.00%	4,007	1,903	58
No	5,297	40.83%	3,544	1,702	51
<b>Total Votes Cast</b>	<b>11,265</b>	<b>86.83%</b>	<b>7,551</b>	<b>3,605</b>	<b>109</b>
Overvotes	9	0.07%	5	4	0
Undervotes	1,699	13.10%	1,344	320	35
Contest Totals	12,973	100.00%	8,900	3,929	144
Precincts Reporting	58 of 58				

**ORDINANCE NO. 173** Lower Macungie Township - Open Space

Vote For 1

	TOTAL	VOTE %	Election Day	Mail Votes	Provisional Votes
Yes	2,371	46.10%	1,360	976	35
No	2,296	44.64%	1,725	552	19
<b>Total Votes Cast</b>	<b>4,667</b>	<b>90.74%</b>	<b>3,085</b>	<b>1,528</b>	<b>54</b>
Overvotes	8	0.16%	5	3	0
Undervotes	468	9.10%	355	106	7
Contest Totals	5,143	100.00%	3,445	1,637	61
Precincts Reporting	6 of 6				

Summary Results Report  
MUNICIPAL GENERAL ELECTION

OFFICIAL RESULTS

November 2, 2021

Lehigh County, Pennsylvania

**ORDINANCE NO. 2021-04** Upper Saucon Township - Open Space

Vote For 1

	TOTAL	VOTE %	Election Day	Mail Votes	Provisional Votes
Yes	4,815	54.42%	3,057	1,703	55
No	3,144	35.53%	2,217	910	17
<b>Total Votes Cast</b>	<b>7,959</b>	<b>89.95%</b>	<b>5,274</b>	<b>2,613</b>	<b>72</b>
Overvotes	5	0.06%	4	1	0
Undervotes	884	9.99%	610	259	15
Contest Totals	8,848	100.00%	5,888	2,873	87
Precincts Reporting	10 of 10				

**RETENTION QUESTION 1** Superior Court - Bender

Vote For 1

	TOTAL	VOTE %	Election Day	Mail Votes	Provisional Votes
Yes	34,167	46.23%	23,836	10,033	298
No	24,397	33.01%	15,577	8,577	243
<b>Total Votes Cast</b>	<b>58,564</b>	<b>79.24%</b>	<b>39,413</b>	<b>18,610</b>	<b>541</b>
Overvotes	39	0.05%	28	11	0
Undervotes	15,303	20.71%	11,742	3,391	170
Contest Totals	73,906	100.00%	51,183	22,012	711
Precincts Reporting	161 of 161				

**RETENTION QUESTION 2** Superior Court - Bowes

Vote For 1

	TOTAL	VOTE %	Election Day	Mail Votes	Provisional Votes
Yes	34,457	46.62%	23,739	10,405	313
No	23,697	32.06%	15,277	8,196	224
<b>Total Votes Cast</b>	<b>58,154</b>	<b>78.69%</b>	<b>39,016</b>	<b>18,601</b>	<b>537</b>
Overvotes	31	0.04%	20	11	0
Undervotes	15,721	21.27%	12,147	3,400	174
Contest Totals	73,906	100.00%	51,183	22,012	711
Precincts Reporting	161 of 161				

Summary Results Report  
MUNICIPAL GENERAL ELECTION

OFFICIAL RESULTS

November 2, 2021

Lehigh County, Pennsylvania

**RETENTION QUESTION 3** Commonwealth Court - Covey

Vote For 1

	TOTAL	VOTE %	Election Day	Mail Votes	Provisional Votes
Yes	33,951	45.94%	23,929	9,715	307
No	24,305	32.89%	15,193	8,882	230
<b>Total Votes Cast</b>	<b>58,256</b>	<b>78.82%</b>	<b>39,122</b>	<b>18,597</b>	<b>537</b>
Overvotes	27	0.04%	15	12	0
Undervotes	15,623	21.14%	12,046	3,403	174
Contest Totals	73,906	100.00%	51,183	22,012	711
Precincts Reporting	161 of 161				

**RETENTION QUESTION 4** Commonwealth Court - Cohn Jubelirer

Vote For 1

	TOTAL	VOTE %	Election Day	Mail Votes	Provisional Votes
Yes	34,158	46.22%	23,439	10,408	311
No	23,804	32.21%	15,415	8,162	227
<b>Total Votes Cast</b>	<b>57,962</b>	<b>78.43%</b>	<b>38,854</b>	<b>18,570</b>	<b>538</b>
Overvotes	28	0.04%	15	11	2
Undervotes	15,916	21.54%	12,314	3,431	171
Contest Totals	73,906	100.00%	51,183	22,012	711
Precincts Reporting	161 of 161				

**RETENTION QUESTION 5** Common Pleas Court -Reichley

Vote For 1

	TOTAL	VOTE %	Election Day	Mail Votes	Provisional Votes
Yes	39,871	53.95%	28,613	10,928	330
No	21,111	28.56%	12,764	8,123	224
<b>Total Votes Cast</b>	<b>60,982</b>	<b>82.51%</b>	<b>41,377</b>	<b>19,051</b>	<b>554</b>
Overvotes	28	0.04%	21	6	1
Undervotes	12,896	17.45%	9,785	2,955	156
Contest Totals	73,906	100.00%	51,183	22,012	711
Precincts Reporting	161 of 161				