Recovery Partnership Consumer/Family Satisfaction Team Report on:

Lehigh County HealthChoices

Full Report 4th Quarter/EOY October 1, 2021 to December 31, 2021

> Recovery Partnership 70 West North Street, Suite 101 Bethlehem, PA 18018 Telephone: 610-861-2741

THIS PAGE LEFT BLANK INTENTIONALLY

Provider Specific Questions

Access to Services

Q1. Is your service provider easy to contact?

Adult	Parent/Guardian	Child/Adolescent

Yes	35	22	1
	94.6%	100.0%	100.0%
No	2 5.4%	-	-
Total	37	22	1
	100.0%	100.0%	100.0%

Total All Surveys

Yes	58 96.7%
No	2 3.3%
Total	60 100.0%

Cummulative Yearly Totals

	Adult	Parent/Guardian	Child/Adolescent
Yes	215	144	13
	94.3%	90.6%	100.0%
No	13 5.7%	15 9.4%	-
Total	228	159	13
	100.0%	100.0%	100.0%

All Surveys

Yes	372 93.0%
No	28 7.0%
Total	400 100.0%

Adult:

Pa Mentor doesn't return my calls until the next day.


Question 2. Were services available at times that were good for you?

Adult Parent/Guardian Child/Adolescent



	Adult Pa	arent/Guardian	Child/Adolesc
	36 97.3%	22 100.0%	1 100.0%
Negative	1 2.7%	-	-

Total All Surveys





Cummulative Yearly Totals

	Adult	Parent/Guardian	Child/Adolescent		Adult P	arent/Guardia	n Child/Adolescent
Always	181 79.4%	117 73.6%	12 92.3%	Positive	214 93.9%	145 91.2%	12 92.3%
Almost Always	33 14.5%	28 17.6%	-	Negative	14 6.1%	14 8.8%	1 7.7%
Sometimes	10 4.4%	10 6.3%	1 7.7%				
Never	4 1.8%	4 2.5%	-				
Total	228 100.0%	159 100.0%	13 100.0%				

Always	310 77.5%
Almost Always	61 15.3%
Sometimes	21 5.3%
Never	8 2.0%
Total	400 100.0%

Positive	371 92.8%
Negative	29 7.3%

Adult:

Parent/Guardian:

When my son's support service person from Team Services is out sick or on vacation, he cannot attend school.

Question 3. Do you know how to file a complaint with your provider(s)?

	Adult	Parent/Guardian	Child/Adolescent
Yes	20 54.1%	19	-
No	54.1% 17	86.4%	- 1
INO	45.9%	13.6%	100.0%
Totals	37 100.0%	22 100.0%	1 100.0%

Total All Surveys

Yes	39 65.0%
No	21 35.0%
Totals	60 100.0%

Cummulative Yearly Totals

	Adult	Parent/Guardian	Child/Adolescent
Yes	134	106	8
	58.8%	66.7%	61.5%
No	94	53	5
	41.2%	33.3%	38.5%
Totals	228	159	13
	100.0%	100.0%	100.0%

Yes	248 62.0%
No	152 38.0%
Totals	400 100.0%

Adult:

#9746 - H&L Psychological Services OPMH - Did not inform me did not inform me. 9071
9749 H&L Psychological Services did not inform me how to do this.
#9766 - H & L Psychological Services OPMH- I'm not informed
9796 Bet El did not tell me how to.
#9820 - HAO- I'm Not informed
#1433 - not informed- Bet-El
Mr Herschman did not inform me.
#9821 - Bet El -Not informed

Parent/Guardian:

#6276 - H & L Psychological Services

Question 4. Did you receive services in a timely manner?

Adult Parent/Guardian Child/Adolescent



	Adult	Parent/Guardian	Child/Adolescent
Positive	36	20	1
	97.3%	90.9%	100.0%
Negative	1 2.7%	2 9.1%	-
Total	37	22	1
	100.0%	100.0%	100.0%

Total All Surveys

Always	56 93.3%
Almost Always	1 1.7%
Sometimes	3 5.0%
Never	-
Totals	60 100.0%

Positive	57 95.0%
Negative	3 5.0%
Total	60 100.0%

Cummulative Yearly Totals

	Adult	Parent/Guardian	n Child/Adolescent		Adult	Parent/Guardian	Child/Adolescent
Always	191 83.8%	124 78.0%	12 92.3%	Positive	213 93.4%	145 91.2%	13 100.0%
Almost Always	22 9.6%	21 13.2%	1 7.7%	Negative	15 6.6%	14 8.8%	-
Sometimes	10 4.4%	10 6.3%	-	Total	228 100.0%	159 100.0%	13 100.0%
Never	5 2.2%	4 2.5%	-				
Totals	228 100.0%	159 100.0%	13 100.0%				

Always	327 81.8%
Almost Always	44 11.0%
Sometimes	20 5.0%
Never	9 2.3%
Totals	400 100.0%

Positive	371 92.8%
Negative	29 7.3%
Total	400 100.0%

Adult:

Quality of Service Delivery

Question 5. As a result of your services have you been able to improve or maintain wellness?

	Adult	Parent/Guardian	Child/Adolescent
Yes	36	22	1
	97.3%	100.0%	100.0%
No	1 2.7%	-	-
Totals	37	22	1
	100.0%	100.0%	100.0%

Total All Surveys

Yes	59 98.3%
No	1 1.7%
Totals	60 100.0%

Cummulative Yearly Totals

	Adult	Parent/Guardian	Child/Adolescent
Yes	216	139	13
	94.7%	87.4%	100.0%
No	12 5.3%	20 12.6%	-
Totals	228	159	13
	100.0%	100.0%	100.0%

Yes	368 92.0%
No	32 8.0%
Totals	400 100.0%

Adult:

#9836 - Bet El - I have the same symptoms

Question 6. Has your provider helped you obtain the information you need so that you could take charge of your recovery?

	Adult	Parent/Guardian	Child/Adolescent
Yes	37	22	1
	100.0%	100.0%	100.0%
No	-	-	-
Totals	37	22	1
	100.0%	100.0%	100.0%

Total All Surveys



Cummulative Yearly Totals

	Adult	Parent/Guardian	Child/Adolescent
Yes	218	140	12
	95.6%	88.1%	92.3%
No	10	19	1
	4.4%	11.9%	7.7%
Totals	228	159	13
	100.0%	100.0%	100.0%

Yes	370 92.5%
No	30 7.5%
Totals	400 100.0%

Adult:

Question 7. Were you asked about your physical health?

	Adult	Parent/Guardian	Child/Adolescent
Yes	35	22	1
	94.6%	100.0%	100.0%
No	2 5.4%	-	-
Totals	37	22	1
	100.0%	100.0%	100.0%

Total All Surveys

Yes	58 96.7%
No	2 3.3%
Totals	60 100.0%

Cummulative Yearly Totals

	Adult	Parent/Guardian	Child/Adolescent
Yes	206	138	10
	90.4%	86.8%	76.9%
No	22	21	3
	9.6%	13.2%	23.1%
Totals	228	159	13
	100.0%	100.0%	100.0%

Yes	354 88.5%
No	46 11.5%
Totals	400 100.0%

Adult:

5989 Not at Preventive Measures

Question 8. Overall, are you satisfied with the services you receive?

	Adult	Parent/Guardian	Child/Adolescent
Yes	37	22	1
	100.0%	100.0%	100.0%
No	-	-	-
Totals	37	22	1
	100.0%	100.0%	100.0%

Total All Surveys



Cummulative Yearly Totals

	Adult	Parent/Guardian	Child/Adolescent
Yes	216	144	12
	94.7%	90.6%	92.3%
No	12	15	1
	5.3%	9.4%	7.7%
Totals	228	159	13
	100.0%	100.0%	100.0%

Yes	372 93.0%
No	28 7.0%
Totals	400 100.0%

Adult:

Quality of Life/Respect and Dignity

Question 9. How hopeful are you about your life since starting services?

	Adult	Parent/Guardian	Child/Adolescent		Adult	Parent/Guardian	Child/Adolescent
Very Hopeful		18	-	Positive		22	1
	70.3%	81.8%	-		100.0%	100.0%	100.0%
Somewhat Hopeful		4	1	Negative	-	-	-
	29.7%	18.2%	100.0%		-	-	-
Less Than Hopeful	-	-	-	Totals	37	22	1
	-	-	-		100.0%	100.0%	100.0%
Not At All Hopeful	-	-	-				
	-	-	-				
Total	37	22	1				
	100.0%	100.0%	100.0%				

Total All Surveys



Cummulative Yearly Totals

	Adult	Parent/Guardian	h Child/Adolescent		Adult	Parent/Guardian	Child/Adolescent
Very Hopeful	150 65.8%	111 69.8%	6 46.2%	Positive	221 96.9%	150 94.3%	13 100.0%
Somewhat Hopeful	71 31.1%	39 24.5%	7 53.8%	Negative	7 3.1%	9 5.7%	-
Less Than Hopeful	6 2.6%	2 1.3%	-	Totals	228 100.0%	159 100.0%	13 100.0%
Not At All Hopeful	1 0.4%	7 4.4%	-				
Total	228 100.0%	159 100.0%	13 100.0%				

Very Hopeful	267 66.8%
Somewhat Hopeful	117 29.3%
Less Than Hopeful	8 2.0%
Not At All Hopeful	8 2.0%
Total	400 100.0%

Posi	tive	384 96.0%
Nega	tive	16 4.0%
То	tals	400 100.0%

Adult:

Question 10. Did your service provider respect your culture, beliefs, customs, and the way that you do things?

	Adult	Parent/Guardian	Child/Adolescent
Yes	36	22	1
	97.3%	100.0%	100.0%
No	1 2.7%	-	-
Totals	37	22	1
	100.0%	100.0%	100.0%

Total All Surveys

Yes	59 98.3%
No	1 1.7%
Totals	60 100.0%

Cumulative Yearly Totals

	Adult	Parent/Guardian	Child/Adolescent
Yes	226	153	13
	99.1%	96.2%	100.0%
No	2 0.9%	6 3.8%	-
Totals	228	159	13
	100.0%	100.0%	100.0%

All Surveys

Yes	392 98.0%
No	8 2.0%
Totals	400 100.0%

Adult:

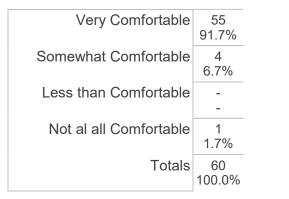
There was slight negativity on my both our parts when I met my ICM from Pa Mentor.

Question 11. Did you feel comfortable asking questions about your treatment and/or medications?

	Adult	Parent/Guardian	Child/Adolescent
Very Comfortable	33 89.2%	21 95.5%	1 100.0%
Somewhat Comfortable	4 10.8%	-	-
Less than Comfortable	-	-	-
Not al all Comfortable	-	1 4.5%	-
Totals	37 100.0%	22 100.0%	1 100.0%

	Adult	Parent/Guardian	Child/Adolescent
Positive	37	21	1
	100.0%	95.5%	100.0%
Negative	-	1 4.5%	-
Totals	37	22	1
	100.0%	100.0%	100.0%

Total All Surveys



Positive	59 98.3%
Negative	1 1.7%
Totals	60 100.0%

Cumulative Yearly Totals

	Adult	Parent/Guardian	Child/Adolescent		Adult	Parent/Guardian	Child/Adolescent
Very Comfortable	206 90.4%	144 90.6%	11 84.6%	Positive	224 98.2%	154 96.9%	12 92.3%
Somewhat Comfortable	18 7.9%	10 6.3%	1 7.7%	Negative	4 1.8%	5 3.1%	1 7.7%
Less than Comfortable	1 0.4%	3 1.9%	-	Totals	228 100.0%	159 100.0%	13 100.0%
Not al all Comfortable	3 1.3%	2 1.3%	1 7.7%				
Totals	228 100.0%	159 100.0%	13 100.0%				

Very Comfortable	361 90.3%
Somewhat Comfortable	29 7.3%
Less than Comfortable	4 1.0%
Not al all Comfortable	6 1.5%
Totals	400 100.0%

Positive	390 97.5%
Negative	10 2.5%
Totals	400 100.0%

Adult:

?C

Question 12. Were you encouraged by your service provider to use peer-run or family-run programs?

	Adult	Parent/Guardian	Child/Adolescent
Yes	23	11	1
	62.2%	50.0%	100.0%
No	14 37.8%	11 50.0%	-
Totals	37	22	1
	100.0%	100.0%	100.0%

Total All Surveys

Yes	35 58.3%
No	25 41.7%
Totals	60 100.0%

Cumulative Yearly Totals

	Adult	Parent/Guardian	Child/Adolescent
Yes	126	80	9
	55.3%	50.3%	69.2%
No	102	79	4
	44.7%	49.7%	30.8%
Totals	228	159	13
	100.0%	100.0%	100.0%

All Surveys

Yes	215 53.8%
No	185 46.3%
Totals	400 100.0%

Adult:

#9746 - H & L Psychological Services OPMH - I'm not informed
H & L told me about it but it wasn't needed.
9816 No suggestions were made by Preventive measures.
#9820 - HAO- I'm not informed
#1433 - Not informed - Bet-EI
9815 not by Preventive Measures
6124 Not by Preventive Measures
5989 Not at Preventive Measures
#9821 - Bet EI - I'm not informed
#9842 - Preventive Measures - I'm not informed
#9827 - HAO - I'm not informed

Parent/Guardian:

9806 may be too young

9814- too young

9837 I was not informed by Holcomb.

9823 I was not informed by Bet El.

9839 I was not informed about this by Bet El.

9822 I was not informed by Bet El how to file a complaint.

#8097 HAO - I'm not informed

#9834 - Omni - I wasn't informed

#9845 - Team Counseling - I'm not informed

Question 13. Have you been given information, or know how to access information about your rights?

	Adult	Parent/Guardian	Child/Adolescent
Yes	30	22	1
	81.1%	100.0%	100.0%
No	7 18.9%	-	-
Total	37	22	1
	100.0%	100.0%	100.0%

Total All Surveys

Yes	53 88.3%
No	7 11.7%
Total	60 100.0%

Cumulative Yearly Totals

	Adult	Parent/Guardian	Child/Adolescent
Yes	182	131	11
	79.8%	82.4%	84.6%
No	46	28	2
	20.2%	17.6%	15.4%
Total	228	159	13
	100.0%	100.0%	100.0%

All Surveys

Yes	324 81.0%
No	76 19.0%
Total	400 100.0%

Adult:


#9746 - H & L Psychological Services OPMH - I'm not informed
Bet El did not inform me. I also have memory problems. 9071
H&L Psychological Services did not inform me.
#9820 - HAO- I'm not informed
5989 Not by Preventive Measures

Question 14. Did you participate in the development of your crisis plan or recovery plan?

	Adult	Parent/Guardian	Child/Adolescent
Always	32 86.5%	20 90.9%	1 100.0%
Almost Always	2 5.4%	2 9.1%	-
Sometimes	3 8.1%	-	-
Never	-	-	-
Total	37 100.0%	22 100.0%	1 100.0%

	Adult	Parent/Guardian	Child/Adolescent
Positive	34	22	1
	91.9%	100.0%	100.0%
Negative	3 8.1%	-	-
Total	37	22	1
	100.0%	100.0%	100.0%

Total All Surveys



Cumulative Yearly Totals

	Adult	Parent/Guardian	Child/Adolescent		Adult	Parent/Guardian	Child/Adolescent
Always	186 81.6%	139 87.4%	11 84.6%	Positive	202 88.6%	148 93.1%	12 92.3%
Almost Always	16 7.0%	9 5.7%	1 7.7%	Negative	26 11.4%	11 6.9%	1 7.7%
Sometimes	10 4.4%	1 0.6%	-	Total	228 100.0%	159 100.0%	13 100.0%
Never	16 7.0%	10 6.3%	1 7.7%				
Total	228 100.0%	159 100.0%	13 100.0%				

Always	336 84.0%
Almost Always	26 6.5%
Sometimes	11 2.8%
Never	27 6.8%
Total	400 100.0%

Positive 362	
	%
Negative 38 9.5%	6
Total 400 100.0	

Adult:

Question 15. Did you receive a copy of your Crisis or Recovery Plan?

	Adult	Parent/Guardian	Child/Adolescent
Yes	26	21	1
	74.3%	95.5%	100.0%
No	9 25.7%	1 4.5%	-
Total	35	22	1
	100.0%	100.0%	100.0%

	Adult
Not Applicable	2 100.0%

Total All Surveys

Yes	48 82.8%
No	10 17.2%
Total	58 100.0%
Not Applicable	2 100.0%

Cumulative Yearly Totals

	Adult	Parent/Guardian	Child/Adolescent
Yes	149	125	12
	71.6%	84.5%	92.3%
No	59	23	1
	28.4%	15.5%	7.7%
Total	208	148	13
	100.0%	100.0%	100.0%

	Adult	Parent/Guardian
Not Applicable	20	11

Not Applicable	20	11
	100.0%	100.0%

All Surveys

Yes	194 76.7%
No	59 23.3%
Total	253 100.0%
Not Applicable	24 100.0%

Adult:

#9746 - H & L Psychological Services OPMH I don't remember. 9071
#9804 - HAO - I didn't receive copy
5989 Not from Preventive Measures
#9827 - HAO - I don't remember

Question 16. Were you given the option to include the people most important to you in your treatment planning process?

	Adult	Parent/Guardian	Child/Adolescent
Yes	32	22	1
	91.4%	100.0%	100.0%
No	3 8.6%	-	-
Total	35	22	1
	100.0%	100.0%	100.0%

	Adult
Not Applicable	2 100.0%

Total All Surveys

Yes	55 94.8%
No	3 5.2%
Total	58 100.0%
Not Applicable	2

100.0%

Cumulative Yearly Totals

	Adult	Parent/Guardian	Child/Adolescent
Yes	195	149	13
	89.4%	95.5%	100.0%
No	23 10.6%	7 4.5%	-
Total	218	156	13
	100.0%	100.0%	100.0%

Adult Parent/Guardian

Not Applicable	10	3
	100.0%	100.0%

All Surveys

Yes	357 92.2%
No	30 7.8%
Total	387 100.0%
Not Applicable	13 100.0%

Adult:

#9795 - Step by Step - I'm not informed5989 Not with Preventive MeasuresNo suggestions made by Pa Mentor.

Magellan Specific Questions

Question 18. Do you know how to file a complaint or grievance with Magellan?

	Adult	Parent/Guardian	Child/Adolescent
Yes	24 64.9%	16 72.7%	-
No	13	6	1
	35.1%	27.3%	100.0%
Total	37	22	1
	100.0%	100.0%	100.0%

Total All Surveys

Yes	40 66.7%
No	20 33.3%
Total	60 100.0%

Cumulative Yearly Totals

	Adult	Parent/Guardian	Child/Adolescent
Yes	125	95	5
	54.8%	59.7%	38.5%
No	103	64	8
	45.2%	40.3%	61.5%
Total	228	159	13
	100.0%	100.0%	100.0%

All Surveys

Yes	225 56.3%
No	175 43.8%
Total	400 100.0%

Adult:

9071 I was not informed. #9795 - I'm not informed #9820 - HAO - I'm not informed, I don't remember #1433 - I don't know #9821 - Not informed

Question 19. Have you used the Magellan complaint or grievance process?

	Adult	Parent/Guardian	Child/Adolescent
Yes	4 10.8%	4 18.2%	-
No	33	18	1
	89.2%	81.8%	100.0%
Total	37	22	1
	100.0%	100.0%	100.0%

Total All Surveys

Yes	8 13.3%
No	52 86.7%
Total	60 100.0%

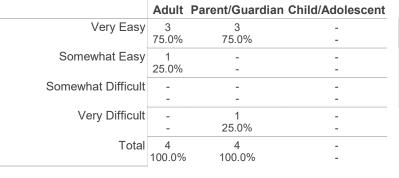
Cumulative Yearly Totals

	Adult	Parent/Guardian	Child/Adolescent
Yes	13 5.7%	8 5.0%	-
No	215	151	13
	94.3%	95.0%	100.0%
Total	228	159	13
	100.0%	100.0%	100.0%

Yes	21 5.3%
No	379 94.8%
Total	400 100.0%

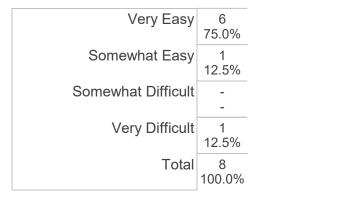
Page Left Intentionally Blank

Question 20. How easy was the process to navigate?



	Adult	Parent/Guardian	Child/Adolescent
Positive	4	3	-
	100.0%	75.0%	-
Negative	-	1	-
-	-	25.0%	-
Total	4	4	-
	100.0%	100.0%	-

Total All Surveys



Positive	7 87.5%
Negative	1 12.5%
Total	8 100.0%

Cumulative Yearly Totals

	Adult	Parent/Guardian	Child/Adolescent		Adult	Parent/Guardian	Child/Adolescent
Very Easy	7	7	-	Positive	10	8	-
	63.6%	77.8%	-		90.9%	88.9%	-
Somewhat Easy		1	-	Negative	1	1	-
	27.3%	11.1%	-		9.1%	11.1%	-
Somewhat Difficult	1	-	-	Total	11	9	-
	9.1%	-	-		100.0%	100.0%	-
Very Difficult	-	1	-				
	-	11.1%	-				
Total	11	9	-				
	100.0%	100.0%	-				

Total All Surveys

Very Easy	14 70.0%
Somewhat Easy	4 20.0%
Somewhat Difficult	1 5.0%
Very Difficult	1 5.0%
Total	20 100.0%

Positive	18 90.0%
Negative	2 10.0%
Total	20 100.0%

Adult:

Question 21. Are you satisfied with the amount of provider/service choices offered to you?

	Adult Parent/Guardian Child/Adoles		
Yes	33	21	1
	89.2%	95.5%	100.0%
No	4 10.8%	1 4.5%	-
Total	37	22	1
	100.0%	100.0%	100.0%

Total All Surveys

Yes	55 91.7%
No	5 8.3%
Total	60 100.0%

Cumulative Yearly Totals

	Adult	Parent/Guardian	Child/Adolescent
Yes	204	146	11
	89.5%	91.8%	84.6%
No	24	13	2
	10.5%	8.2%	15.4%
Total	228	159	13
	100.0%	100.0%	100.0%

Yes	361 90.3%
No	39 9.8%
Total	400 100.0%

Adult:

#1433 - not enough choices

6124 Hoping to get another place but is happy with Pyramid

I don't know of other providers.

Both psychiatrists and therapists are very limited and difficult to find.

Parent/Guardian:

We have not been able to find him any suitable counselors.

Question 22. Was the location of services convenient?

	Adult	Parent/Guardian	Child/Adolescent
Yes	35	22	1
	94.6%	100.0%	100.0%
No	2 5.4%	-	-
Total	37	22	1
	100.0%	100.0%	100.0%

Total All Surveys

Yes	58 96.7%
No	2 3.3%
Total	60 100.0%

Cumulative Yearly Totals

	Adult	Parent/Guardian	Child/Adolescent
Yes	220	152	10
	96.5%	95.6%	76.9%
No	8	7	3
	3.5%	4.4%	23.1%
Total	228	159	13
	100.0%	100.0%	100.0%

Yes	382 95.5%
No	18 4.5%
Total	400 100.0%

Adult:

Rebecca from New Dawn moved several times. I live in Emmaus, she's in Bethlehem now, so we do virtual and its so much easier that way.

#1433 - Too far

Question 23. If you contacted Magellan, were your treatment choices explained in a way you could understand?

	Adult	Parent/Guardian	Child/Adolescent
Yes		7	-
	100.0%	100.0%	-
No	-	-	-
	-	-	-
Total		7	-
	100.0%	100.0%	-

	Adult	Parent/Guardian	Child/Adolescent
Not Applicable	31	15	1
	100.0%	100.0%	100.0%

Total All Surveys

Yes	13 100.0%
No	-
Total	13 100.0%
Not Applicable	47

Not Applicable 47 100.0%

Cumulative Yearly Totals

	Adult	Parent/Guardian	Child/Adolescent
Yes	25	21	3
	89.3%	100.0%	100.0%
No	3 10.7%	- -	-
Total	28	21	3
	100.0%	100.0%	100.0%

Adult Parent/Guardian Child/Adolescent

Not Applicable	200	138	10
	100.0%	100.0%	100.0%

Yes	49 94.2%
No	3 5.8%
Total	52 100.0%
Not Applicable	348 100.0%

Adult:

Question 24. Did Magellan respect your culture, beliefs, customs, and the way you do things?

	Adult	Parent/Guardian	Child/Adolescent
Yes		8	-
	100.0%	100.0%	-
No	-	-	-
	-	-	-
Total		8	-
	100.0%	100.0%	-

Adult Parent/Guardian Child/Adolescent

	Not Applicable	32 100.0%	14 100.0%	1 100.0%
--	----------------	--------------	--------------	-------------

Total All Surveys

Yes	13 100.0%
No	- -
Total	13 100.0%
Not Applicable	47

100.0%

Cumulative Yearly Totals

	Adult	Parent/Guardian	Child/Adolescent
Yes	26	23	3
	100.0%	100.0%	100.0%
No	-	-	-
Total	26	23	3
	100.0%	100.0%	100.0%

	Adult	Parent/Guardian	Child/Adolescent
Not Applicable	202	136	10
	100.0%	100.0%	100.0%

Yes	52 100.0%
Total	52 100.0%
Not Applicable	348 100.0%

Adult:

Question 25. Have you been given, or do you know how to access information about your rights and responsibilities through Magellan?

	Adult	Parent/Guardian	Child/Adolescent
Yes	25	21	1
	67.6%	95.5%	100.0%
No	12 32.4%	1 4.5%	-
Total	37	22	1
	100.0%	100.0%	100.0%

Total All Surveys

Yes	47 78.3%
No	13 21.7%
Total	60 100.0%

Cumulative Yearly Totals

	Adult	Parent/Guardian	Child/Adolescent
Yes	153	120	10
	67.1%	75.5%	76.9%
No	75	39	3
	32.9%	24.5%	23.1%
Total	228	159	13
	100.0%	100.0%	100.0%

Ye	es 283 70.8%
N	o 117 29.3%
Tota	al 400 100.0%

Adult:

#9746 - I'm not informed I am not informed. 9071 I don't remember getting anything about Magellan from H&L Psychological Services OPMH. #9820 - I'm not informed #1433 - I'm not informed #9821 - not informed

Question 26. Was the person you spoke to at Magellan respectful?

	Adult	Parent/Guardian	Child/Adolescent
Yes		7	-
	83.3%	100.0%	-
No		-	-
	16.7%	-	-
Total		7	-
	100.0%	100.0%	-

Adult Parent/Guardian Child/Adolescent

Not Applicable	31	15	1
	100.0%	100.0%	100.0%

Total All Surveys

Yes	12 92.3%
No	1 7.7%
Total	13 100.0%
Not Applicable	47

100.0%

Cumulative Yearly Totals

	Adult	Parent/Guardian	Child/Adolescent
Yes	26	19	3
	89.7%	95.0%	100.0%
No	3 10.3%	1 5.0%	-
Total	29	20	3
	100.0%	100.0%	100.0%

Adult Parent/Guardian Child/Adolescent

Not Applicable	199	139	10
	100.0%	100.0%	100.0%

Yes	48 92.3%
No	4 7.7%
Total	52 100.0%
Not Applicable	348 100.0%

Adult:

Statewide Questions:

Adults

Statewide Question 1. In the last 12 months were you able to get the help you needed?

Cumulative Yearly Totals

Always	31 86.1%
Sometimes	5 13.9%
Total	36 100.0%
Not Applicable	1 100.0%
Always	179 79.6%
Always Sometimes	
	79.6% 42
Sometimes	79.6% 42 18.7% 4

Comments:

Adult:

I don't currently have a therapist or psychiatrist.

Parent/Guardian:

Question 1. In the last 12 months did you have difficulties getting the help you needed?

	Parent/Guardian	Child/Adolescent
Always	1 4.5%	-
Sometimes	7 31.8%	-
Never	14 63.6%	1 100.0%
Total	22 100.0%	1 100.0%

Cumulative Yearly Totals

	Parent/Guardian	Child/Adolescent
Always	7 4.4%	-
Sometimes	37 23.3%	4 30.8%
Never	115 72.3%	9 69.2%
Total	159 100.0%	13 100.0%

Parent/Guardian:

#9845 - Paraprofessional was not approved for full school day

Child/Adolescent:

Statewide Question 2. Are you given a chance to make treatment decisions?

	Adult
Always	32 86.5%
Sometimes	4 10.8%
Never	1 2.7%
Total	37 100.0%

Parent/Guardian	Child/Adolescent

	i alonia odalalar	
Always	21 95.5%	1 100.0%
Sometimes	1 4.5%	-
Total	22 100.0%	1 100.0%

Cumulative Yearly Totals

	Adult
Always	196 86.0%
Sometimes	30 13.2%
Never	2 0.9%
Total	228 100.0%

Parent/Guardian	Child/Adolescent

Always	146 91.8%	11 84.6%
Sometimes	11 6.9%	2 15.4%
Never	2 1.3%	-
Total	159 100.0%	13 100.0%

Adult:

Parent/Guardian:

Child/Adolescent:

Statewide Question 3. What effect has the treatment you received had on the quality of your life?

	Adult
Much Better	24 64.9%
A Little Better	10 27.0%
About The Same	3 8.1%
Total	37 100.0%

Parent/Guardian Child/Adolescent

Much Better	16 72.7%	-
A Little Better	6 27.3%	1 100.0%
Total	22 100.0%	1 100.0%

Cumulative Yearly Totals

	Adult
Much Better	128 56.1%
A Little Better	69 30.3%
About The Same	23 10.1%
A Little Worse	6 2.6%
Much Worse	2 0.9%
Total	228 100.0%

Parent/Guardian Child/Adolescent

Much Better	75 47.2%	8 61.5%
A Little Better	56 35.2%	4 30.8%
About The Same	17 10.7%	1 7.7%
A Little Worse	5 3.1%	-
Much Worse	6 3.8%	-
Total	159 100.0%	13 100.0%

Adult:

Parent/Guardian Child/Adolescent

Child/Adolescent:

Q27. If you would like the Magellan Member and Family Advocate to contact you please enter your name, contact number, and a brief description of your concern.

C/FST staff gave the member the Magellan member handbook and John Lees contact information.